



## [DPP-50] [Work Shift] The required field asterisk is missing from the "Shift Name" field

Created: 29/Jul/23 6:10 PM - Updated: 16/Aug/23 2:14 PM - Resolved: 16/Aug/23 1:54 PM

**Status:** Done  
**Project:** Daniela Patrut Project  
**Parent:** [DPP-18](#) As an Admin, I want to be able to access all the elements in the "Job" section (Epic)  
**Component/s:** None  
**Affects Version/s:** Admin Module of the OrangeHRM 3.0.  
**Fix Version/s:** Admin Module of the OrangeHRM 3.0.

<b>Type:</b>	Bug	<b>Priority:</b>	Low
<b>Reporter:</b>	Testare Manuala	<b>Assignee:</b>	Unassigned
<b>Resolution:</b>	Done	<b>Votes:</b>	0
<b>Labels:</b>	None		
<b>Original Estimate:</b>	Not Specified		
<b>Remaining Estimate:</b>	Not Specified		
<b>Time Spent:</b>	Not Specified		

*Agile*

**Epic Link:** "Job" will have multiple subsections

### Description

"Shift Name" is a required file, but the required field asterisk is missing.

Steps to reproduce:

1. Log in to: <https://opensource-demo.orangehrmlive.com/web/index.php/auth/login> using valid credentials (Username: Admin, Password: admin123).
2. Select "Admin" Module, "Job" section and the "Work Shifts" subsection.
3. Click on "+Add" button.
4. Fill in all fields, except the "Shift Name" field.
5. Click on "Save" button.

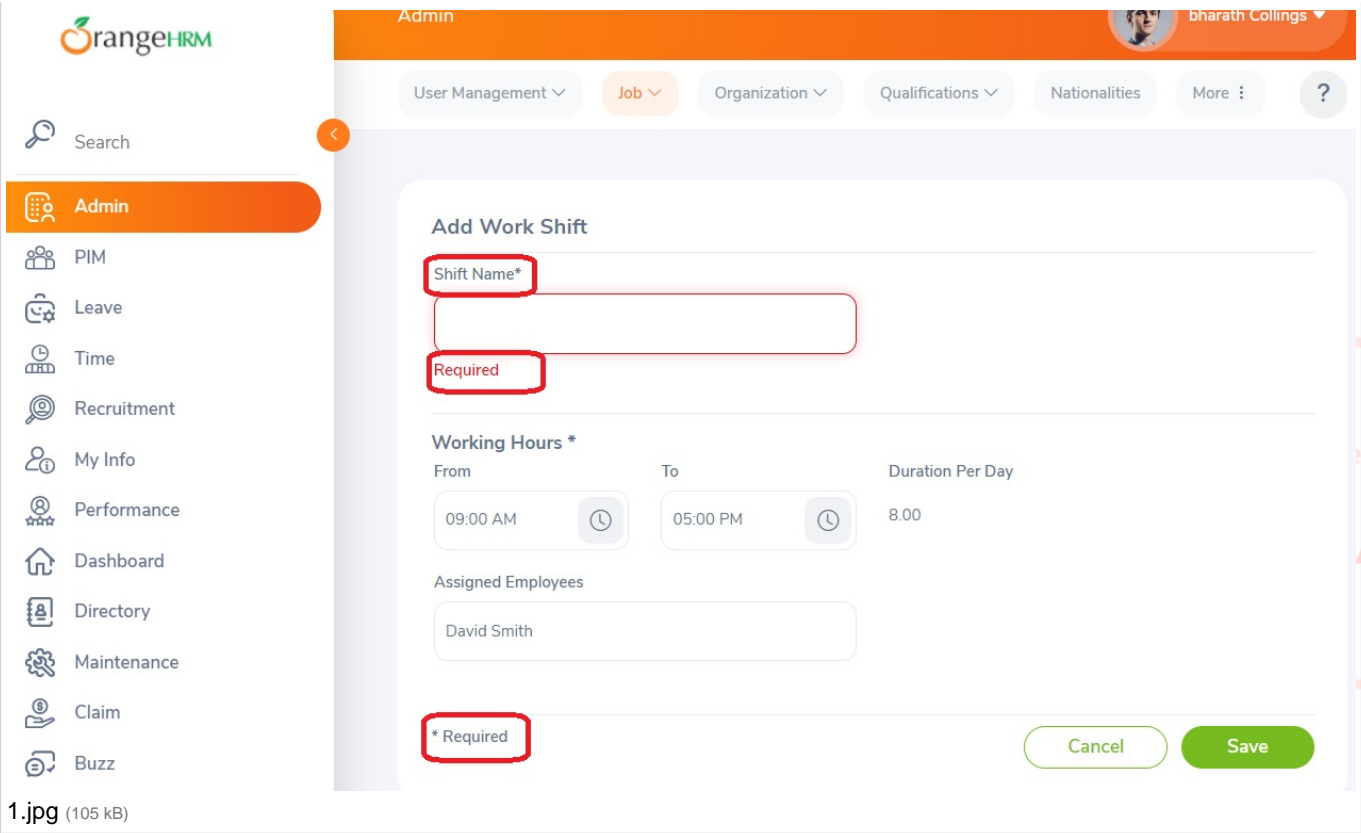
Actual result:

A warning message indicates that "Shift Name" is a required field, but the required field asterisk is missing.

Expected result:

A warning message indicates that "Shift Name" is a required field and the required field asterisk is displayed.

### Attachments



Links			
Relates			
relates to	<a href="#">DPP-44</a>	Verify if the field "Shift Name" on "Work Shifts" subsection is a mandatory field	In Progress
relates to	<a href="#">DPP-23</a>	As an HR Admin user, I want to be able to define "Work Shifts"	In Progress
relates to	<a href="#">DPP-44</a>	Verify if the field "Shift Name" on "Work Shifts" subsection is a mandatory field	In Progress
Web Link			
Affects test execution of	DPP-44	<a href="https://gufum-kistusatru.atlassian.net/plugins/servlet/ac/com.thed.zephyr.je/general-search-test-executions?project.id=10001&amp;issue.id=10043&amp;execution.id=61e5d222-5648-4d89-a34b-e72e0724ee78">https://gufum-kistusatru.atlassian.net/plugins/servlet/ac/com.thed.zephyr.je/general-search-test-executions?project.id=10001&amp;issue.id=10043&amp;execution.id=61e5d222-5648-4d89-a34b-e72e0724ee78</a>	



**[DPP-49] [Work Shifts] The "Duration per day" is calculated incorrectly**

Created: 29/Jul/23 6:06 PM - Updated: 16/Aug/23 2:14 PM - Resolved: 16/Aug/23 1:54 PM

**Status:** Done  
**Project:** Daniela Patrut Project  
**Parent:** [DPP-18](#) As an Admin, I want to be able to access all the elements in the "Job" section (Epic)  
**Component/s:** None  
**Affects Version/s:** Admin Module of the OrangeHRM 3.0.  
**Fix Version/s:** Admin Module of the OrangeHRM 3.0.

**Type:** Bug **Priority:** High  
**Reporter:** Testare Manuala **Assignee:** Unassigned  
**Resolution:** Done **Votes:** 0  
**Labels:** None  
**Original Estimate:** Not Specified  
**Remaining Estimate:** Not Specified  
**Time Spent:** Not Specified

*Agile***Epic Link:** "Job" will have multiple subsections**Description**

In "Duration per day" the working hours are not calculated correctly.

Steps to reproduce:

1. Log in to: <https://opensource-demo.orangehrmlive.com/web/index.php/auth/login> using valid credentials (Username: Admin, Password: admin123).
2. Select "Admin" Module, "Job" section and the "Work Shifts" subsection.
3. Click on "+Add" button.
4. Fill in the mandatory field "Shift Name": First shift.
5. Go to "Working Hours" and select the hours from the time picker: 08:30 AM - 05:00 PM.
6. Click on "Save" button.

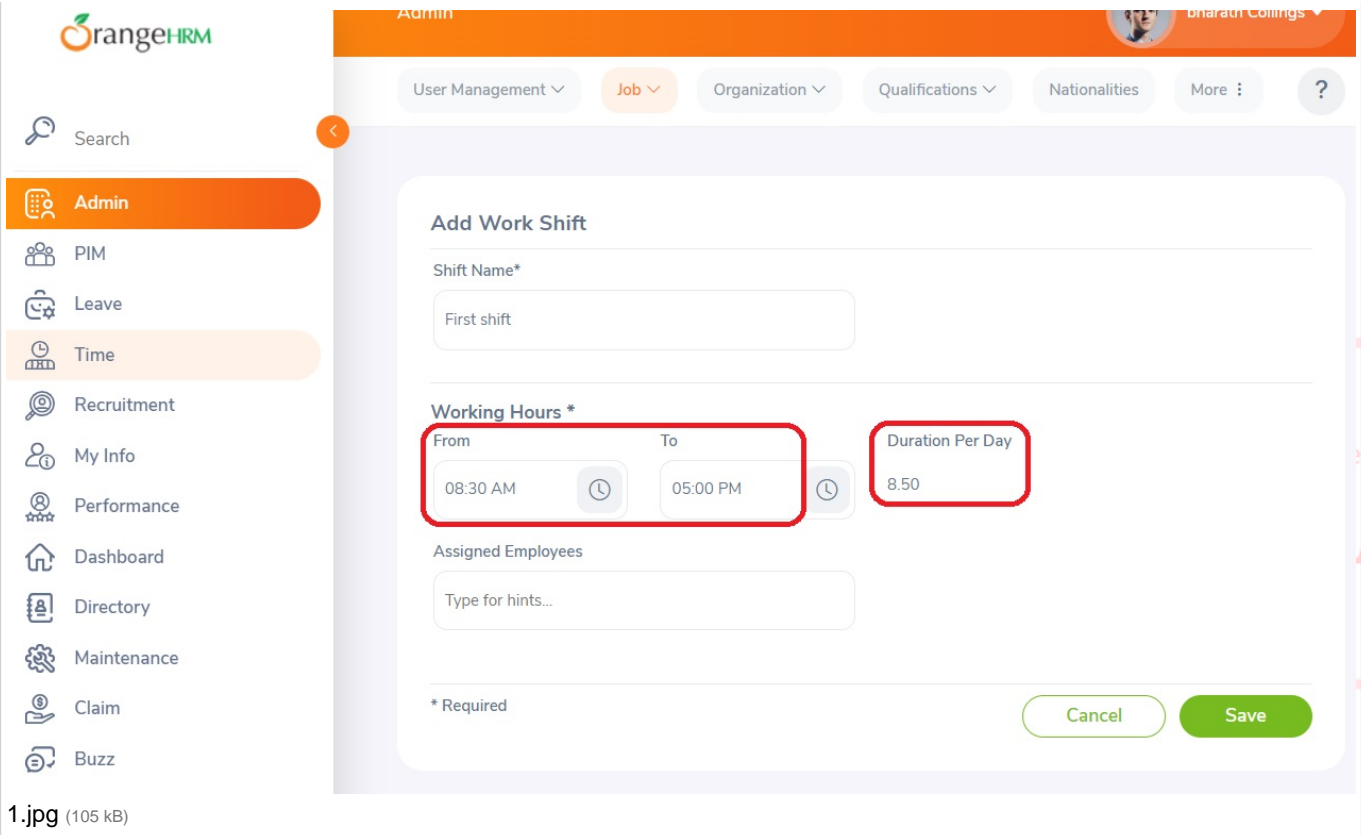
Actual result:

The work shift is displayed in the "Records Found" list with "Hours Per Day": 8:50.

Expected result:

The work shift is displayed in the "Records Found" list with "Hours Per Day": 8:30.

**Attachments**



<b>Links</b>			
<b>Relates</b>			
relates to	<a href="#">DPP-43</a>	Verify that the "Duration per day" is calculated correctly in the "Work Shifts" subsection	In Progress
relates to	<a href="#">DPP-43</a>	Verify that the "Duration per day" is calculated correctly in the "Work Shifts" subsection	In Progress
relates to	<a href="#">DPP-23</a>	As an HR Admin user, I want to be able to define "Work Shifts"	In Progress
<b>Web Link</b>			
Affects test execution of	DPP-43	<a href="https://gufum-kistusatru.atlassian.net/plugins/servlet/ac/com.thed.zephyr.je/general-search-test-executions?project.id=10001&amp;issue.id=10042&amp;execution.id=32b3bad2-f102-4547-bf66-4cb8dccd078e">https://gufum-kistusatru.atlassian.net/plugins/servlet/ac/com.thed.zephyr.je/general-search-test-executions?project.id=10001&amp;issue.id=10042&amp;execution.id=32b3bad2-f102-4547-bf66-4cb8dccd078e</a>	





## [DPP-48] [Job Categories] Job Category Name can be added with numbers or special characters instead of letters

Created: 29/Jul/23 6:02 PM - Updated: 16/Aug/23 2:14 PM - Resolved: 16/Aug/23 1:54 PM

<b>Status:</b>	Done		
<b>Project:</b>	Daniela Patrut Project		
<b>Parent:</b>	<a href="#">DPP-18</a> As an Admin, I want to be able to access all the elements in the "Job" section (Epic)		
<b>Component/s:</b>	None		
<b>Affects Version/s:</b>	Admin Module of the OrangeHRM 3.0.		
<b>Fix Version/s:</b>	Admin Module of the OrangeHRM 3.0.		

<b>Type:</b>	Bug	<b>Priority:</b>	Medium
<b>Reporter:</b>	Testare Manuala	<b>Assignee:</b>	Unassigned
<b>Resolution:</b>	Done	<b>Votes:</b>	0
<b>Labels:</b>	None		
<b>Original Estimate:</b>	Not Specified		
<b>Remaining Estimate:</b>	Not Specified		
<b>Time Spent:</b>	Not Specified		

*Agile*

**Epic Link:** "Job" will have multiple subsections

### Description

"Job Category Name" can be added with numbers or special characters and the system allow its.

Steps to reproduce:

1. Log in to: <https://opensource-demo.orangehrmlive.com/web/index.php/auth/login> using valid credentials (Username: Admin, Password: admin123).
2. Select "Admin" Module, "Job" section and the "Job Categories" subsection.
3. Click on "+Add" button.
4. Fill in the "Name" field. Type numbers or special characters: 123\*@.
5. Click on "Save" button.

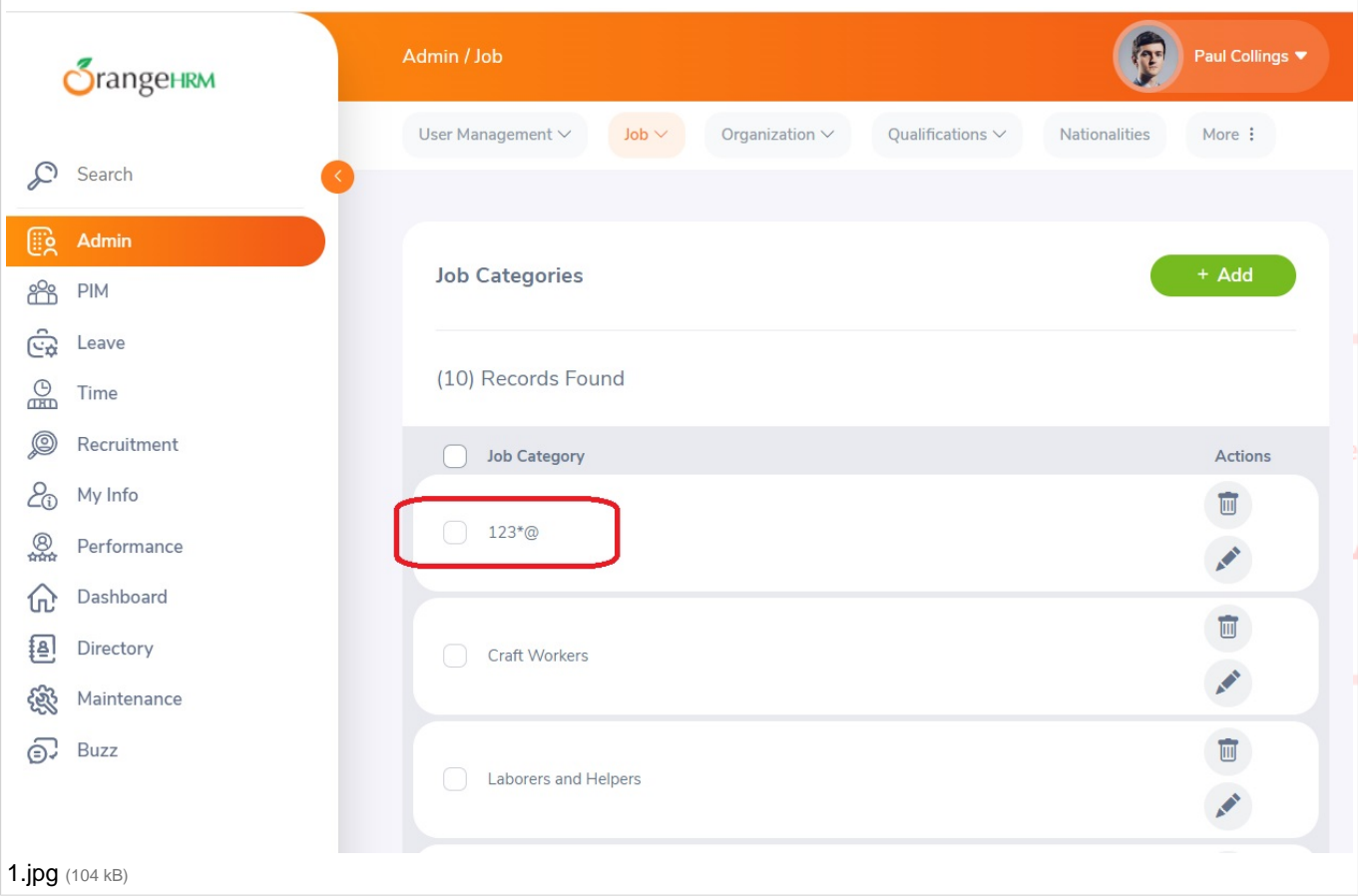
Actual result:

The name is successfully added and displayed in the "Job Categories" list.

Expected result:

The name cannot be added with only numbers or special characters instead of letters.

### Attachments



<b>Links</b>		
<b>Relates</b>		
relates to	<a href="#">DPP-40</a>	Verify that the "Job Category" field name accepts any type of characters In Progress
relates to	<a href="#">DPP-22</a>	As an HR Admin user, I want to be able to create "Job Categories" In Progress
relates to	<a href="#">DPP-40</a>	Verify that the "Job Category" field name accepts any type of characters In Progress
<b>Web Link</b>		
Affects test execution of	DPP-40	<a href="https://gufum-kistusatru.atlassian.net/plugins/servlet/ac/com.thed.zephyr.je/general-search-test-executions?project.id=10001&amp;issue.id=10039&amp;execution.id=618f1cbd-ffd5-4f1f-8fb6-e67e4d0c50f2">https://gufum-kistusatru.atlassian.net/plugins/servlet/ac/com.thed.zephyr.je/general-search-test-executions?project.id=10001&amp;issue.id=10039&amp;execution.id=618f1cbd-ffd5-4f1f-8fb6-e67e4d0c50f2</a>





## [DPP-47] [User Management] When you click the sort icon, the option "Descending" is written incorrectly

Created: 29/Jul/23 5:57 PM - Updated: 16/Aug/23 2:14 PM - Resolved: 16/Aug/23 1:54 PM

**Status:** Done

**Project:** Daniela Patrut Project

**Parent:** [DPP-1](#) As a HR Admin I want to be able to administrate users, section "User Management" (Epic)

**Component/s:** None

**Affects Version/s:** Admin Module of the OrangeHRM 3.0.

**Fix Version/s:** Admin Module of the OrangeHRM 3.0.

**Type:** Bug **Priority:** Low

**Reporter:** Testare Manuala **Assignee:** Unassigned

**Resolution:** Done **Votes:** 0

**Labels:** None

**Original Estimate:** Not Specified

**Remaining Estimate:** Not Specified

**Time Spent:** Not Specified

Agile

**Epic Link:** "User Management" will have one subsection

### Description

The sort icon "Descending" is written incorrectly.

Steps to reproduce:

1. Log in to: <https://opensource-demo.orangehrmlive.com/web/index.php/auth/login> using valid credentials (Username: Admin, Password: admin123).
2. Select "Admin" Module, "User Management" section and the "Users" subsection.
3. Go to "Records Found", click on the sort icon next to de "Username" and choose "Ascending".
4. Go to "Records Found", click on the sort icon next to de "Username" and choose "Descending".

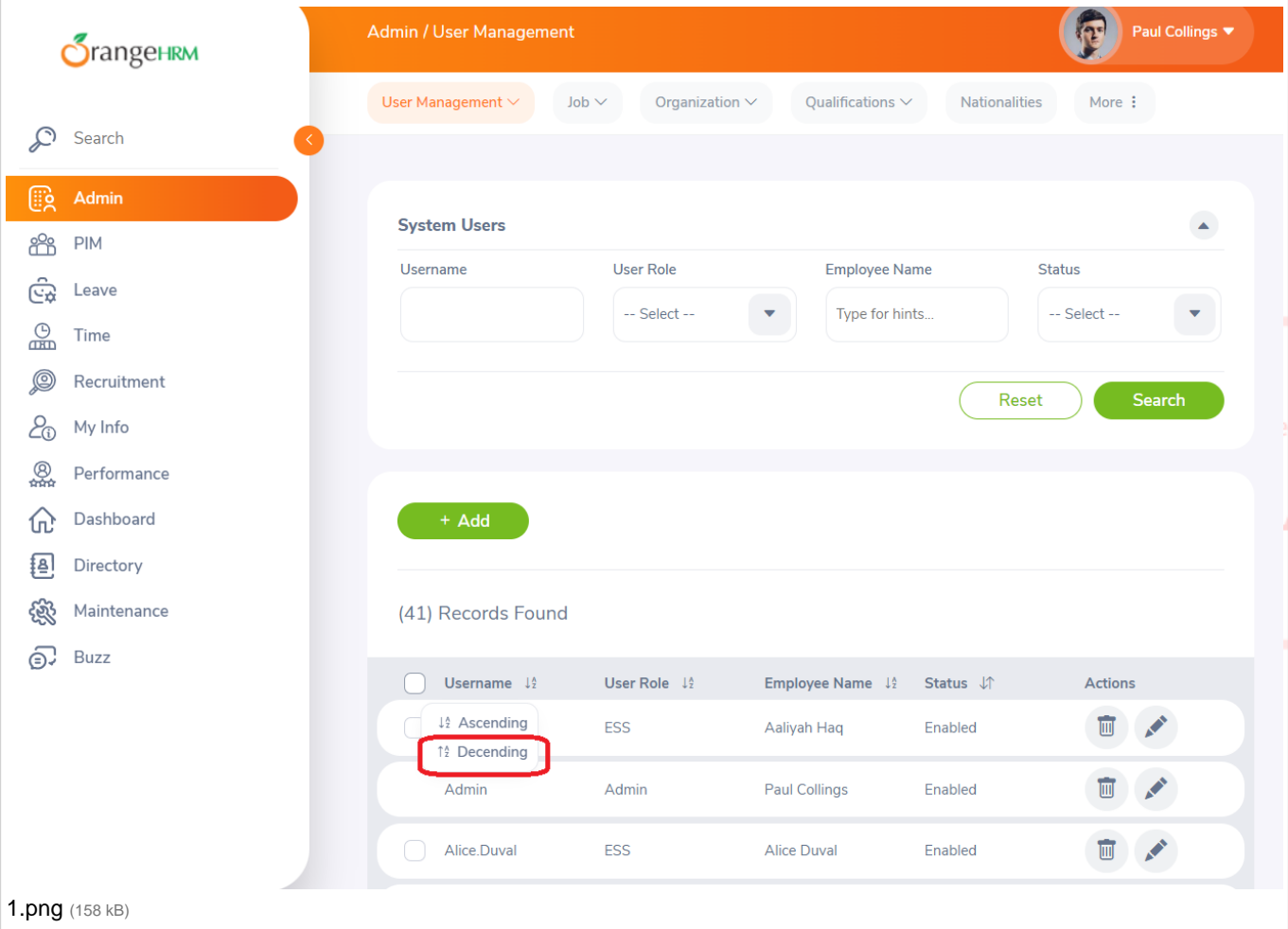
Actual result:

Entries are displayed in descending alphabetical order but the option "Descending" is displayed as "Decending".

Expected result:

If you select the descending option, the entries are displayed in descending alphabetical order and the "Descending" option is written correctly.

### Attachments



Links			
Relates			
relates to	<a href="#">DPP-16</a>	Verify that "Records Found" can be sorted by "Ascending" or "Descending"	In Progress
relates to	<a href="#">DPP-6</a>	As a user, I want to be able to sort users on "Records Found" on "User Management" section	In Progress
relates to	<a href="#">DPP-16</a>	Verify that "Records Found" can be sorted by "Ascending" or "Descending"	In Progress
Web Link			
Affects test execution of	DPP-16	<a href="https://gufum-kistusatru.atlassian.net/plugins/servlet/ac/com.thed.zephyr.je/general-search-test-executions?project.id=10001&amp;issue.id=10015&amp;execution.id=b8dcae46-d9b5-4df6-a24a-6cda5ebcb147">https://gufum-kistusatru.atlassian.net/plugins/servlet/ac/com.thed.zephyr.je/general-search-test-executions?project.id=10001&amp;issue.id=10015&amp;execution.id=b8dcae46-d9b5-4df6-a24a-6cda5ebcb147</a>	





## [DPP-46] [User Management] System Users cannot be searched by "Disabled" status

Created: 29/Jul/23 5:52 PM - Updated: 16/Aug/23 2:13 PM - Resolved: 16/Aug/23 1:54 PM

**Status:** Done  
**Project:** Daniela Patrut Project  
**Parent:** [DPP-1](#) As a HR Admin I want to be able to administrate users, section "User Management" (Epic)  
**Component/s:** None  
**Affects Version/s:** Admin Module of the OrangeHRM 3.0.  
**Fix Version/s:** Admin Module of the OrangeHRM 3.0.

**Type:** Bug  
**Reporter:** Testare Manuala  
**Resolution:** Done  
**Labels:** None  
**Original Estimate:** Not Specified  
**Remaining Estimate:** Not Specified  
**Time Spent:** Not Specified  
**Priority:** Medium  
**Assignee:** Unassigned  
**Votes:** 0

*Agile*

**Epic Link:** "User Management" will have one subsection

### Description

Users with Status "Disabled" are missing from the "Records Found" list.

Steps to reproduce:

1. Log in to: <https://opensource-demo.orangehrmlive.com/web/index.php/auth/login> using valid credentials (Username: Admin, Password: admin123).
2. Select "Admin" Module, "User Management" section and the "Users" subsection.
3. From the "Status" drop-down select a valid value: Disabled.
4. Click on "Search" button.

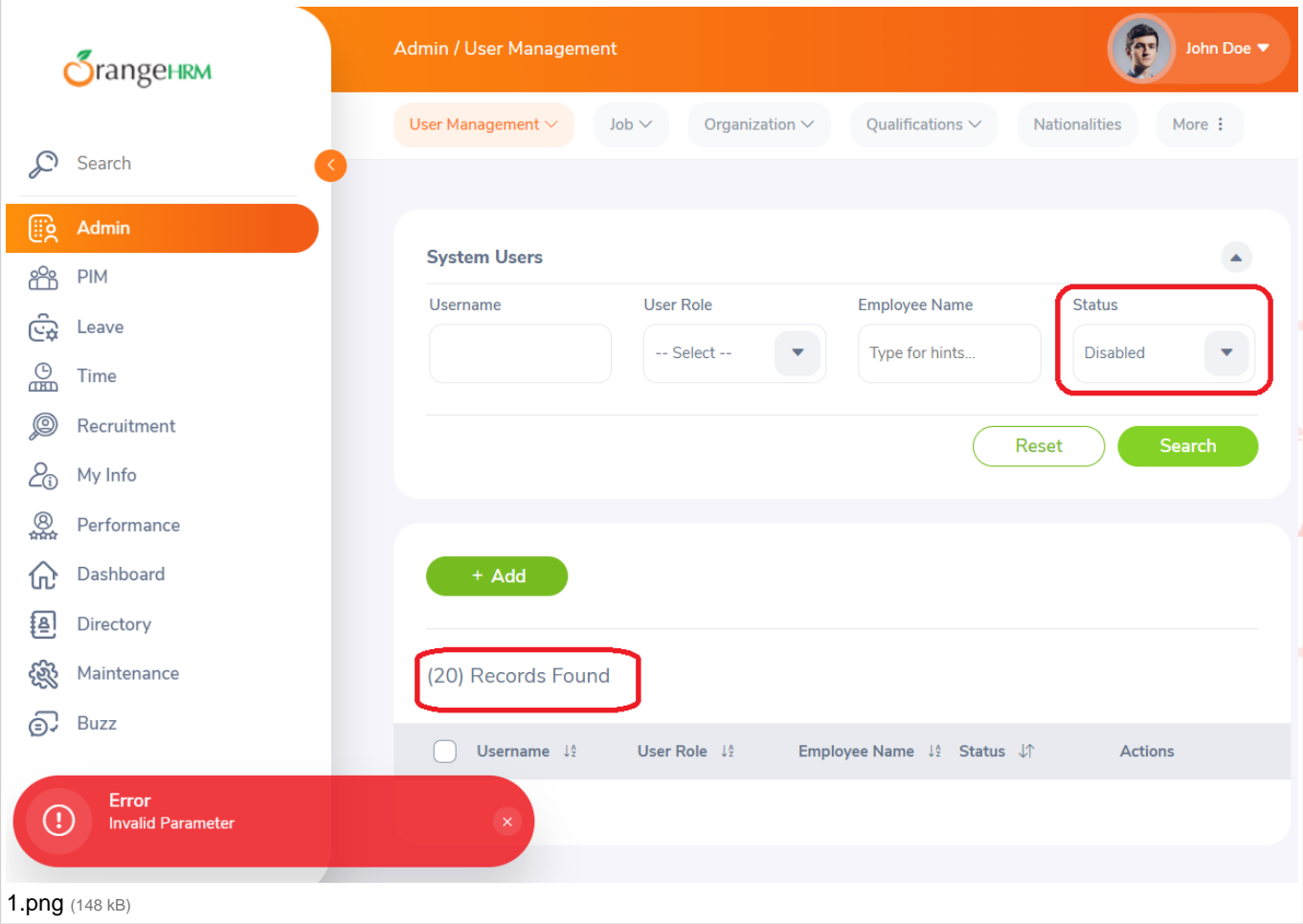
Actual result:

Users with Status "Disabled" are missing from the "Records Found" list.

Expected result:

Users with Status "Disabled" appears in the "Records Found" list.

### Attachments



Links			
Relates			
relates to	<a href="#">DPP-12</a>	Verify that a system user can be searched by Status	In Progress
relates to	<a href="#">DPP-3</a>	As a user, I want to be able to search users on "User Management" section	In Progress
relates to	<a href="#">DPP-12</a>	Verify that a system user can be searched by Status	In Progress
Web Link			
Affects test execution of	DPP-12	<a href="https://gufum-kistusatru.atlassian.net/plugins/servlet/ac/com.thed.zephyr.je/general-search-test-executions?project.id=10001&amp;issue.id=10011&amp;execution.id=b605b2bd-b717-4cb7-9460-662b07493651">https://gufum-kistusatru.atlassian.net/plugins/servlet/ac/com.thed.zephyr.je/general-search-test-executions?project.id=10001&amp;issue.id=10011&amp;execution.id=b605b2bd-b717-4cb7-9460-662b07493651</a>	





## [DPP-45] [User Management] ESS-Supervisor role cannot be selected

Created: 29/Jul/23 5:47 PM - Updated: 16/Aug/23 2:13 PM - Resolved: 16/Aug/23 1:54 PM

<b>Status:</b>	Done
<b>Project:</b>	Daniela Patrut Project
<b>Parent:</b>	<a href="#">DPP-1</a> As a HR Admin I want to be able to administrate users, section "User Management" (Epic)
<b>Component/s:</b>	None
<b>Affects Version/s:</b>	Admin Module of the OrangeHRM 3.0.
<b>Fix Version/s:</b>	Admin Module of the OrangeHRM 3.0.

<b>Type:</b>	Bug	<b>Priority:</b>	High
<b>Reporter:</b>	Testare Manuala	<b>Assignee:</b>	Unassigned
<b>Resolution:</b>	Done	<b>Votes:</b>	0
<b>Labels:</b>	None		
<b>Original Estimate:</b>	Not Specified		
<b>Remaining Estimate:</b>	Not Specified		
<b>Time Spent:</b>	Not Specified		

Agile

**Epic Link:** "User Management" will have one subsection

### Description

According to the requirements, we have two types of ESS on the "User Role" drop-down list: ESS-Supervisor and ESS-Employee.

Steps to reproduce:

1. Log in to: <https://opensource-demo.orangehrmlive.com/web/index.php/auth/login> using valid credentials (Username: Admin, Password: admin123).
2. Select "Admin" Module, "User Management" section and the "Users" subsection.
3. Click on "+Add" button.
4. Click on the user edit button.
5. From the "User Role" drop-down select a valid value: ESS-Supervisor.
6. Fill in the "Employee Name" field: John Smith.
7. From the "Status" drop-down select a valid value: Enabled.
8. Fill in the "Username" field: Smith.
9. Fill in the "Password" field: Pass123+.
10. Fill in the "Confirm Password" field: Pass123+.
11. Click on "Save" button.

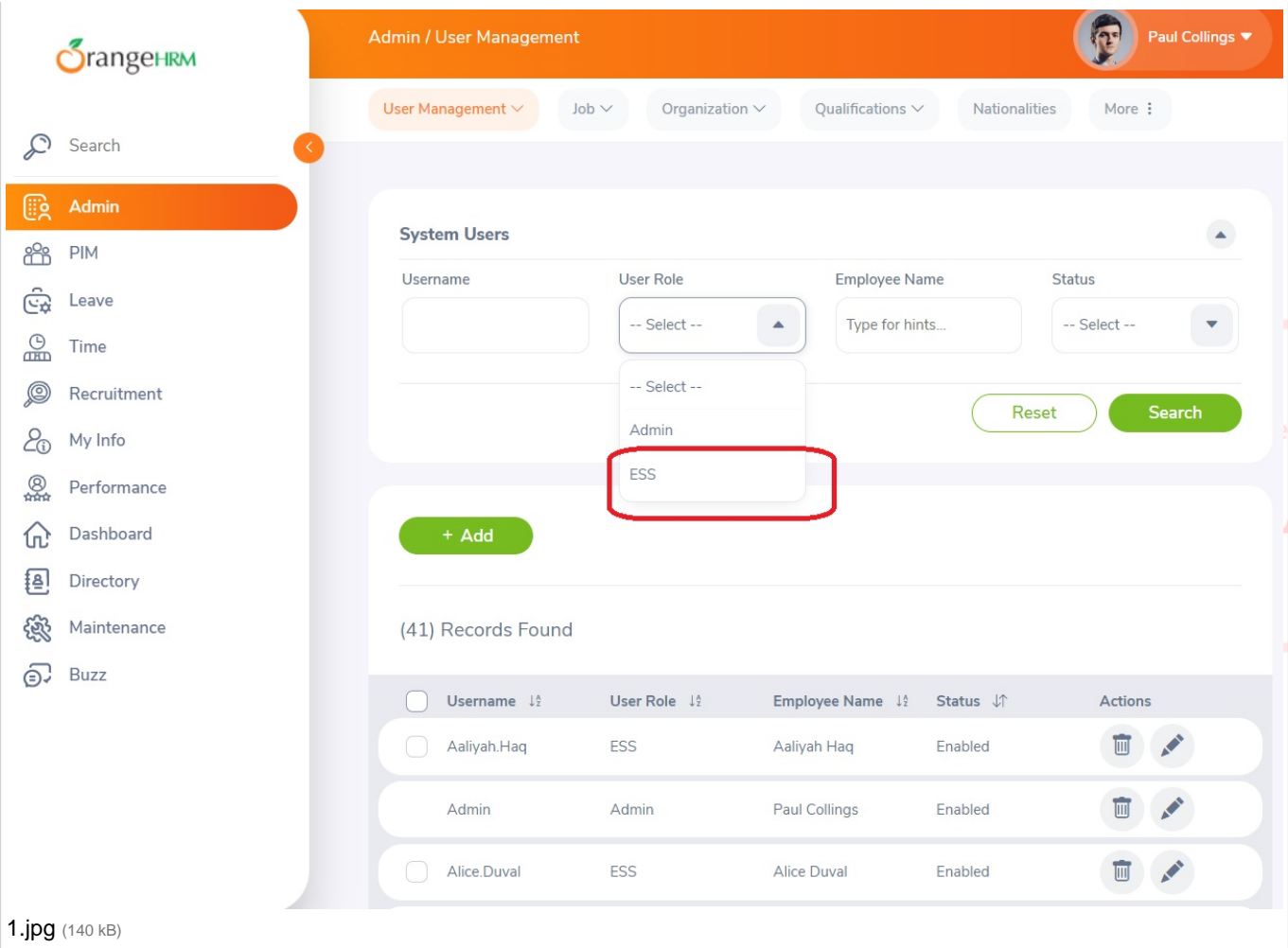
Actual result:

The ESS-Supervisor is missing from the drop-down list.

Expected result:

The ESS-Supervisor can be selected from the drop-down list.

### Attachments



Links

Relates

relates to	<a href="#">DPP-11</a>	Verify that ESS-Supervisor role can be assigned to a user	In Progress
relates to	<a href="#">DPP-11</a>	Verify that ESS-Supervisor role can be assigned to a user	In Progress
relates to	<a href="#">DPP-2</a>	As a HR Admin, I want to be able to add users on "User Management" section	In Progress

Web Link

Affects test execution of	DPP-11	<a href="https://gufum-kistusatru.atlassian.net/plugins/servlet/ac/com.thed.zephyr.je/general-search-test-executions?project.id=10001&amp;issue.id=10010&amp;execution.id=9c9c5585-468d-4872-8c2c-7e0020a3c131">https://gufum-kistusatru.atlassian.net/plugins/servlet/ac/com.thed.zephyr.je/general-search-test-executions?project.id=10001&amp;issue.id=10010&amp;execution.id=9c9c5585-468d-4872-8c2c-7e0020a3c131</a>
---------------------------	--------	---