

# Cucumber Report

4 Jul 2023, 10:02:32

Start : Jul 04, 10:00:55.530 am

End : Jul 04, 10:02:31.808 am

Duration : 1 m 36.278 s

Features

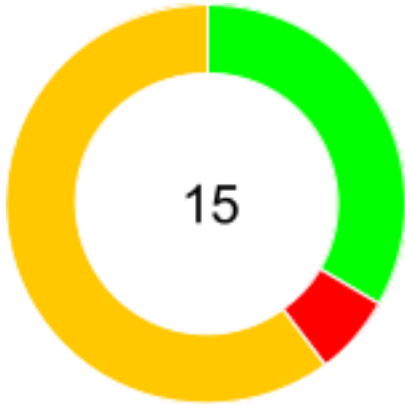
Scenarios

Steps

PASSED - 0  
FAILED - 1  
SKIPPED - 0

PASSED - 0  
FAILED - 1  
SKIPPED - 0

PASSED - 5  
FAILED - 1  
SKIPPED - 9

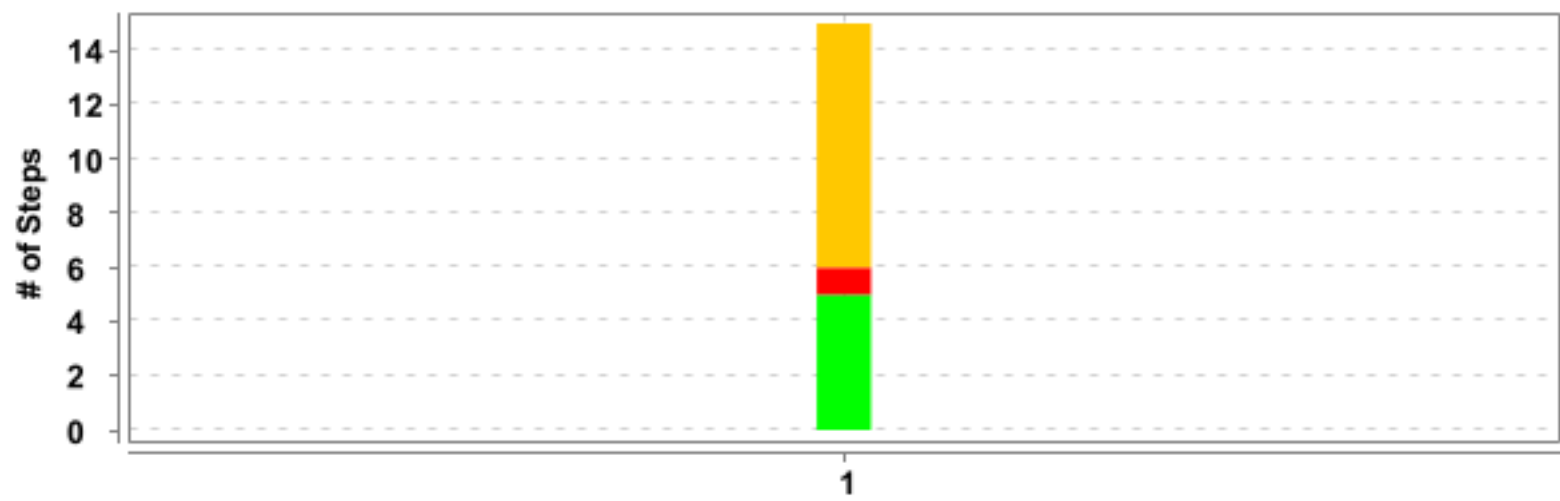


Feature		Scenario				Step			
Name	Duration	T	P	F	S	T	P	F	S
<u>Create a course</u>	1 m 36.278 s	1	0	1	0	15	5	1	9

<b>Tag</b>	<b>Scenario</b>				<b>Feature</b>			
<b>Name</b>	<b><i>T</i></b>	<b><i>P</i></b>	<b><i>F</i></b>	<b><i>S</i></b>	<b><i>T</i></b>	<b><i>P</i></b>	<b><i>F</i></b>	<b><i>S</i></b>
@Login	1	0	1	0	1	0	1	0


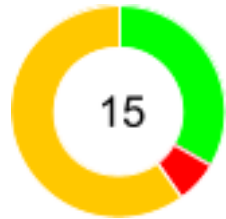


#	Feature Name	T	P	F	S	Duration
1	Create a course	1	0	1	0	1 m 36.278 s

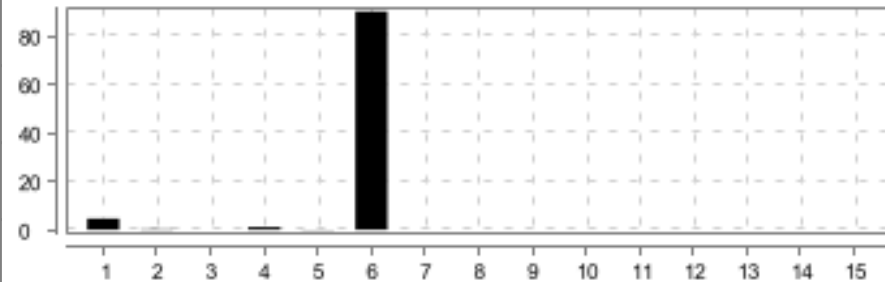
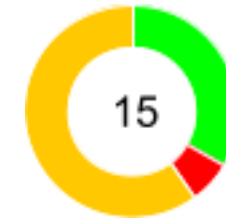


#	Feature Name	Scenario Name	T	P	F	S	Duration
1	Create a course	User is able to login to application	15	5	1	9	1 m 36.271 s

## Create a course

<div>FAILED</div> <div>DURATION - 1 m 36.278 s</div>		<div>Scenarios</div> <div>Total - 1</div> <div>Pass - 0</div> <div>Fail - 1</div> <div>Skip - 0</div>		<div></div>		<div>Steps</div> <div>Total - 15</div> <div>Pass - 5</div> <div>Fail - 1</div> <div>Skip - 9</div>		<div></div>	
/ 10:00:55.530 am // 10:02:31.808 am /									

## User is able to login to application

<div>FAILED</div> <div>DURATION - 1 m 36.271 s</div>			<div>Steps</div> <div>Total - 15</div> <div>Pass - 5</div> <div>Fail - 1</div> <div>Skip - 9</div>	
/ 10:00:55.537 am // 10:02:31.808 am /				
Create a course				
@Login				

#	Step / Hook Details	Status	Duration
1	Given I go to the login page "https://ineuron-courses.vercel.app/login"	PASSED	4.619 s
2	When I enter "ineuron@ineuron.ai" and "ineuron"	PASSED	0.224 s
3	And i click on sign in	PASSED	0.054 s
4	And i click on Manage	PASSED	1.151 s
5	And i click on Manage Courses	PASSED	0.135 s
6	And i click on Add new course	FAILED	1 m 30.071 s
	org.openqa.selenium.NoSuchElementException: no such element: Unable to locate element: {"method":"xpath","selector":"//button[contains(text(), 'Add New Course')]} (Session info: chrome=114.0.5735.199) For documentation on this error, please visit: https://selenium.dev/exceptions/#no_such_element Build info: version: '4.4.0', revision: 'e5c75ed026a' System info: host: 'DEE', ip: '192.168.1.50', os.name: 'Windows 11', os.arch: 'amd64', os.version: '10.0', java.version: '11.0.19' Driver info: org.openqa.selenium.chrome.ChromeDriver Command: [71bf5073fdf8f91849bdf374402e7cf, findElement {using=xpath, value=//button[contains(text(), 'Add New Course')]}] Capabilities {acceptInsecureCerts: false, browserName: chrome, browserVersion: 114.0.5735.199, chrome: {chromedriverVersion: 114.0.5735.90 (386bc09e8f4f..., userDataDir: C:\Users\dapsh\AppData\Loca..., goog:chromeOptions: {debuggerAddress: localhost:56282}, networkConnectionEnabled: false, pageLoadStrategy: normal, platformName: WINDOWS, proxy: Proxy(), se:cdp: ws://localhost:56282/devtoo..., se:cdpVersion: 114.0.5735.199, setWindowRect: true, strictFileInteractability: false, timeouts: {implicit: 0, pageLoad: 300000, script: 30000}, unhandledPromptBehavior: dismiss and notify, webauthn:extension:credBlob: true, webauthn:extension:largeBlob: true, webauthn:extension:minPinLength: true, webauthn:extension:prf: true, webauthn:virtualAuthenticators: true} Session ID: 71bf5073fdf8f91849bdf374402e7cf		

#	Step / Hook Details	Status	Duration
	at java.base/jdk.internal.reflect.NativeConstructorAccessorImpl.newInstance0(Native Method) at java.base/jdk.internal.reflect.NativeConstructorAccessorImpl.newInstance(NativeConstructorAccessorImpl.java:62) at java.base/jdk.internal.reflect.DelegatingConstructorAccessorImpl.newInstance(DelegatingConstructorAccessorImpl.java:45) at java.base/java.lang.reflect.Constructor.newInstance(Constructor.java:490) at org.openqa.selenium.remote.codec.w3c.W3CHttpResponseCodec.createException(W3CHttpResponseCodec.java:200) at org.openqa.selenium.remote.codec.w3c.W3CHttpResponseCodec.decode(W3CHttpResponseCodec.java:133) at org.openqa.selenium.remote.codec.w3c.W3CHttpResponseCodec.decode(W3CHttpResponseCodec.java:53) at org.openqa.selenium.remote.HttpCommandExecutor.execute(HttpCommandExecutor.java:184) at org.openqa.selenium.remote.service.DriverCommandExecutor.invokeExecute(DriverCommandExecutor.java:167) at org.openqa.selenium.remote.service.DriverCommandExecutor.execute(DriverCommandExecutor.java:142) at org.openqa.selenium.remote.RemoteWebDriver.execute(RemoteWebDriver.java:547) at org.openqa.selenium.remote.ElementLocation\$ElementFinder\$2.findElement(ElementLocation.java:162) at org.openqa.selenium.remote.ElementLocation.findElement(ElementLocation.java:60) at org.openqa.selenium.remote.RemoteWebDriver.findElement(RemoteWebDriver.java:365) at org.openqa.selenium.remote.RemoteWebDriver.findElement(RemoteWebDriver.java:357) at steps.MyStepdefs.iClickOnAddNewCourse(MyStepdefs.java:75) at ?.i click on Add new course(file:///C:/Users/dapsh/.m2/Jun2023/src/test/resources/features/Testfeature1.feature:11) * Not displayable characters are replaced by '?'.		
7	And i upload a new file	SKIPPED	0.001 s
8	And i enter course name	SKIPPED	0.000 s
9	And i enter description	SKIPPED	0.000 s
10	And i enter instructor	SKIPPED	0.000 s
11	And i enter price	SKIPPED	0.001 s
12	And i select start date	SKIPPED	0.000 s
13	And i select end date	SKIPPED	0.000 s
14	And i select category	SKIPPED	0.000 s
15	And i click save	SKIPPED	0.000 s