

Credit Card Transaction Report

Q4

Q3

Q2

Q1

Week_Start_Date

All

Total Revenue

57M

Total Interest

8M

Transaction
Amount

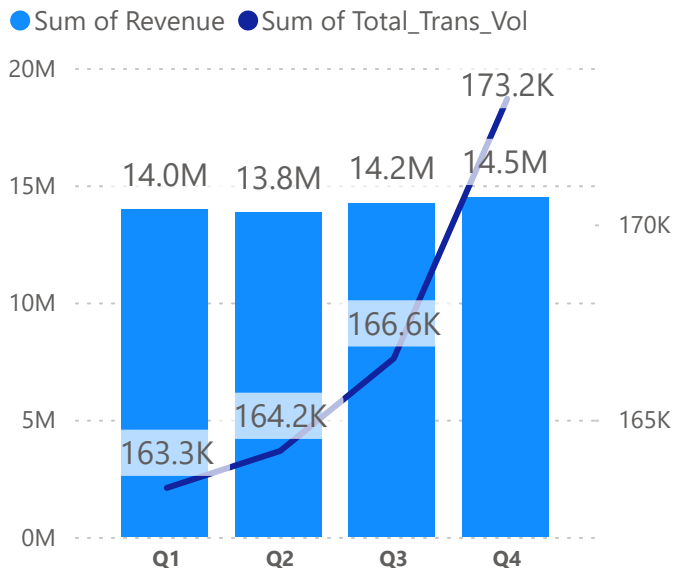
46M

Transaction
Count

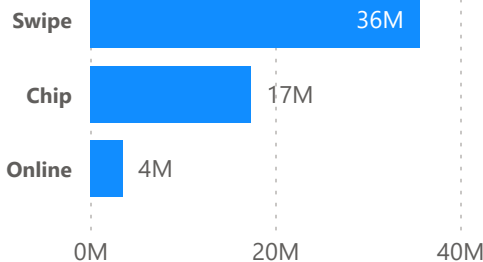
667K

| Card_Category | Sum of Revenue | Sum of Interest_Earned | Sum of Annual_Fees |
|---------------|-----------------|------------------------|--------------------|
| Blue | 47188612 | 66,14,172.62 | 2733690 |
| Silver | 5659109 | 8,21,922.98 | 189590 |
| Gold | 2533682 | 3,84,755.16 | 57565 |
| Platinum | 1135608 | 1,61,629.05 | 20665 |
| Total | 56517011 | 79,82,479.81 | 3001510 |

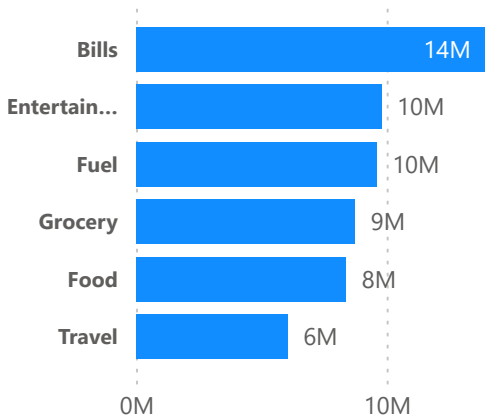
QTR Revenue and Transaction_count



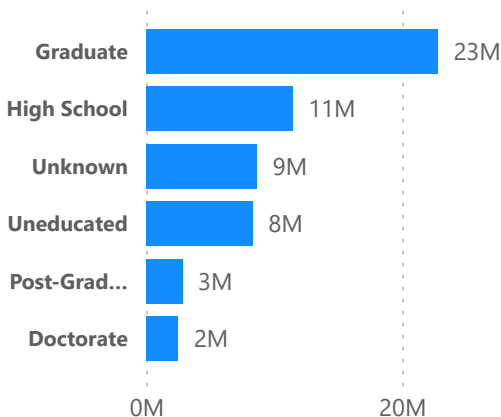
Revenue by UseChip



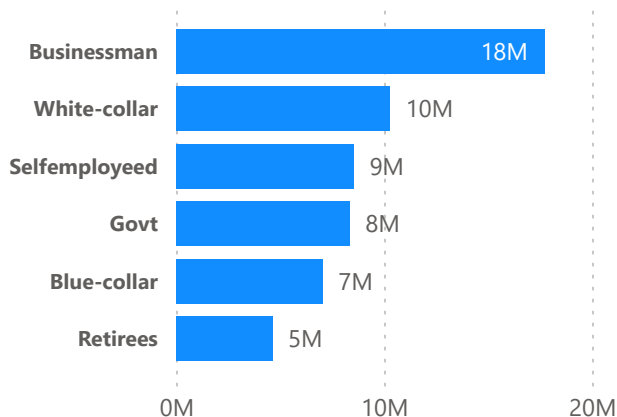
Revenue by Exp Type



Revenue by Education



Revenue by Customer Job



Customer Aqs Cost

