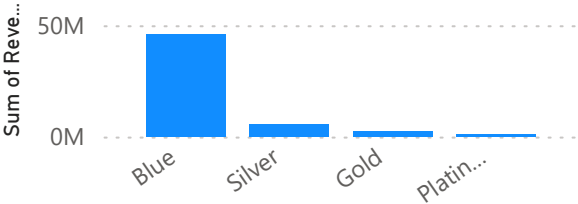


Sum of Revenue by Card_Category



Week_Num2	Previous_week_Revenue	Current_week_Revenue	Wow_Revenue
1		1035629	
2	1035629	1053089	1.7%
3	1053089	1148250	9.0%
4	1148250	1071919	-6.6%
5	1071919	1064578	-0.7%
6	1064578	1121745	5.4%

CREDIT CARD TRANSACTION RECORD

Revenue

55M

Total Interest

45M

Amount

8M

Transaction

656K

Card_Category	Sum of Revenue	Sum of Total_Trans_Amt	Sum of Interest_Earned
Blue	46139398	36957875	6495888
Silver	5586332	4586746	812081
Gold	2454072	2024078	373784
Platinum	1135608	953314	161629
Total	55315410	44522013	7843382

Silver

Blue

Gold

Platinum

Silver

Blue

Gold

Platinum

Week_Start_Date

All

Q4

Q3

Q2

Q1

Low

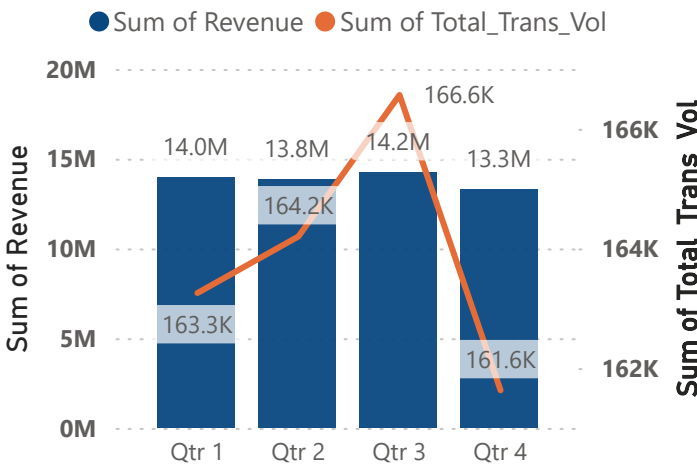
Medium

High

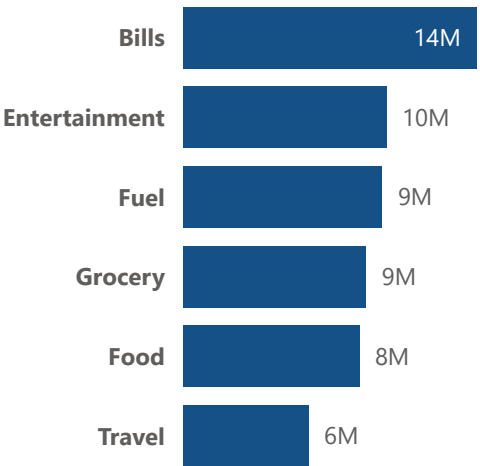
F

M

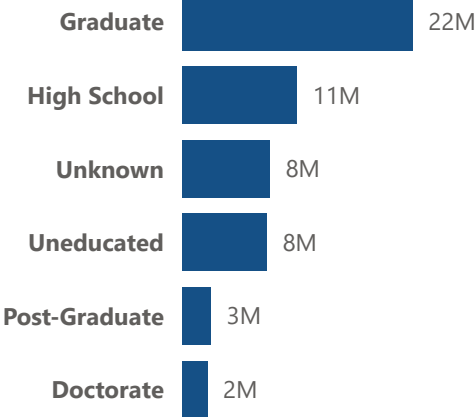
QTR Revenue and Total Transaction count



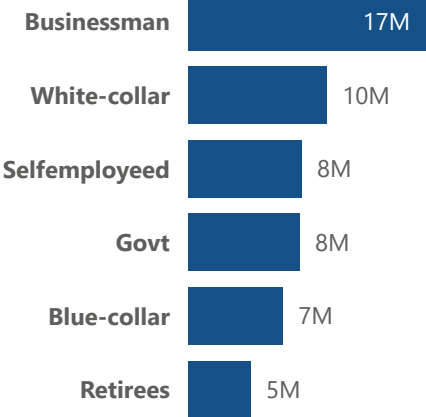
Sum of Revenue by Exp Type



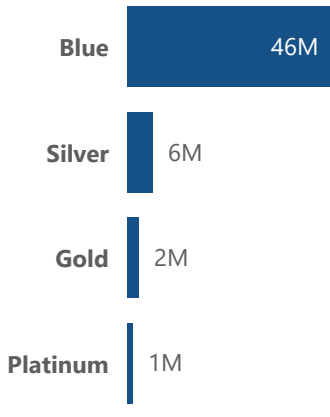
Sum of Revenue by Education_Level



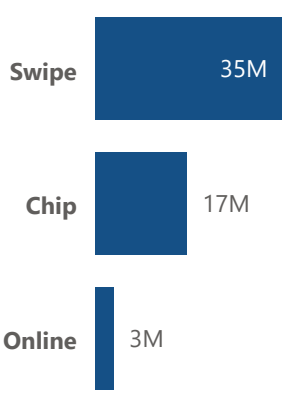
Sum of Revenue by Customer_Job



Sum of Revenue by Card_Category



Sum of Revenue by Use Chip



CREDIT CARD CUSTOMER RECORD

Silver

Blue

Gold

Platinum

Silver

Blue

Gold

Platinum

Week_Start_Date

All

Revenue

55M

Total Interest

45M

Income

576M

Ratings

3.19

M

30M

F

25M

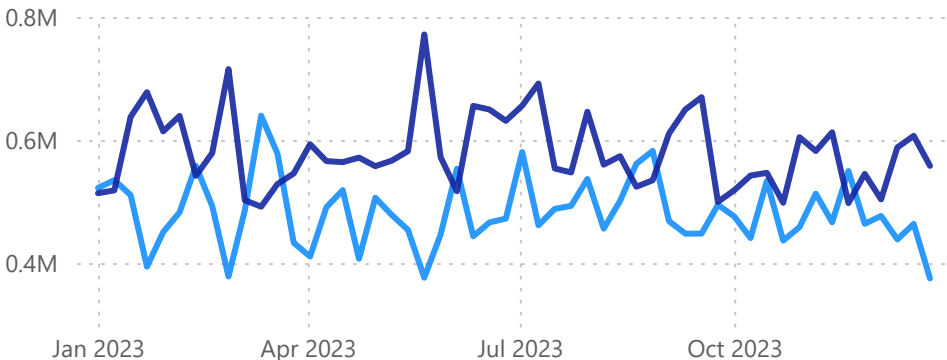
Q4

Q3

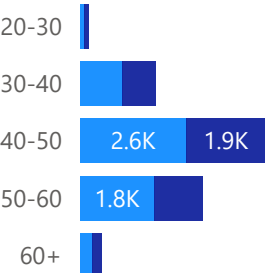
Q2

Q1

Revenue By Week

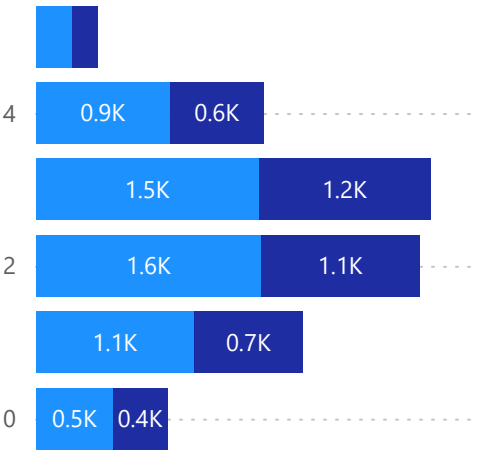


Age Group vs Sum Of Revenue

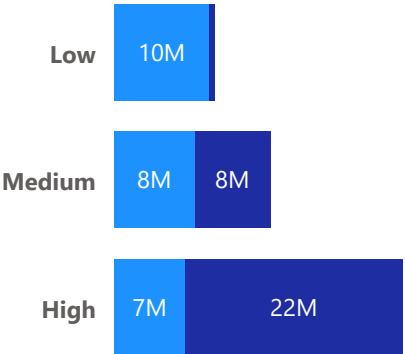


Customer_Job	Sum of Revenue	Sum of Interest_Earned	Sum of Income
Businessman	17387832	2539390	186959919
White-collar	10114656	1441074	103930055
Selfemployed	8261758	1119742	75313288
Govt	8111701	1160016	88773989
Blue-collar	6904279	952801	72262158
Total	55315410	7843382	575914439

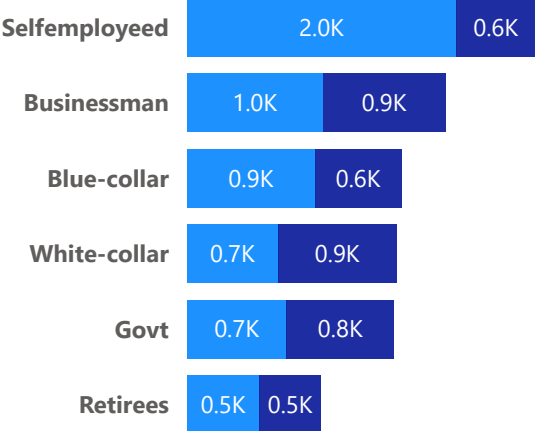
Dependent count by Sum Of Revenue



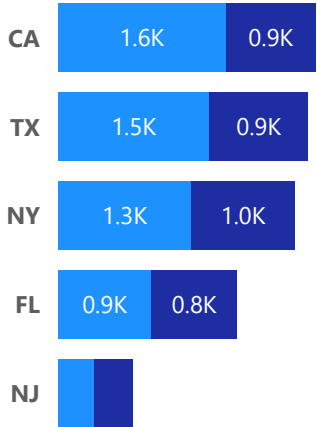
Income Group by Sum Of Revenue



Job-Type by Sum Of Revenue



States code by usage



Dependent count by Sum Of Revenue

