

1/2/2018 9/14/2020

country

All

hotel

All

\$14.79M

Revenue

\$104.47

Average of ADR

367.78K

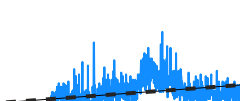
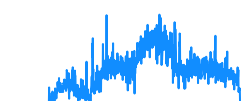
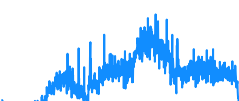
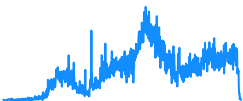
Total Nights

25.81%

Average of Discount

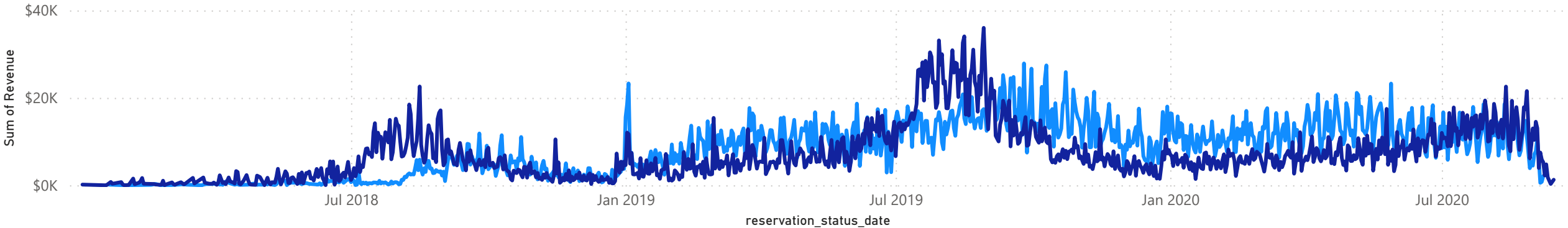
8.69K

Car Spaces



Sum of Revenue by reservation_status_date and hotel

hotel City Hotel Resort Hotel



Year	Sum of Revenue	Sum of required_car_parking_spaces	Parking Percentage
2019	\$7,931,346.614999856	5,161.00	2.50%
City Hotel	\$4,388,221.474999956	1,384.00	1.29%
Resort Hotel	\$3,543,125.140000005	3,777.00	3.80%
2020	\$5,081,802.978999957	2,248.00	2.05%
City Hotel	\$2,936,694.933999985	532.00	0.88%
Resort Hotel	\$2,145,108.045000024	1,716.00	3.51%
2018	\$1,777,663.192000012	1,283.00	2.49%
Resort Hotel	\$1,160,753.980999997	1,098.00	3.43%
Total	\$14,790,812.785999983	8,692.00	2.36%

Sum of Revenue by hotel

