



\$24.9M

REVENUE

\$10.5M

PROFIT

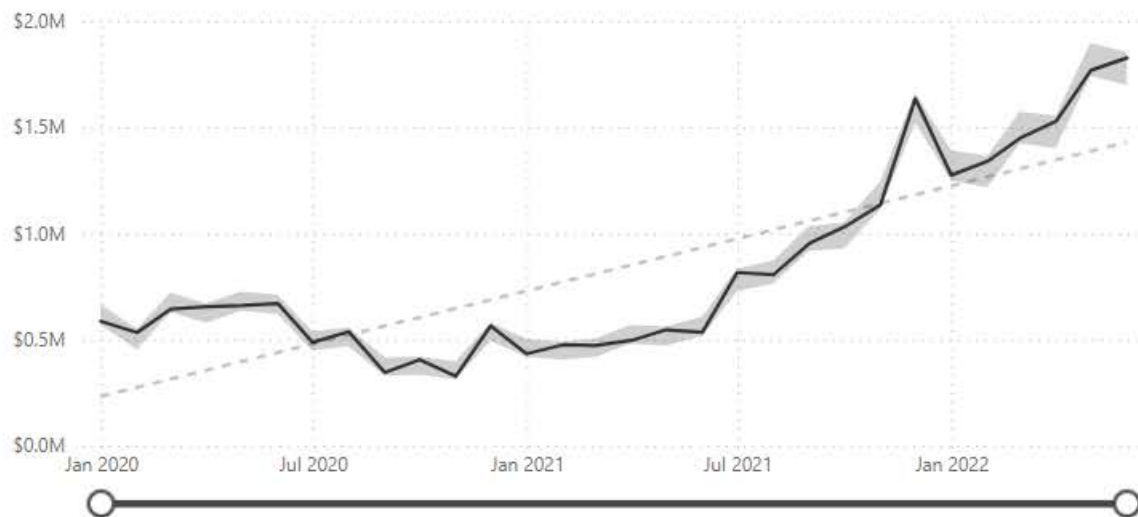
25.2K

ORDERS

2.2%

Return Rate

Revenue Trending



Orders by Category



Top 10 Products

	Orders	Revenue	Return %
Water Bottle - 30 oz.	3,983	\$39,755	1.95%
Patch Kit/8 Patches	2,952	\$13,506	1.61%
Mountain Tire Tube	2,846	\$28,333	1.64%
Road Tire Tube	2,173	\$17,265	1.55%
Sport-100 Helmet, Red	2,099	\$73,444	3.33%
AWC Logo Cap	2,062	\$35,882	1.11%
Sport-100 Helmet, Blue	1,995	\$67,120	3.31%
Fender Set - Mountain	1,975	\$87,041	1.36%
Sport-100 Helmet, Black	1,940	\$65,270	2.68%
Mountain Bottle Cage	1,806	\$38,062	2.02%

Monthly Revenue

\$1.83M✓

Prev Month: \$1.77M (+3.31%)

Monthly Orders

2,146!

Prev Month: 2,165 (-0.88%)

Monthly Returns

166✓

Prev Month: 169 (+1.78%)

Most Ordered Product Type:

Tires and Tubes

Most Return Product Type:

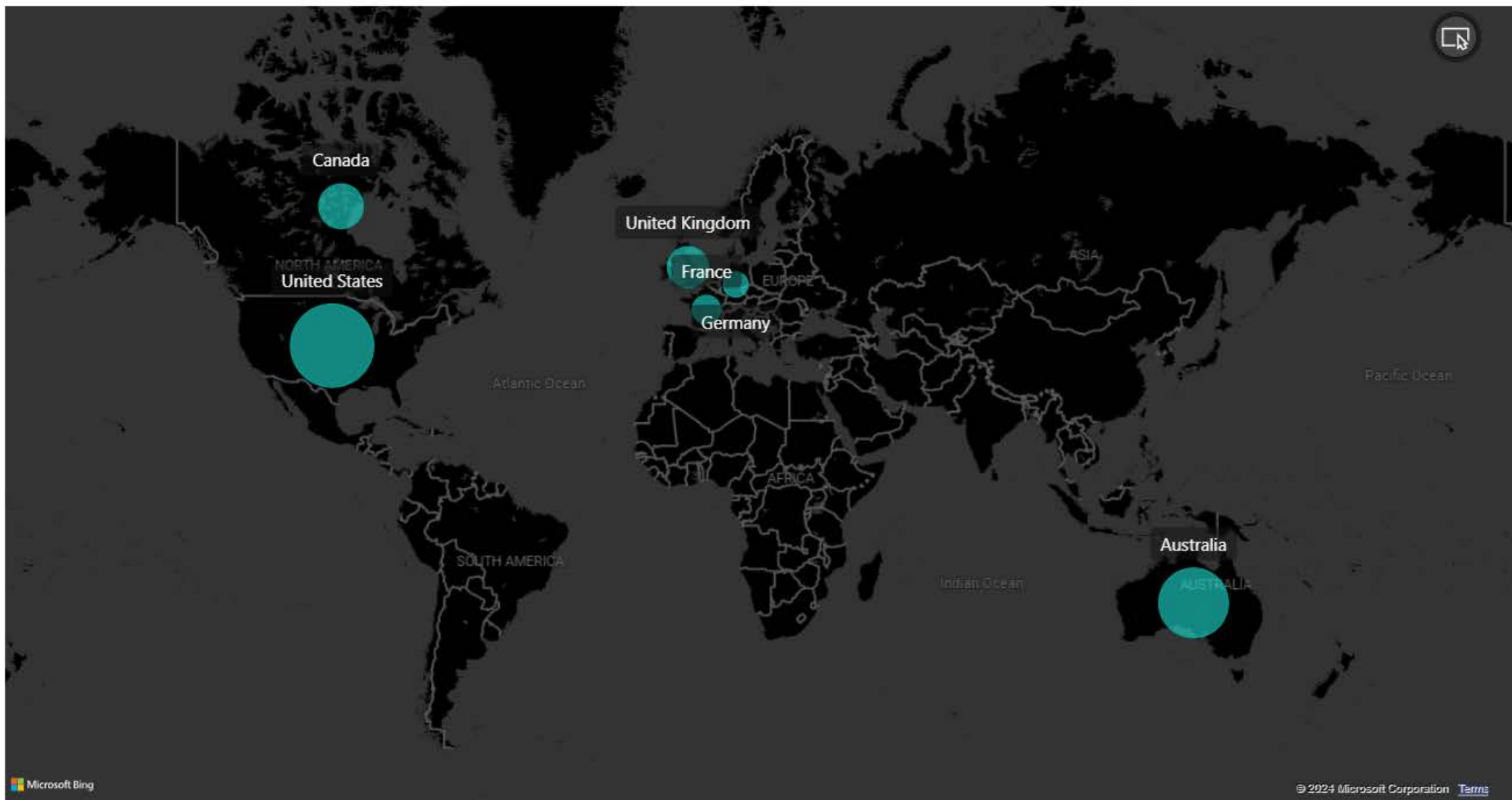
Shorts

Select all

Europe

North America

Pacific



Selected Product:

**Water Bottle -  
30 oz.**

Price Adjustment (%)

0.40

Product Metric Selection

- ☒ Orders
- ☐ Revenue
- ☐ Profit
- ☐ Returns
- ☐ Return %

Monthly Order vs Target



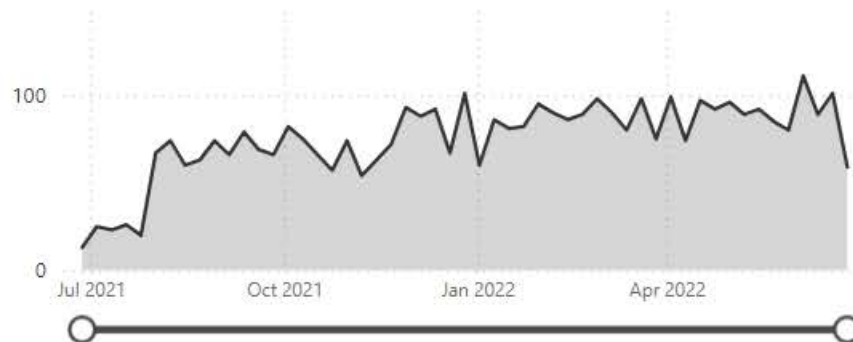
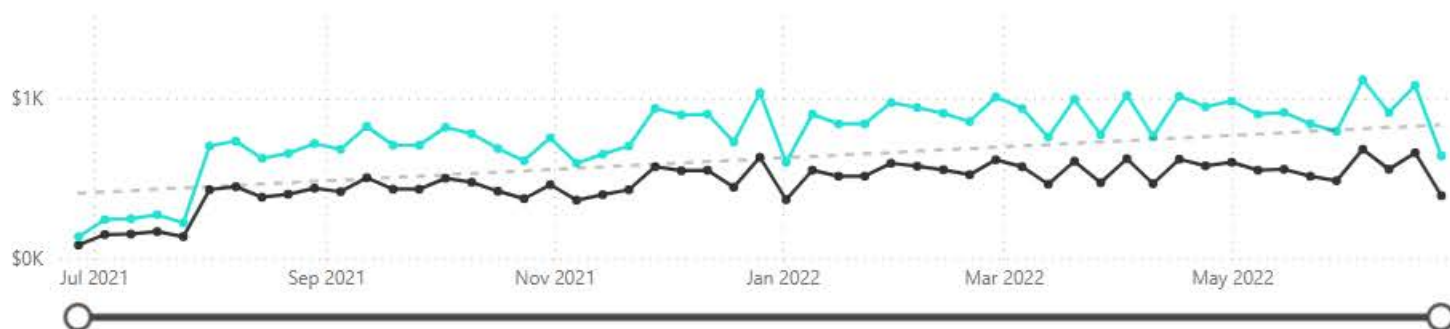
Monthly Revenue vs Target



Monthly Profit vs Target



● Total Profit ● Adjusted Profit



Report Summary

Total orders for **Water Bottle - 30 oz.** were **3,983**.

Adjusted Profit (380.77% increase) and Total Profit (380.77% increase) both trended up between Sunday, June 27, 2021 and Sunday, June 26, 2022.

Across all metrics, Adjusted Profit had the most interesting recent trend and started trending up on Sunday, January 23, 2022, rising by 28.66% (240.63) in

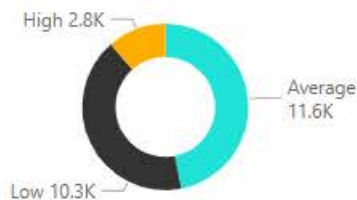
17.4K

UNIQUE CUSTOMERS

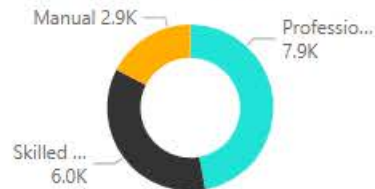
\$1,431

REVENUE PER CUSTOMER

Orders by Income Level



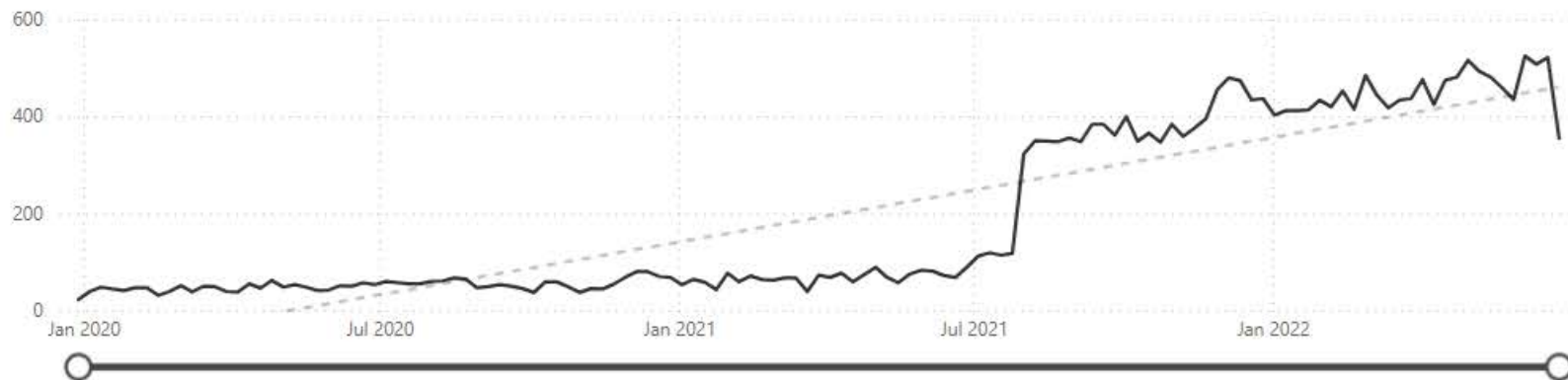
Orders by Occupation



Total Customers

Revenue per Customer

Total Customers



Top 100 Customers

Customer Key	Full Name	Orders	Revenue
11433	Mr. Maurice Shan	6	\$12,408
11439	Mrs. Janet Munoz	6	\$12,015
11241	Mrs. Lisa Cai	7	\$11,330
11417	Mrs. Lacey Zheng	7	\$11,086
11420	Mr. Jordan Turner	7	\$11,022
11242	Mr. Larry Munoz	7	\$10,852
13263	Mrs. Kate Anand	4	\$10,437
12655	Mr. Larry Vazquez	4	\$10,395
11425	Mrs. Ariana Gray	6	\$10,391
12631	Mr. Clarence Gao	4	\$10,332
12650	Mr. Aaron Wright	4	\$10,329
13405	Mr. Ethan Bryant	4	\$10,309
11429	Mr. Marco Lopez	6	\$10,290
12632	Mrs. Bonnie Nath	4	\$10,283
11245	Mr. Ricky Vazquez	4	\$10,166
11237	Mr. Clarence Anand	4	\$10,065
11428	Mrs. Deanna Perez	4	\$9,762
11427	Mrs. Desiree Dominguez	4	\$9,718
11423	Mrs. Jasmine Stewart	4	\$9,717
Total		1,307	\$663,986

2020

2022

Top Customer (by revenue):

Mr. Maurice Shan

Orders:

6

Revenue:

\$12.4K



Among customers in 2021 with high income level,...