



# PIZZA SALES DASHBOARD

Jan/15 - Dec/15

Home

Top/Bottom List

Pizza Category

All

Pizza Category

1/1/2015



12/31/2015



Total Revenue

45.72M



Average Order Value

2.14K



Total Pizza Sold

49,574



Total Order

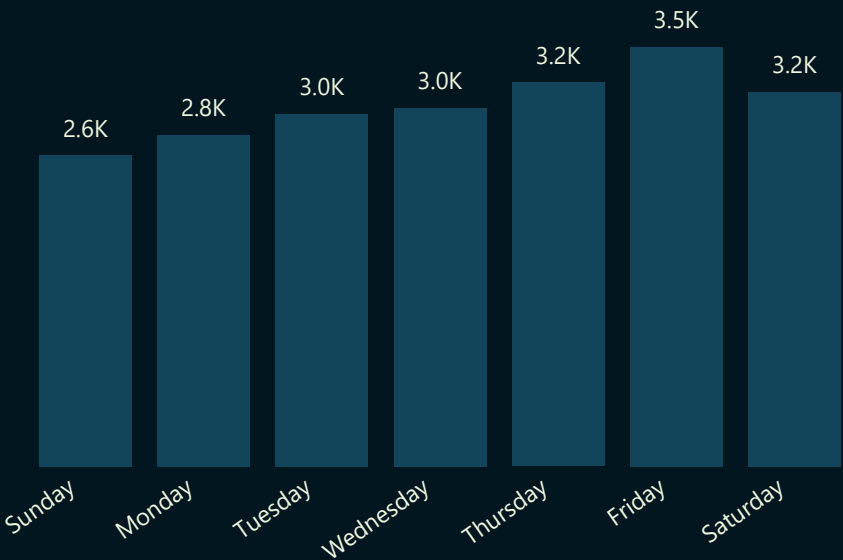
21,350



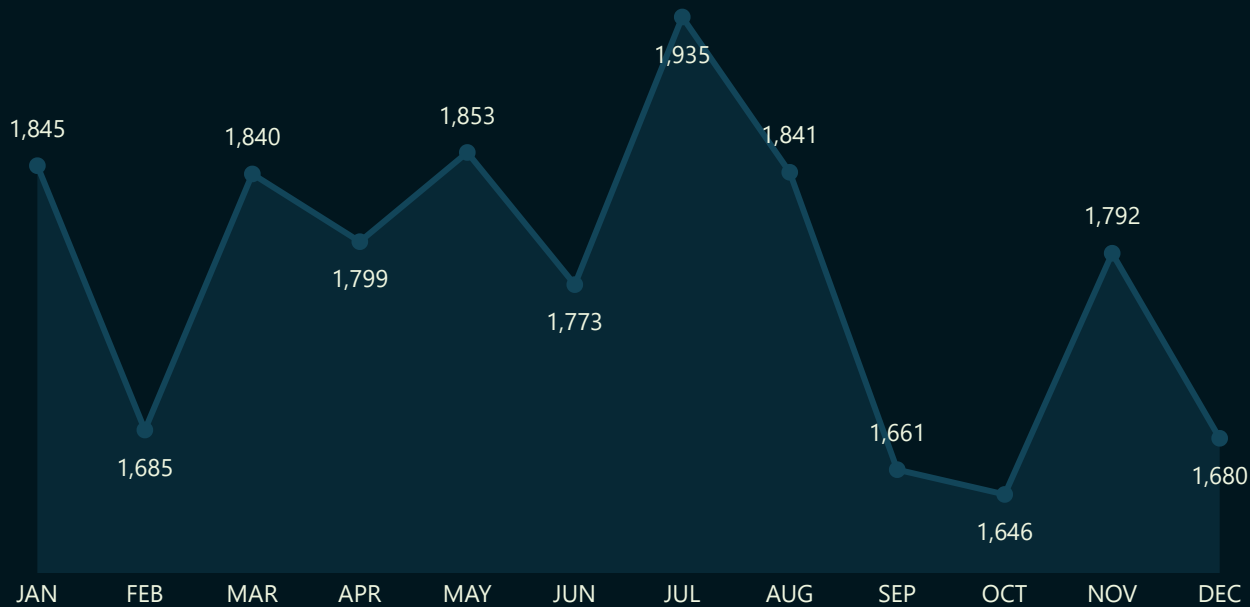
Average Pizza Per...

2.32

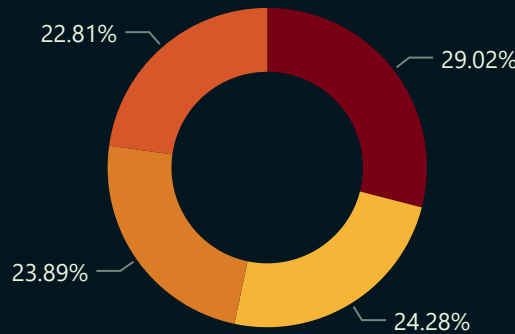
Daily Trend for Total Orders



Monthly Trend for Total Orders



% Sales of Pizza Category



Pizza Category

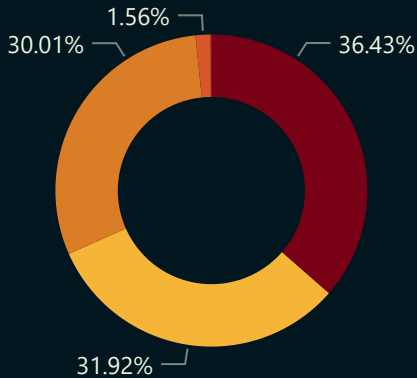
Classic

Supreme

Veggie

Chicken

% Sales of Pizza Size



pizza\_size

Large

Medium

Regular

XXLarge

XXLarge

Total Pizza Sold by pizza\_category





# PIZZA SALES DASHBOARD

Jan/15 - Dec/15

Home

Top/Bottom List

## Pizza Category

All

## Pizza Category

1/1/2015



12/31/2015



Total Revenue

45.72M



Average Order Value

2.14K



Total Pizza Sold

49,574



Total Order

21,350



Average Pizza Per...

2.32

## Top 5 Pizza Revenue

The Thai Chi...	4.2M
The Barbecu...	4.1M
The Californi...	3.9M
The Southw...	3.4M
The Four Ch...	3.1M

## Top 5 Pizza Quantity Sold

The Classic ...	2.5K
The Barbecu...	2.4K
The Hawaiia...	2.4K
The Pepper...	2.4K
The Thai Chi...	2.4K

## Top 5 Pizza Orders

The Classic ...	2.3K
The Hawaiia...	2.3K
The Pepper...	2.3K
The Barbecu...	2.3K
The Thai Chi...	2.2K

## Bottom 5 Pizza Revenue

The Italian C...	0.15M
The Pepper...	0.13M
The Napolit...	0.13M
The Classic ...	0.12M
The Big Mea...	0.02M

## Bottom 5 Pizza Quantity Sold

The Soppres...	961
The Spinach...	950
The Calabre...	937
The Mediter...	934
The Brie Car...	490

## Bottom 5 Pizza Orders

The Chicken...	938
The Calabre...	918
The Spinach...	918
The Mediter...	912
The Brie Car...	480