

BANK LOAN ANALYSIS

Total Loan Application

38.6K

MTD

MoM

4.3K

36K

Total Funded Amount

\$435.8M

MTD

MoM

\$53.98M

13.0%

Total Amount Received

\$473.1M

MTD

MoM

\$58.07M

15.8%

Average Interest Rate

12%

MTD

MoM

12.4%

3.5%

Average DTI

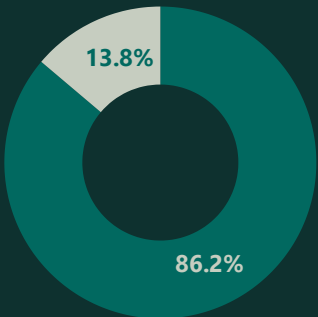
13.3%

MTD

MoM

13.7%

2.7%



● Good Loan
● Bad Loan

Total Loan Application

Good Loan

33.2K

Bad Loan

5.3K

Total Funded Amount

Good Loan

370.2M

Bad Loan

65.5M

Total Amount Received

Good Loan

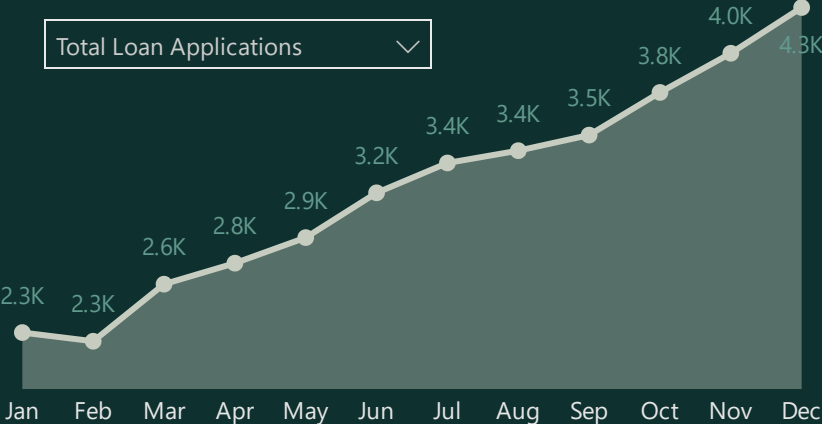
435.8M

Bad Loan

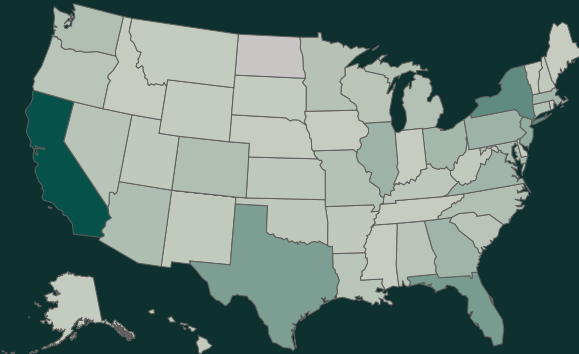
37.3M

Select Trend

Total Loan Applications



Regional Analysis by State



Grid view report categorized by Loan Status

loan_status	Total Amount Recevied	Total Funded Amount	Total Loan Applications	Average Interest Rate	MTD Funded Amount	MTD Amount Received
Fully Paid	\$41,15,86,256	\$35,13,58,350	32145	12%	\$4,13,02,025	\$4,78,15,851
Charged Off	\$3,72,84,763	\$6,55,32,225	5333	14%	\$87,32,775	\$53,24,211
Current	\$2,41,99,914	\$1,88,66,500	1098	15%	\$39,46,625	\$49,34,318
Total	\$47,30,70,933	\$43,57,57,075	38576	12%	\$5,39,81,425	\$5,80,74,380

BANK LOAN ANALYSIS

Total Loan Application

38.6K

MTD MoM

4.3K 36K

Total Funded Amount

\$435.8M

MTD MoM

\$53.98M 13.0%

Total Amount Received

\$473.1M

MTD MoM

\$58.07M 15.8%

Average Interest Rate

12%

MTD MoM

12.4% 3.5%

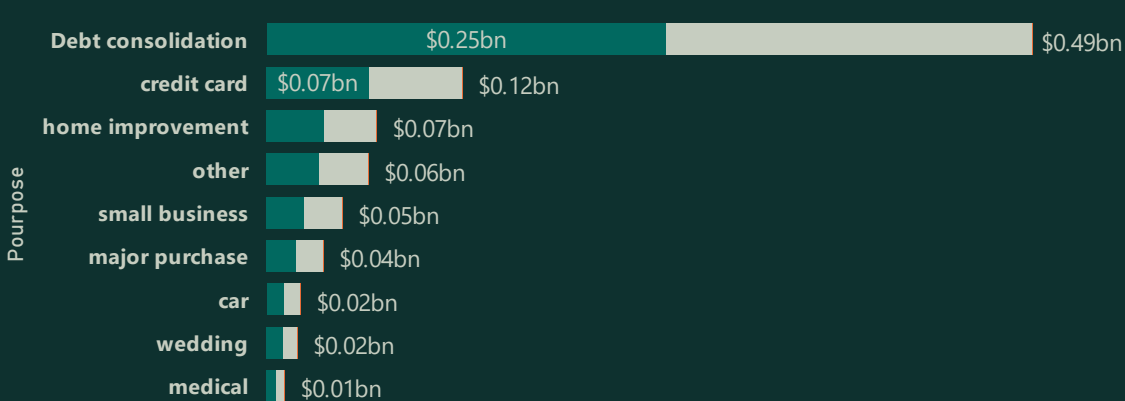
Average DTI

13.3%

MTD MoM


13.7% 2.7%

Loan Purpose Breakdown



Total Amount Received, Total Funded Amount and Total Loan Applications

Home Ownership Analysis



Employee Length Analysis

● Total Amount Received ● Total Funded Amount ● Total Loan Applications



Loan Term Analysis

Term ● 36 months ● 60 months

