

Units Sold  
0.26M

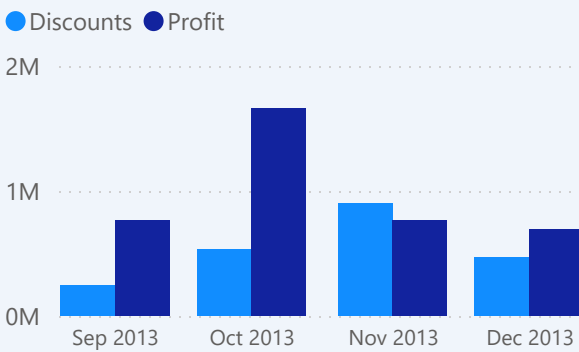
Rvenue  
26.42M

# Financial Dashboard

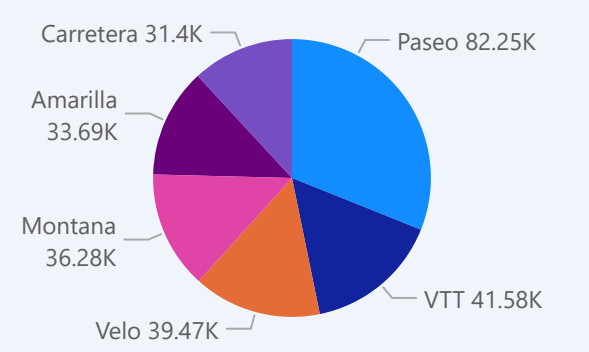
Profit  
3.9M

Profit Margin  
28.0%

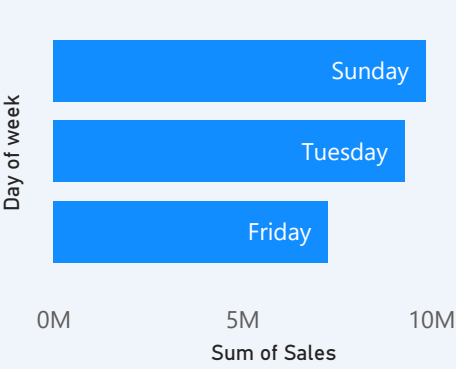
Discounts and Profit by Month



Units sold by Products

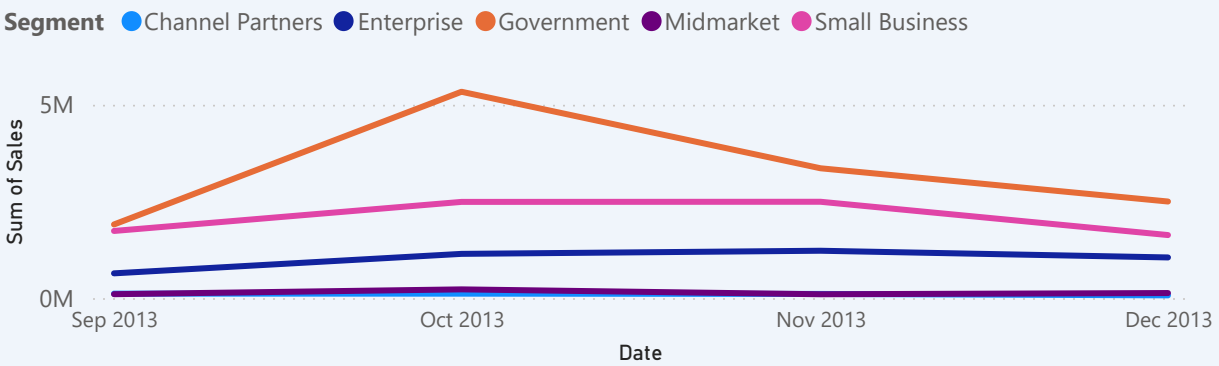


Sales by Day of week

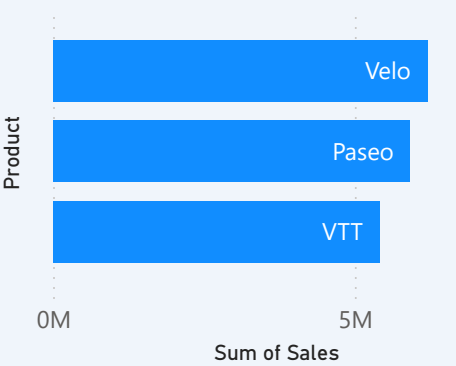


Segment	Sales	Profit	Margin
Government	13.09M	2.89M	29.6%
Small Business	8.34M	0.74M	9.7%
Enterprise	4.05M	-0.19M	-3.0%
Midmarket	0.55M	0.15M	27.8%
Channel Partners	0.40M	0.29M	72.9%
Total	26.42M	3.88M	28.0%

Sales Growth by Segment



Top 3 Products by Sales



## Amarilla

**1,53,005.76**  
Average of Sales

**1,19,007.96**  
Average of COGS

**33,997.81**  
Average of Profit

## Carretera

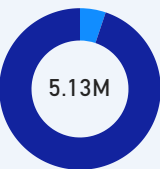
**61,168.08**  
Average of Sales

**59,482.48**  
Average of COGS

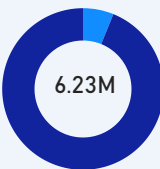
Canada Sales



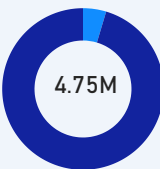
France Sales



Germany Sales



Mexico Sales



USA Sales



Qtr 1

Qtr 2

Qtr 3

Qtr 4

Select Year

2013

Select Segment

All