



Overall



Vehicle Type



Revenue



Cancellation



Ratings

Date

01-07-2024



19-07-2024



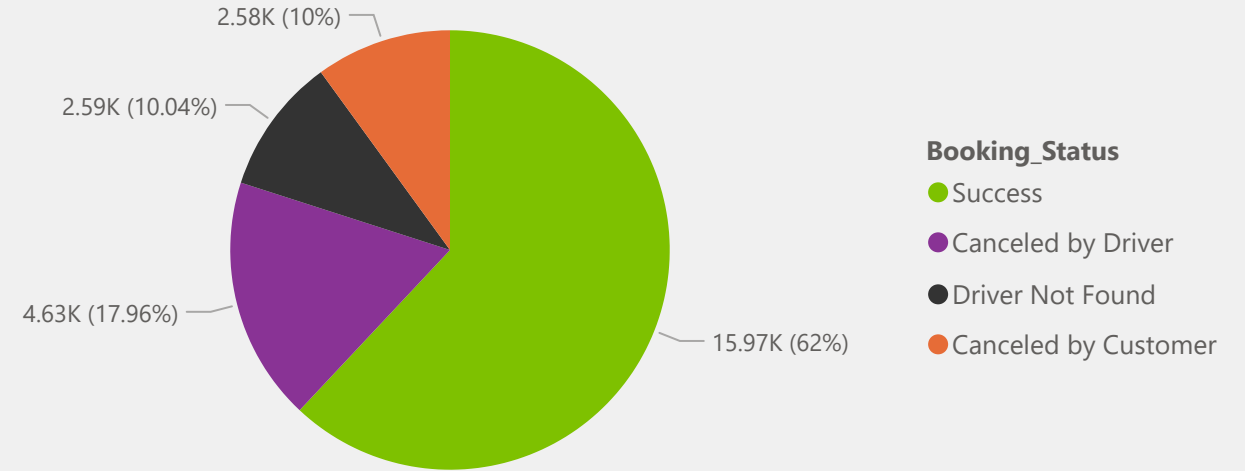
Total Bookings

25752

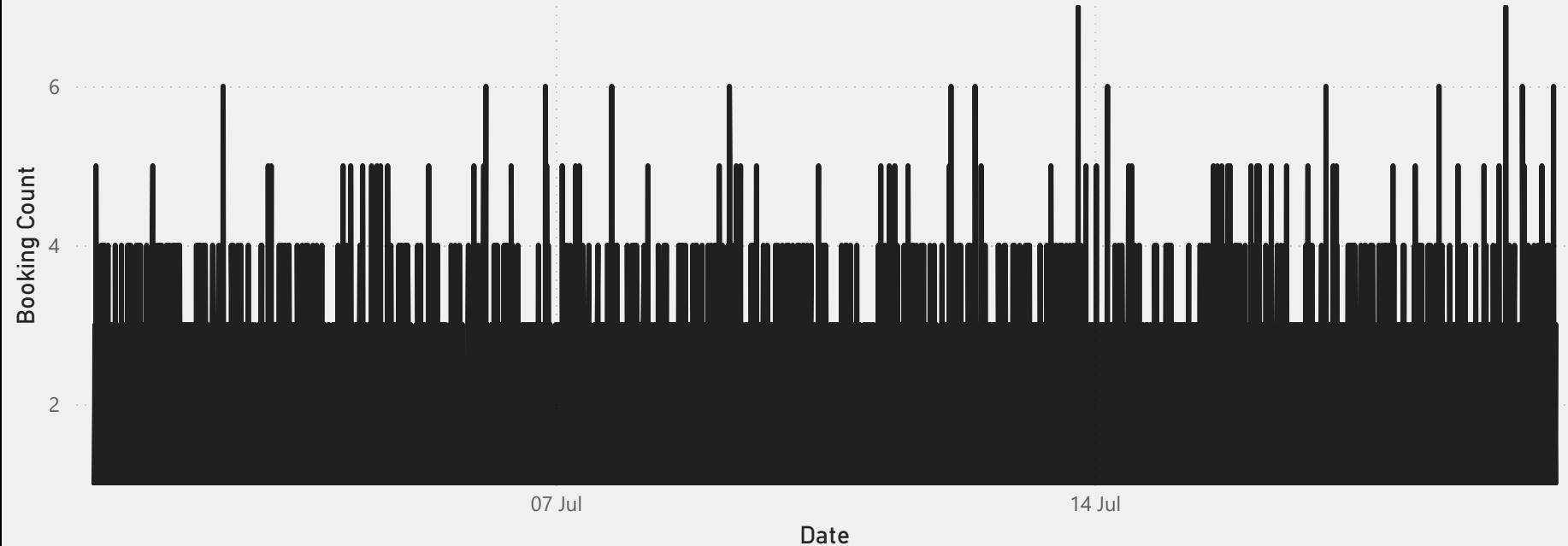
Total Booking Value

9M

Booking Status Breakdown



Ride Volume Over Time





Overall



Vehicle Type



Revenue



Cancellation



Ratings

01-07-2024



19-07-2024



Vehicle Type	Total Booking Value	Success Booking Value	Avg. Distance Travelled	Total Distance Travelled
 Prime Sedan	4.00M	1.24M	24.66	56K
 Prime SUV	4.01M	1.25M	25.04	57K
 Prime Plus	2.00M	1.24M	24.79	56K
 Mini	3.97M	1.21M	24.86	56K
 Auto	3.99M	1.23M	10.02	22K
 Bike	4.09M	1.27M	24.84	58K
 E-Bike	4.04M	1.24M	25.08	58K



Overall



Vehicle Type



Revenue

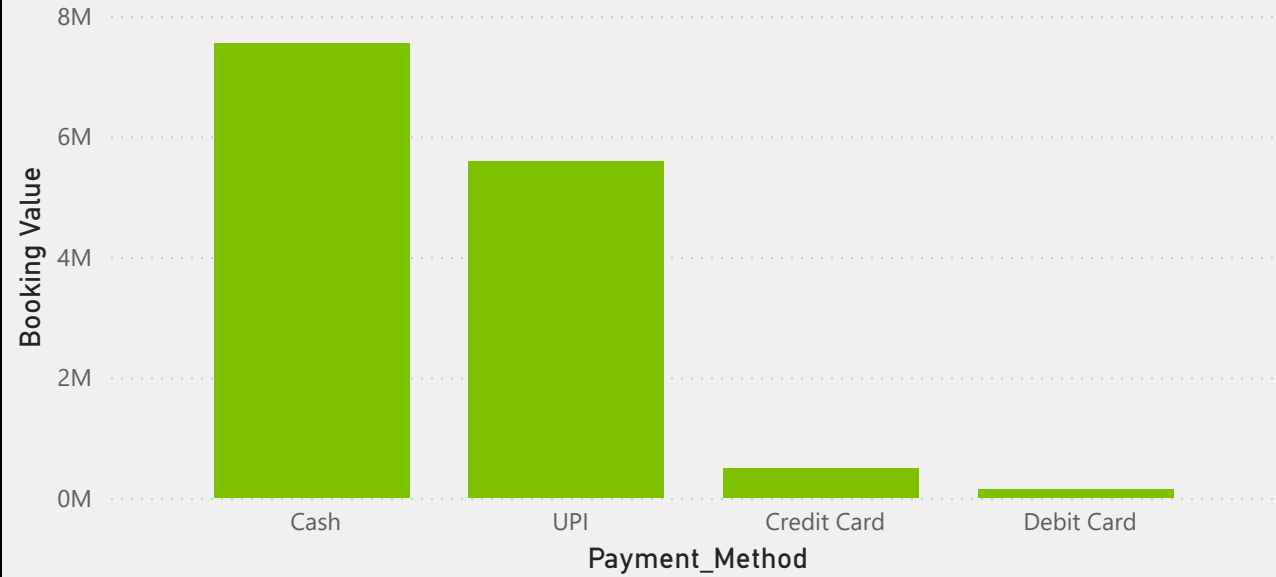


Cancellation



Ratings

Revenue By payment Method



Date

01-07-2024



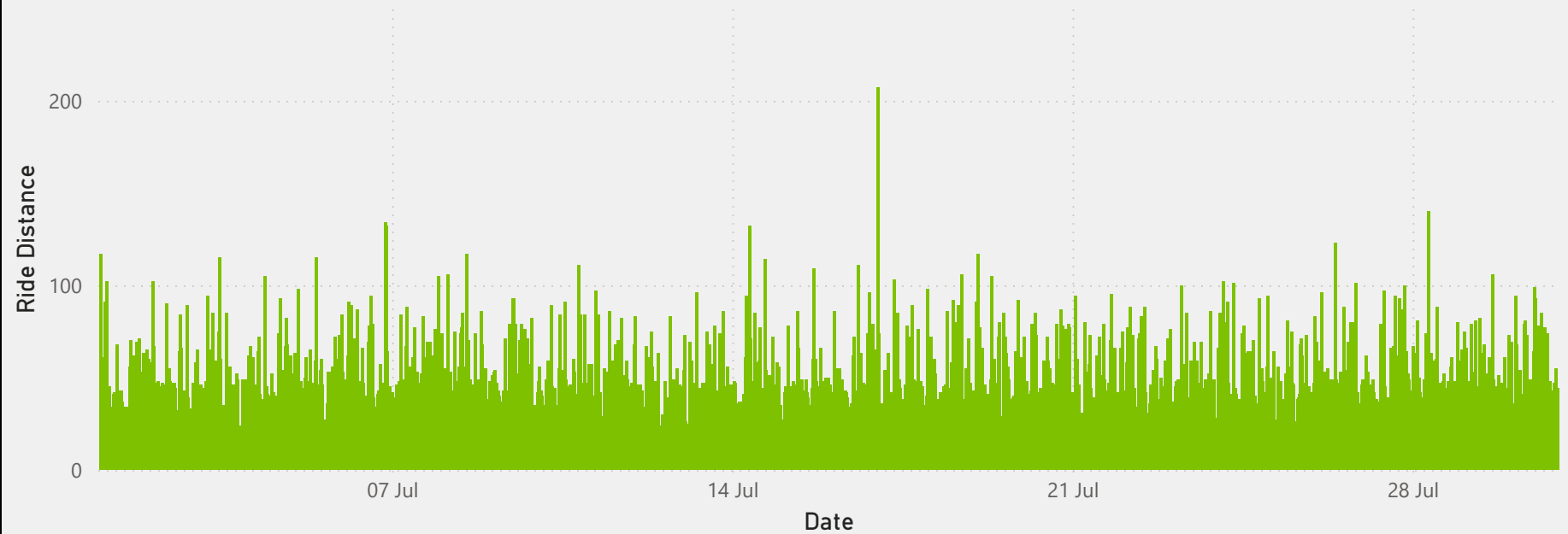
30-07-2024



Top 5 Customers

Customer_ID	Sum of Booking_Value
CID792698	4457
CID219102	3783
CID688426	3760
CID836942	3757
CID159493	3748
Total	19505

Ride Distance Distribution Per Day





Overall



Vehicle Type



Revenue



Cancellation



Ratings

Date

01-07-2024



30-07-2024



Total Bookings

40539

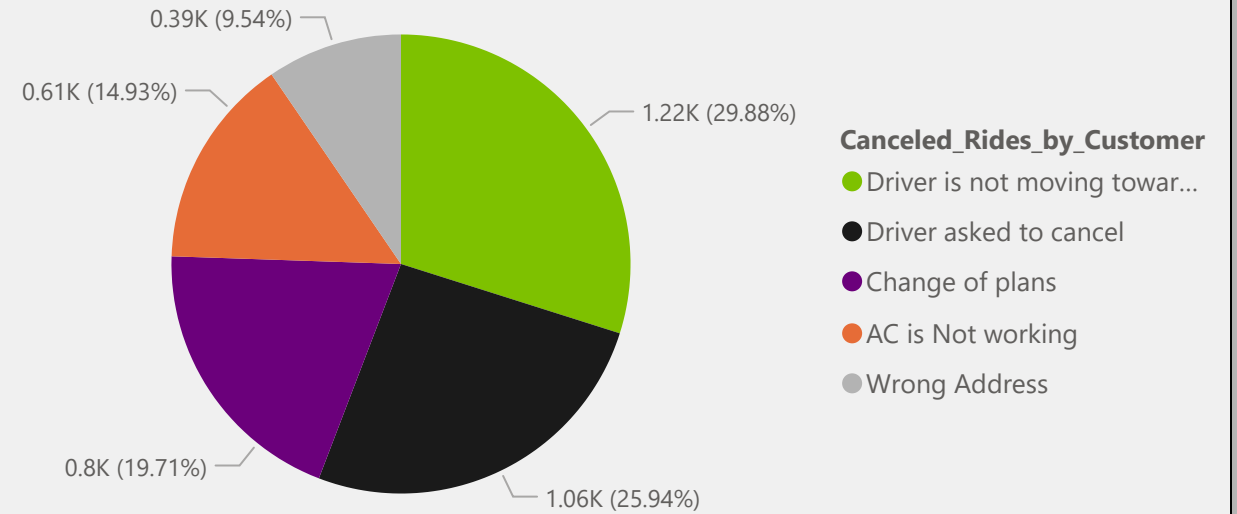
Succeeded Booking

25207

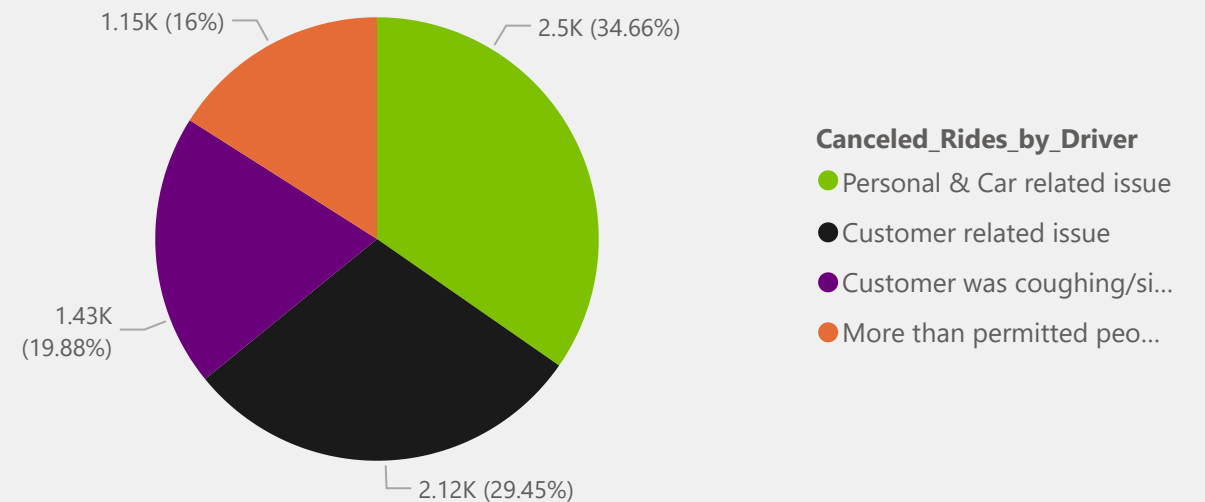
Canceled Booking

11291

Cancelled Rides By Customer



Cancelled Rides By Driver





Overall



Vehicle Type



Revenue



Cancellation



Ratings

Date

01-07-2024



30-07-2024



Driver Ratings

Prime Sedan	Prime SUV	Prime Plus	Mini	Auto	Bike	E-Bike
4.00	4.01	4.01	3.99	3.99	3.98	4.02

Customer Ratings

Prime Sedan	Prime SUV	Prime Plus	Mini	Auto	Bike	E-Bike
3.99	3.99	4.00	4.01	4.00	3.98	3.99