



Team 1 and 14

2) Image base story writing




Take a look at the given pictures and write a story with a Title and Heading in your grammar notebook.

Team 2 and 15



Team 3 and 16



Team 4 and 17




Team 5 and 18



Team 6 and 19

SECTION A (10 marks)



sawing	trunk	woman	crying	sweeping
leaves	rake	helping	clean	car

Team 7 and 20


DOG WALK




CCSS

W.3.3.a Establish a situation and introduce a narrator and/or characters; organize an event sequence that unfolds naturally. Also W.3.3.b, W.3.3.d; W.4.3.a, W.4.3.b, W.4.3.e; W.5.3.a, W.5.3.b, W.5.3.e.

Team 8 and 21



Team 9 and 22



Team 10 and 23



Team 11 and 24



Team 12 and 25



Team 13 and 26

