

credit card transaction report

LOW Med High

Q4 Q3 Q2 Q1

week_start_date

All

Revenue

57M

total interest

7.98M

Amount

46M

Count

667K

Gold

Silver

Blue

Platinum

F

M

card_category	Sum of Revenue	Sum of total_trans_amt	Sum of interest_earned
Platinum	1135608	953314	1,61,629.05
Gold	2533682	2091362	3,84,755.16
Silver	5659109	4647596	8,21,922.98
Blue	47188612	37840749	66,14,172.62
Total	56517011	45533021	79,82,479.81

Revenue by expenditure type

Swipe

36M

Chip

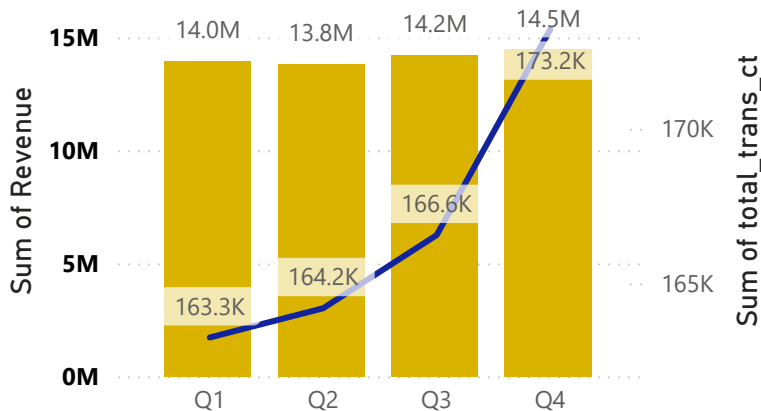
17M

Online

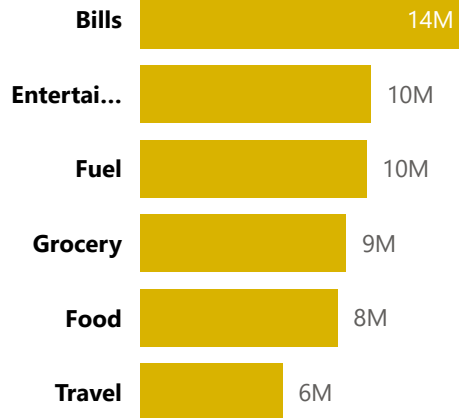
4M

Sum of Revenue and Sum of total_trans_ct by qtr

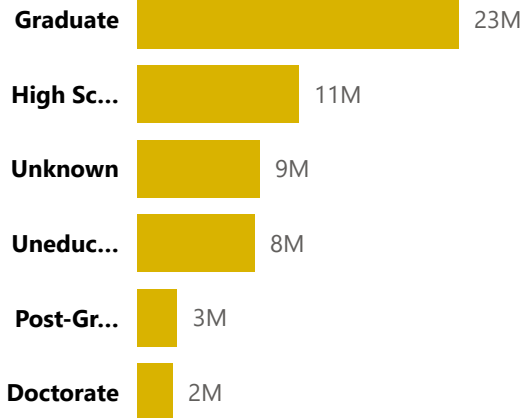
Sum of Revenue Sum of total_trans_ct



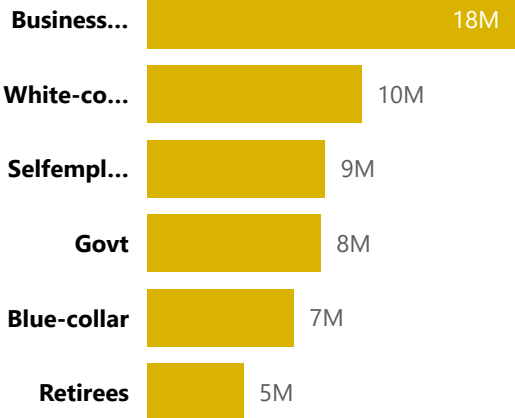
Revenue by expenditure type



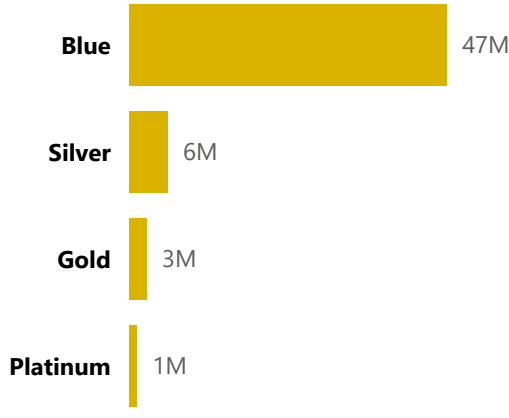
Revenue by expenditure type



Revenue by Customer job



Revenue by card category



credit card customer report

Revenue

57M

total interest

7.98M

income

588M

Css

3.19

Q4

Q3

Q2

Q1

Gold

Silver

Blue

Platinum

week_start_date

All

M

F

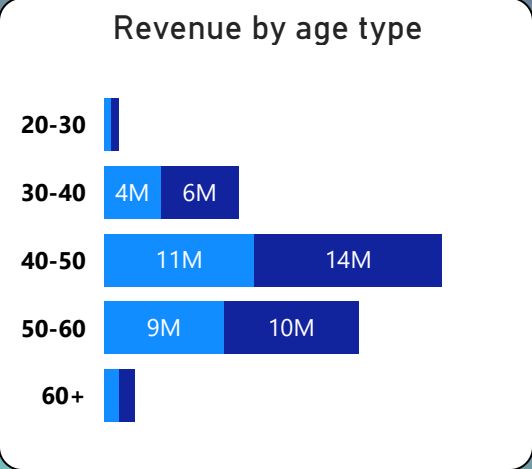
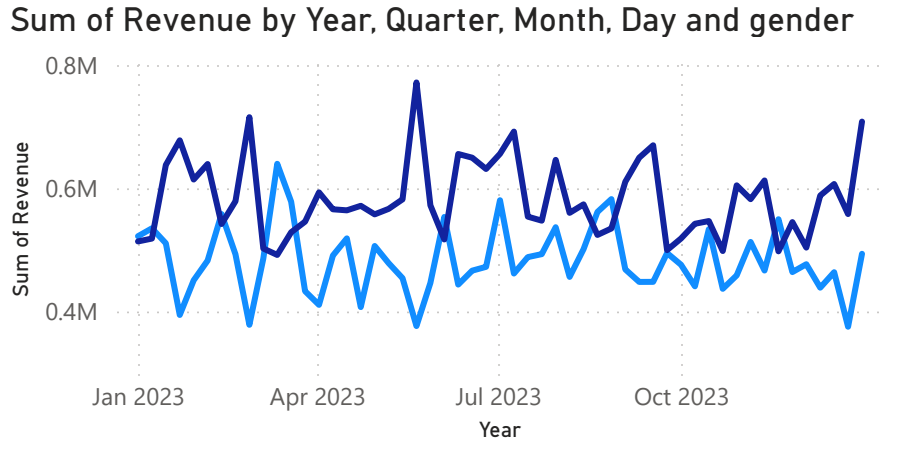
31M

26M

Swipe

Online

Chip



customer_job	Sum of Revenue	Sum of interest_earned	Sum of income
Businessman	17697472	25,84,604.01	190350431
White-collar	10283124	14,64,690.92	105618475
Selfemployeed	8542826	11,41,510.40	77659931
Govt	8335534	11,82,230.84	90834727
Blue-collar	7040606	9,67,751.42	73516911
Retirees	4617448	6,41,692.22	49619308
Total	56517011	79,82,479.81	587599783

