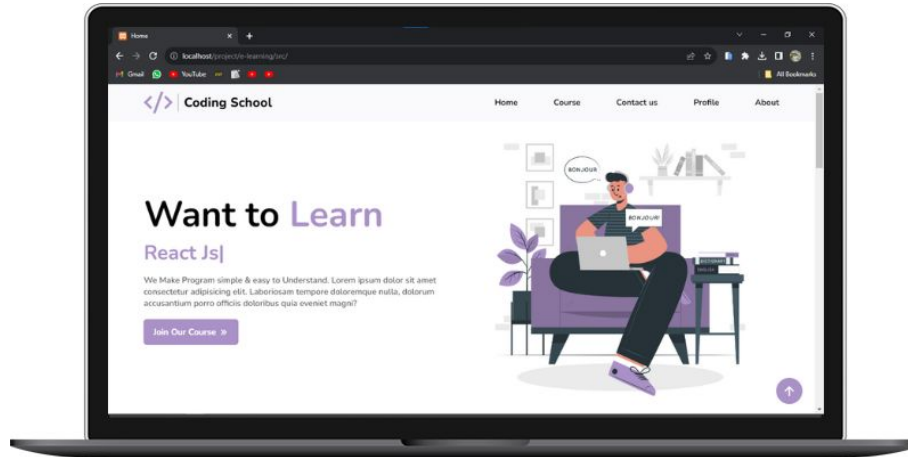




Shri Shambhubhai V. Patel College of Computer Science and Business Management

Presentation an E-Learning Website

Coding School



Guided By
Prof. Chandni Patel

Submitted By
Virani Darshan Vinubhai

Introduction

- Today I'm excited to introduce you to our innovative e-learning website.
- Online education and training platforms that offer convenience, flexibility, and personalised learning experiences.
- E-learning websites can use a variety of multimedia elements, such as videos, animations, and simulations, to create an engaging and interactive learning experience.
- E-learning websites can be easily scaled to meet the needs of a large number of learners. This is because e-learning websites do not have the same physical limitations as traditional classrooms.

Information

- I have created a simple website using HTML, CSS, JavaScript, PHP, and MySQL. This website provides a simple and user-friendly interface.
- This website has proper validation in its forms to ensure that users cannot submit incorrect information when signing up.
- This website provides an email recovery facility. Students can change their passwords using this feature.

Project Profile

Modul Name	Description
Project Type	E-Learning
Project Name	Coding School
Frontend	HTML, CSS and JavaScript
Backend	PHP and Mysql
Project Duration	1 and ½ Month
Internal Guide	Prof. Chandni Patel
Submitted To	Shri Shambhubhai V. Patel College of Computer Science & Business Management, Surat.
Submitted By	Virani Darshan Vinubhai

Objectives

- To provide learners with access to high-quality educational content. This may include video, Course Materials.
- To reduce the average time it takes for learners to complete their courses.
- To help students improve their scores on standardised tests.
- To prepare students for careers, we provide them with access to high-quality college-level courses available for free.

Future Enhancement

- Initiate a live session for study communication between teachers and students.
- Develop an admin panel that allows teachers to upload their course videos and schedule live sessions.
- Implement a question booth where students can ask questions directly to teachers, fostering a collaborative environment for resolving queries and enhancing the learning experience.

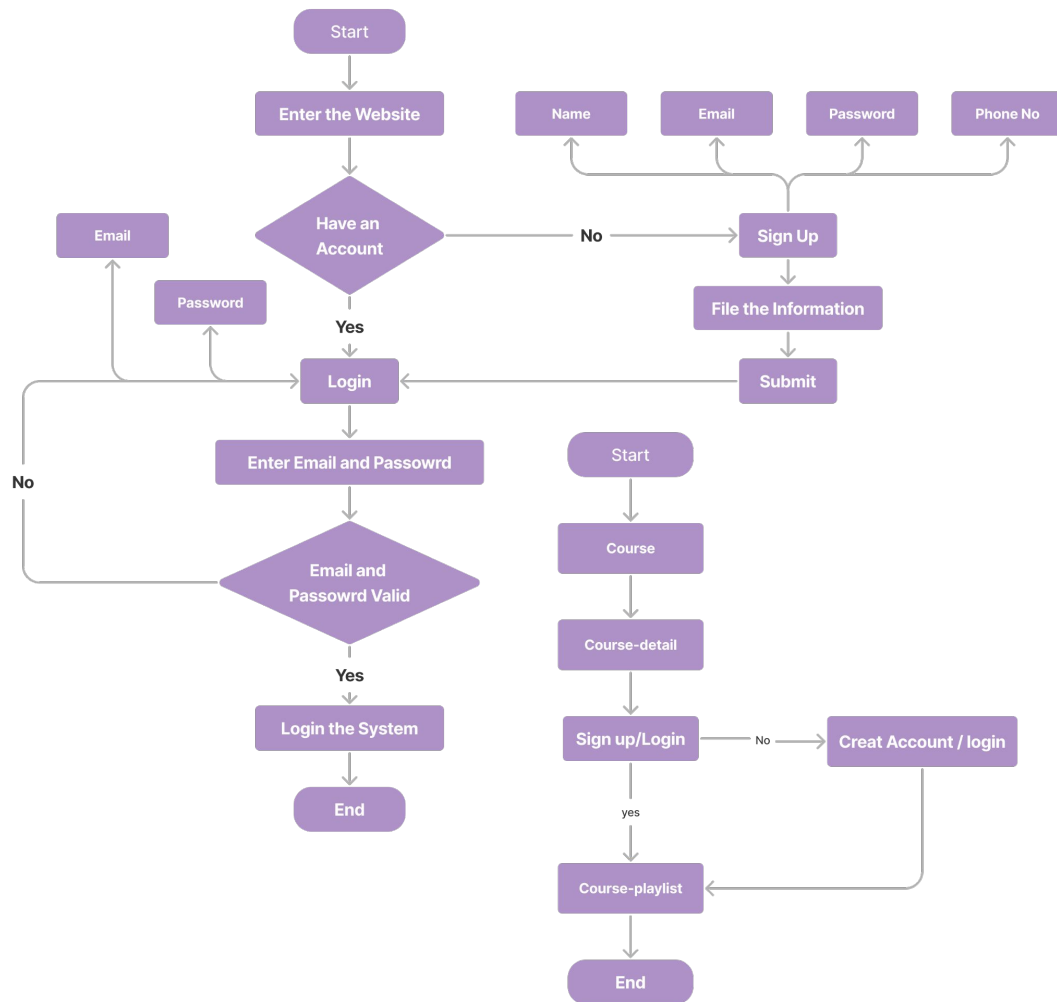
Advantages

- Convenient, flexible, and engaging way to learn at your own pace, anytime, anywhere.
- Personalised learning experience with immediate assessment and feedback.
- Availability for free aims to provide high-quality education to a large number of learners.

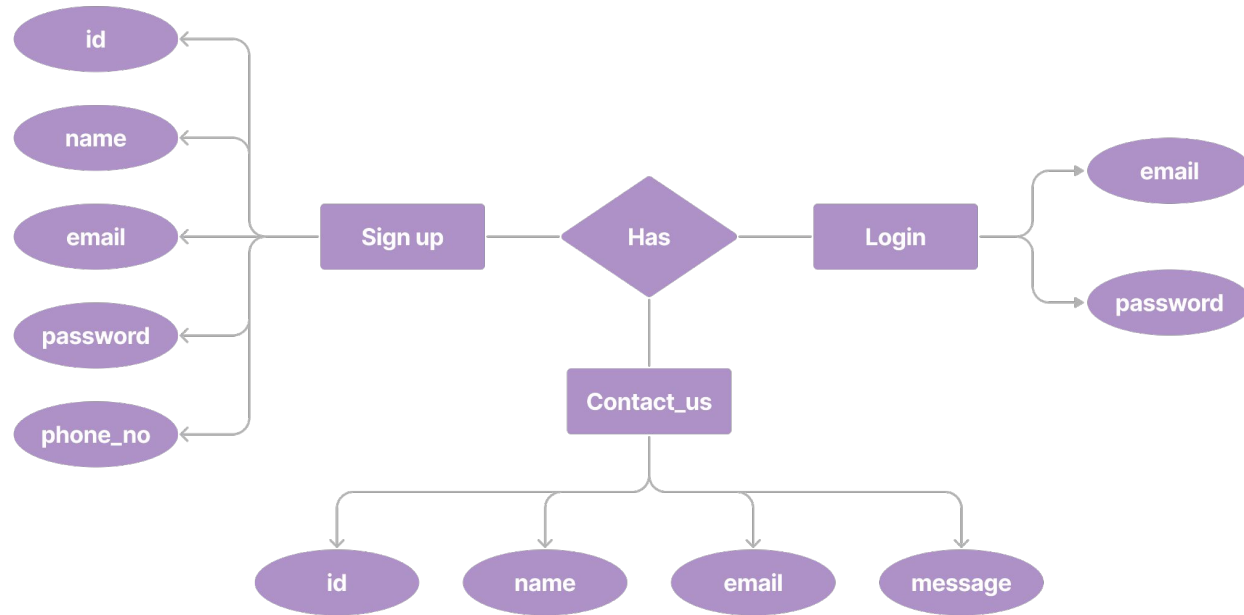
Disadvantages

- E-learning websites require learners to be self-disciplined and motivated. This can be a challenge for some learners, especially those who are new to e-learning.
- E-learning websites can lack the personal touch of face-to-face instruction. This can be a disadvantage for learners who need more support or who prefer to learn in a social setting.
- E-learning websites can be susceptible to technical difficulties, such as internet outages or software glitches. This can disrupt the learning process and make it difficult for learners to complete their courses.

Flowchart



ER-Diagram



Elements of a Website

- Home Page
- Course Page
- Course Detail
- Course Playlist
- Contact Us
- Signup
- Login
- Update Profile
- Recover Email
- Reset Password
- Delete Profile
- About Us

Home Page

Want to Learn NodeJs|

We Make Program simple & easy to Understand. Lorem ipsum dolor sit amet consectetur adipisicing elit. Laboriosam tempore doloremque nulla, dolorum accusantium porro officiis doloribus quia eveniet magni?

Join Our Course »



Signup Form



Coding School

Create Your Account

Let's kick things off by getting to know our school better

Name

Darshan Virani

Email

darshanvirani21@gmail.com

Password

••••••••

Phone No

9638527415

Sign up

Already have an account? Log in



Ui/UX Course

1000+ Students Enrolled

Login Form



Coding School

Welcome back

Welcome back ! Please Enter your details

Email

darshanvirani21@gmail.com

Password

••••••••

Log in

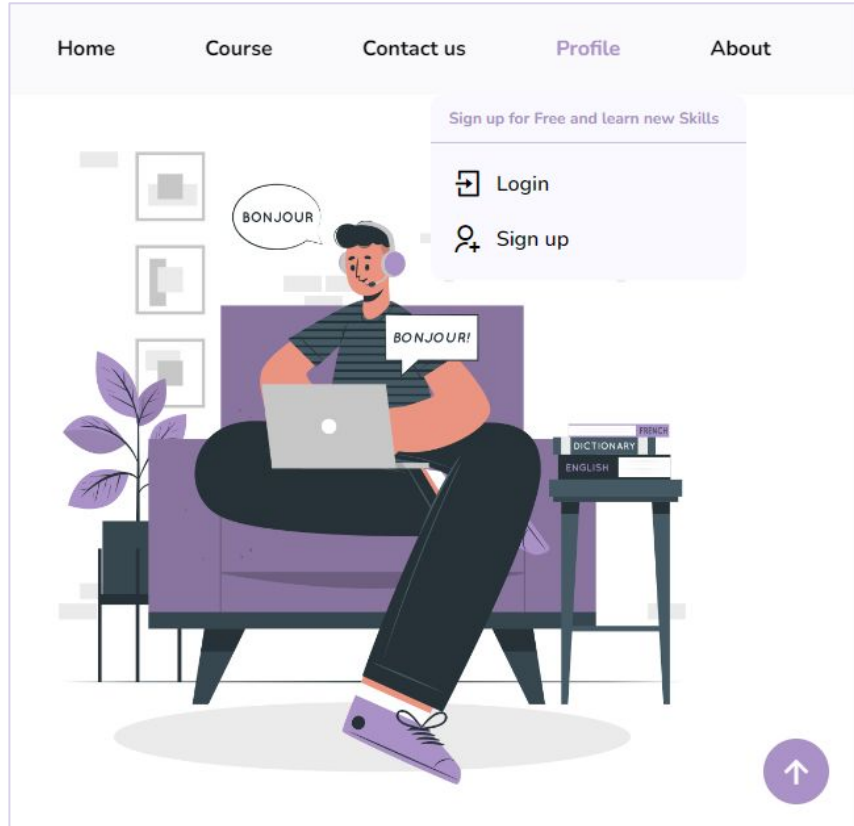
Don't have an account? [Sign up for free](#) [Forget Password](#)



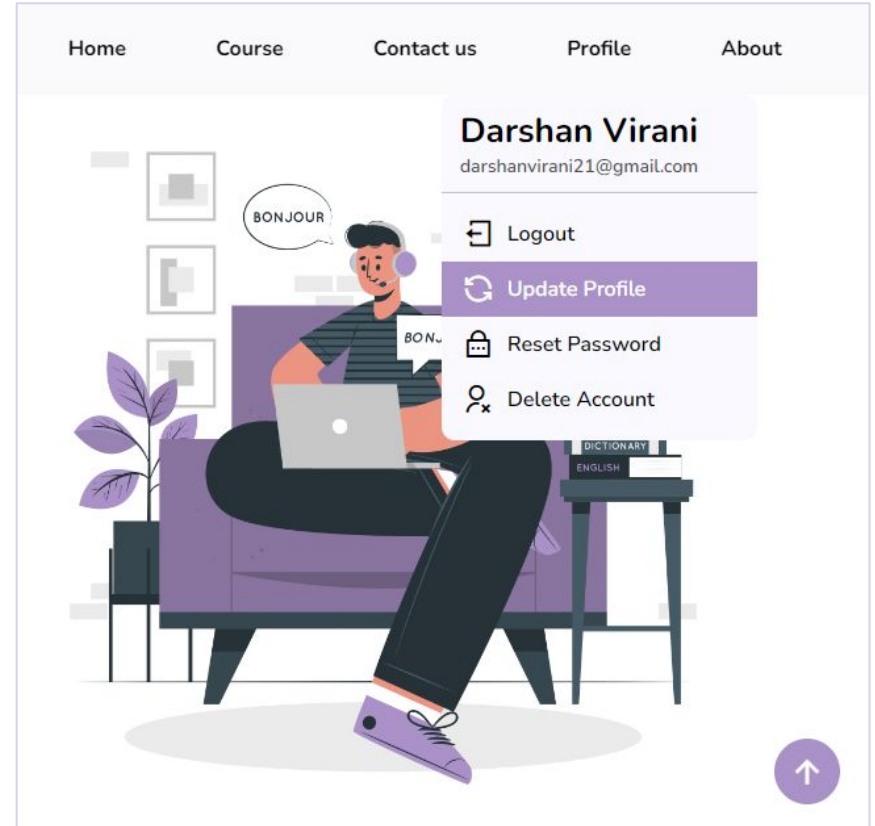
Ui/UX Course

1000+ Students Enrolled

Befor Login



After Login



Update Profile



Coding School

Update Profile

Let's Update you personal detail and Secure profile

Name

Darshan Virani

Email

darshanvirani21@gmail.com

Phone No

9638527415

Update Profile



Recover Email

</> | Coding School

Recover Email

Let's Recover you email and change password

Email

darshanvirani21@gmail.com

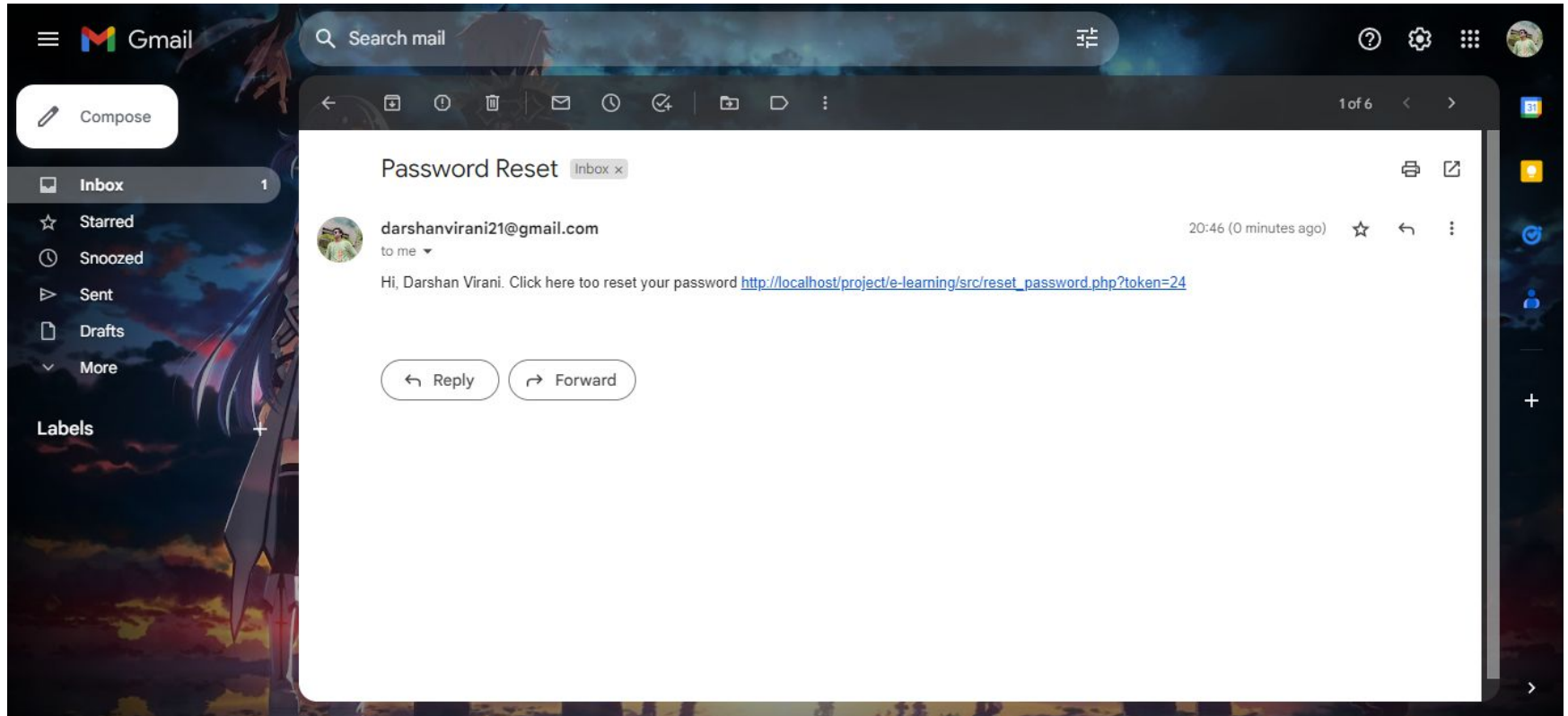
Send Mail



Ui/UX Course

1000+ Students Enrolled

Email



Reset Password



Coding School


Reset Password

Let's Reset your Password and Secure profile

New Password

Confirm Password

Reset Password



Contact Us



Coding School

Send Message

Let's Send message to solve you question

Your Name

Darshan Virani

Email

darshanvirani21@gmail.com

Message

This is Message...

Send Message

Contact Information

Lorem ipsum, dolor sit amet consectetur adipisicing elit. At, totam. Recusandae impedit repudiandae vero voluptatum nostrum est dolores pariatur! Odit harum consectetur unde sunt exercitationem fuga nam at quibusdam molestiae.



+91 98346 75678



codingschool@gmail.com



Lorem ipsum dolor sit amet.



Course



Coding School

Home

Course

Contact us

Profile

About



Python Course for Beginners

You Can Learn Python course basic to advance topics. This course For beginners and Python programing language is simple and easy.

- Code with herry
- Recorded Video | Self Placed
- College Student & Working Professional

Enroll Now >>



Full Stack Web Development

Learn MERN stack: MongoDB, Express.js, React.js, Node.js. Build dynamic web apps. Gain hands-on full-stack skills.

- Other 3 Faculty
- Recorded Video | Self Placed
- College Student & Working Professional

Enroll Now >>



JavaScript Course

Learn Ultimate JavaScript course Zero to Hero. You can Build Real time Project. This Course to you Learn Javascript basic to advance.

- Code With Herry
- Recorded Video | Self Placed
- College Student & Working Professional

Enroll Now >>



Course Detail

Python Course for Beginner

Unlock the power of Python with our comprehensive e-learning course. This hands-on program will teach you the fundamentals of Python, from variables and loops to data structures and functions. Whether you're looking to kickstart a programming career or simply want to automate tasks, our course will equip you with the skills you need. Enroll today and start your Python journey with us.

Join Our Course »



Courses Overview

- ✓ Introduction Programming and Python
- ✓ Modules, Comments & Pip
- ✓ Comment, escape Sequences, String
- ✓ Practice Set 1
- ✓ Lists & Tuples
- ✓ Variable and Data Types
- ✓ User Inputs and Operator
- ✓ If...Else Conditional Statement and Switch case
- ✓ Loops in Python
- ✓ Break and Continue
- ✓ Practice Set 2
- ✓ Functions & Recursion
- ✓ Set Method In Python
- ✓ Object Oriented Programming
- ✓ Inheritance
- ✓ Dictionaries and Diction Method
- ✓ Practice Set 3
- ✓ Snake, Water, Gun Game

Lorem ipsum dolor sit, amet consectetur adipisicing elit. Laborum libero reprehenderit ad blanditis dolorem vel esse numquam labore voluptate enim

Information

Home
Course
Contact Us
About Us
SignUp
Login

Social Media

Instagram
Facebook
LinkedIn
Discord



Course Playlist



Coding School

Home

Course

Contact us

Profile

About



Comment, escape Sequences, String

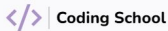
Strings in python are surrounded by either single quotation marks, or double quotation marks. 'hello' is the same as 'hello'.

Python language for Begginer

10 Lessons 5h 20m 40s

- ▶ 1. Introduction Programing and Python
11:49
- ▶ 2. Modules, Comments & Pip
07:23
- || 3. Comment, escape Sequences, String
05:18
- ▶ 4. Prectice Set 1
08:10
- ▶ 5. Lists & Tuples
07:23
- ▶ 6. Variable and Data Types
11:49
- ▶ 7. User Inputs and Opearator
07:23
- ▶ 8. If...Else Conditional Statement and Switch case
05:18

About Us

[Home](#)

Course

Contact us

Profile

About

Learn what matter : Game Changer

Lorem ipsum dolor sit amet, consectetur adipiscing elit. Eaque ipsam molestias assumenda officia culpa, dolorum sequi nulla magni vel quas deleniti quidem aspernatur repellat! Enim nesciunt aliquam culpa, perspiciatis consequuntur, in odio dolore molestias at magnam deserunt. Cumque libero voluptas ratione ad alias eorum, et, in vel, unde quod nihil.



Easy to Understand and Simplified

Lorem, ipsum dolor sit amet consectetur adipiscing elit. Tenetur, expedita Lorem ipsum, dolor sit amet consectetur adipiscing elit. Illum eligendi exercitationem quia cum, modi consectetur nisi nemo placeat at dolores nihil labore veniam quae itaque quod qui. Illum, similique adipisci. Ducimus voluptatem molestias excepturi eius. Soluta fuga vero aut nihil?



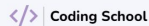
Learn Any Language the Easy Way

Lorem, ipsum dolor sit amet consectetur adipisicing elit. Lorem ipsum dolor sit
 amet consectetur adipisicing elit. Tenetur, expedita Lorem ipsum, dolor sit amet
 consectetur adipisicing elit. Illum eligendi exercitationem quia cum, modi
 consectetur nisi nemo placeat at dolores nihil labore veniam quae itaque quod qui.
 Illum, similique adipisci. Ducimus voluptatem molestias excepturi eius. Soluta fuga
 vero aut nihil?



Easy to Understand and Simplified

Lorem, ipsum dolor sit amet consectetur adipiscing elit. Lorem ipsum dolor sit amet consectetur adipiscing elit. Tenetur, expedita Lorem ipsum, dolor sit amet consectetur adipiscing elit. Illum eligendi exercitationem quia cum, modi consectetur nisi nemo placeat at dolores nihil labore veniam quae itaque quod qui. Illum, similique adipisci. Ducimus voluptatem molestias excepturi eius. Soluta fuga vero aut nihil?



Lorem ipsum dolor sit, amet consectetur adipisicing elit.
 Laborum libero reprehenderit ad blanditiis dolorem vel
 esse numquam labore voluptate enim

Information

- Home
- Course
- Contact Us
- About Us
- SignUp
- Login

Social Media

- Instagram
- Facebook
- LinkedIn
- Discord



Delete Account



Account Successfully Deleted

Your account has been successfully deleted, but you can also create a new account.

Ok

Thank You