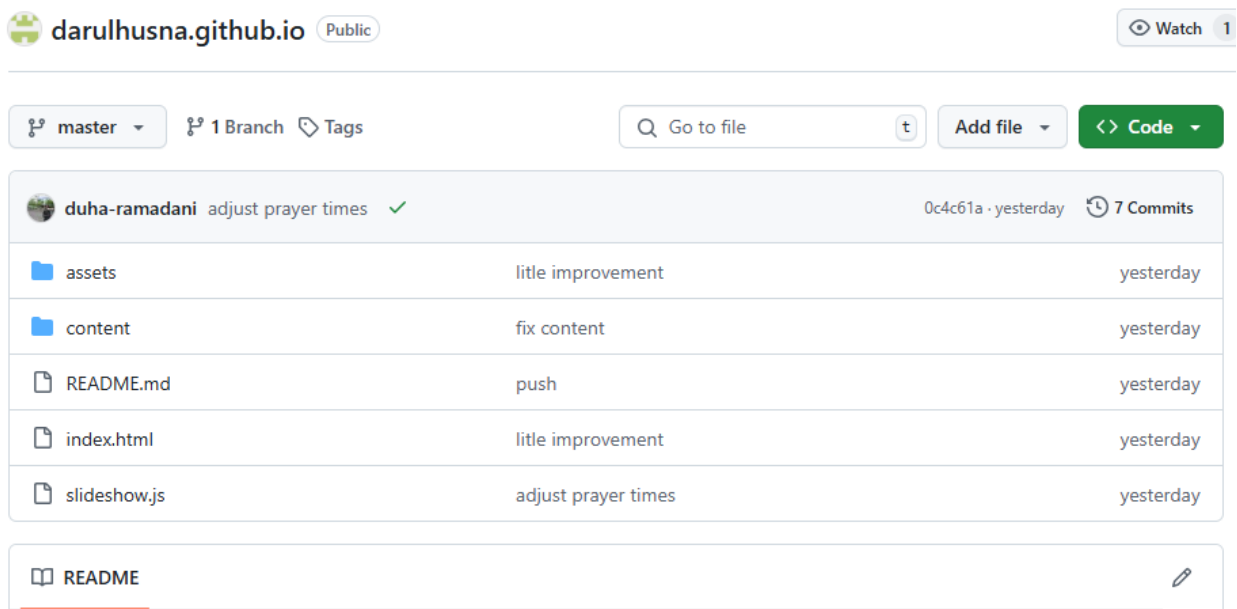


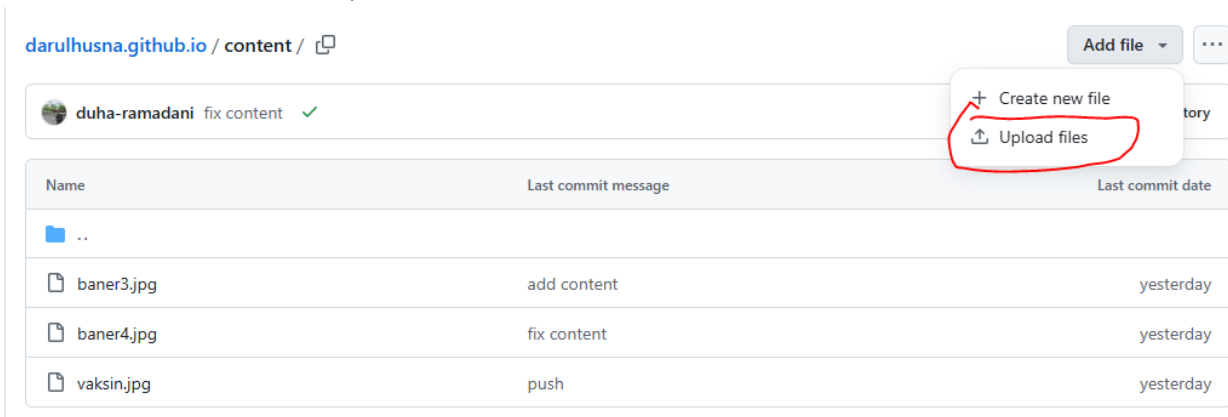
## Cara mengganti konten slideshow darul husna

1. Buka <https://github.com/>
2. Login dengan akun:  
Username: darulhusna  
Password: alhamdulillah148
3. Masukkan kode verifikasi yang dikirim di email [darulhusnamosque@gmail.com](mailto:darulhusnamosque@gmail.com)
4. Buka repository [darulhusna.github.io](https://github.com/darulhusna/darulhusna.github.io)



File	Commit Message	Commit Date
assets	litle improvement	yesterday
content	fix content	yesterday
README.md	push	yesterday
index.html	litle improvement	yesterday
slideshow.js	adjust prayer times	yesterday

5. Masuk ke folder content -> Upload files



Name	Last commit message	Last commit date
..		
baner3.jpg	add content	yesterday
baner4.jpg	fix content	yesterday
vaksin.jpg	push	yesterday

6. Upload file yang ingin ditambahkan -> tulis pesan commit -> klik "Commit changes"

Drag additional files here to add them to your repository  
Or [choose your files](#)

baner5.jpg

**Commit changes**

tambah konten

Add an optional extended description...

☒ Commit directly to the `master` branch.  
☐ Create a new branch for this commit and start a pull request. [Learn more about pull requests.](#)

**Commit changes** Cancel

7. Buka file "slideshow.js"

darulhusna.github.io Public Watch 1

master 1 Branch Tags Go to file Add file Code

duha-ramadani tambah konten 948b7a3 · now 8 Commits

assets	little improvement	yesterday
content	tambah konten	now
README.md	push	yesterday
index.html	little improvement	yesterday
slideshow.js	adjust prayer times	yesterday

README

8. Klik edit this file

darulhusna.github.io / slideshow.js

duha-ramadani adjust prayer times ✓ 0c4c61a · yesterday History

Code Blame 261 lines (218 loc) · 8.23 KB Code 55% faster with GitHub Copilot Raw Copy Download Edit Clone

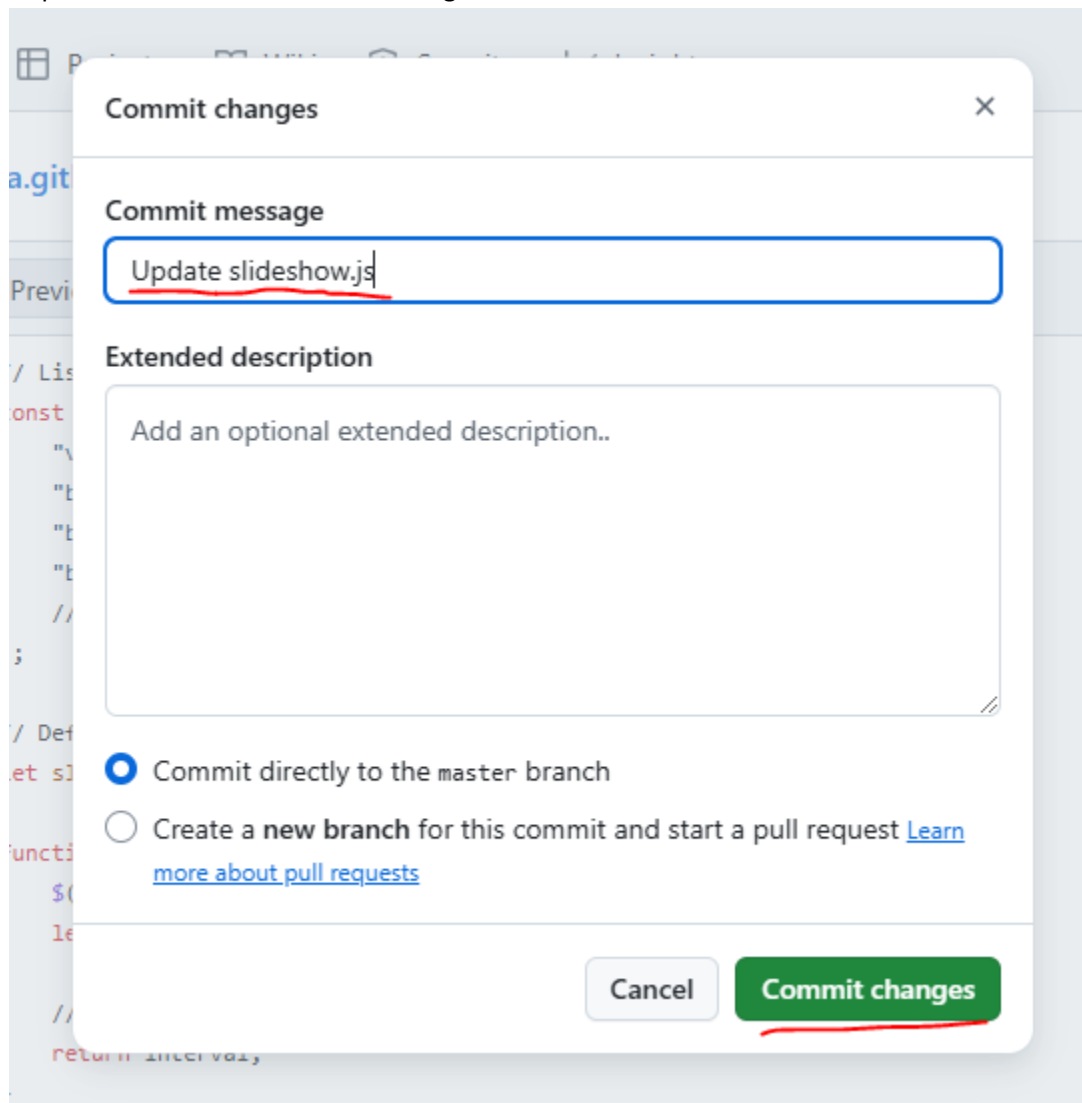
```
1 // List of image filenames
2 const imagelist = [
3   "vaksin.jpg",
4   "baner3.jpg",
5   "baner4.jpg"
6   // Add all your image filenames here
7 ];
8
9 // Define the interval time in milliseconds (e.g., 12000 = 12 seconds)
10 let slideshowInterval = 12000;
11
12 function initializeSlideshow() {
13   $("#slideshow > div:gt(0)").hide();
14   let interval = startSlideshow();
15
16   // Store the interval ID so we can clear it later
17   return interval;
18 }
```

9. Tambahkan nama file yang telah diupload di “imageList”. Untuk mengubah lama durasi tayang edit variable “slideShowInterval”. Lalu Klik “Commit changes”



```
1 // List of image filenames
2 const imageList = [
3   "vaksin.jpg",
4   "baner3.jpg",
5   "baner4.jpg",
6   "baner5.jpg"
7   // Add all your image filenames here
8 ];
9
10 // Define the interval time in milliseconds (e.g., 12000 = 12 seconds)
11 let slideShowInterval = 12000;
12
13 function initializeSlideshow() {
14   $("#slideshow > div:gt(0)").hide();
15   let interval = startSlideshow();
16
17   // Store the interval ID so we can clear it later
18   return interval;
19 }
20
```

10. Isi pesan commit. Klik “Commit changes”



**Commit changes**

**Commit message**

Update slideshow.js

**Extended description**

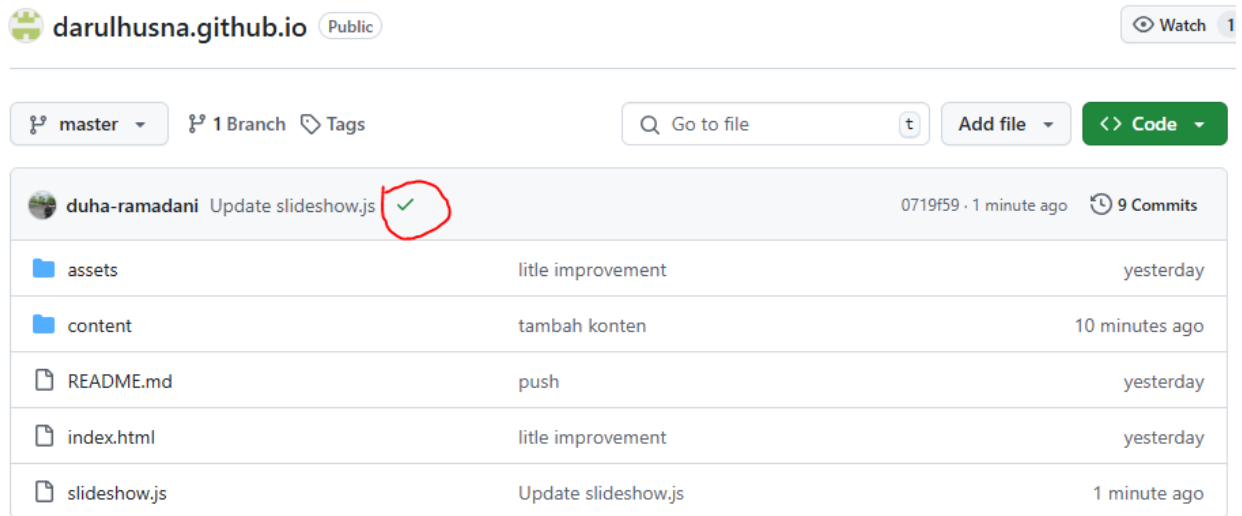
Add an optional extended description..

☒ Commit directly to the master branch

☐ Create a new branch for this commit and start a pull request [Learn more about pull requests](#)

**Commit changes**

11. Kembali ke repository, jika status sudah centang. Lakukan reload halaman <https://darulhusna.github.io/>



darulhusna.github.io Public Watch 1

master 1 Branch Tags Go to file t Add file <> Code

duha-ramadani Update slideshow.js ✓ 0719f59 · 1 minute ago 9 Commits

assets	little improvement	yesterday
content	tambah konten	10 minutes ago
README.md	push	yesterday
index.html	little improvement	yesterday
slideshow.js	Update slideshow.js	1 minute ago

12. Untuk menghapus konten cukup edit slideshow.js -> hapus nama file dari "imageList" -> Commit changes