

HR Data Analytics Dashboard

No. Of Emplo...

1470

Attrition

237

Attrition Rate

16.1%

Avg Age

37

Avg Salary

7K

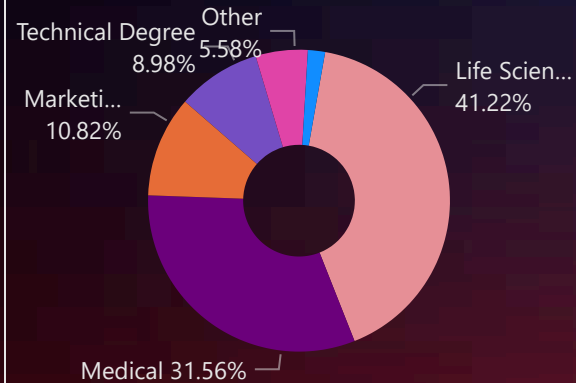
Avg Year

7

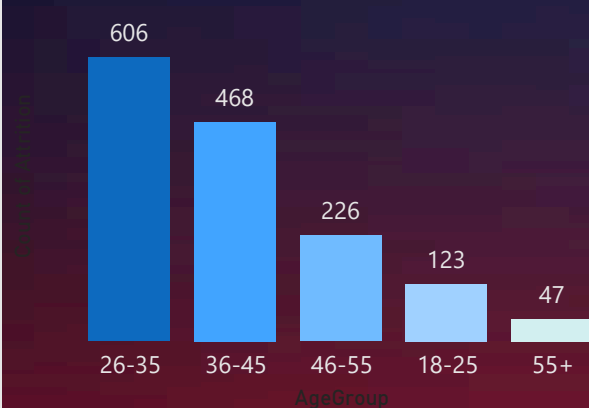
Department

- ☐ Human Resources
- ☐ Research & Development
- ☐ Sales

Attrition By Education

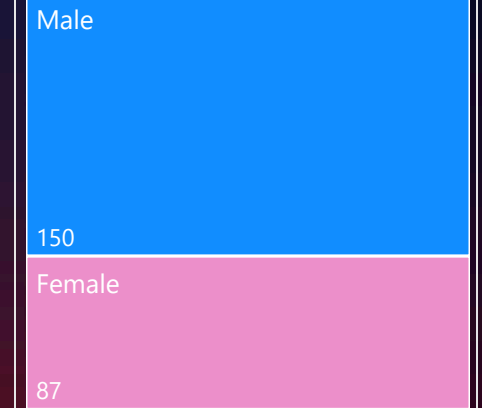


Attrition By Age Group

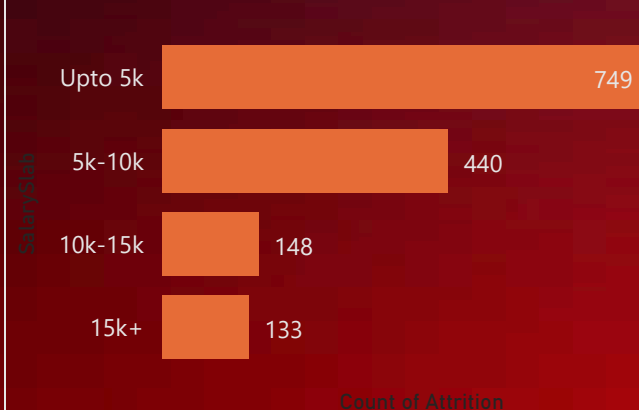


JobRole	1	2	3	4	Total
Sales Representative	7	10	9	7	33
Sales Executive	16	9	18	14	57
Research Scientist	13	10	15	9	47
Research Director	0	1	1	0	2
Manufacturing Director	2	2	4	2	10
Manager	1	2	1	1	5
Laboratory Technician	20	8	21	13	62
Human Resources	5	2	3	2	12
Total	66	46	73	52	237

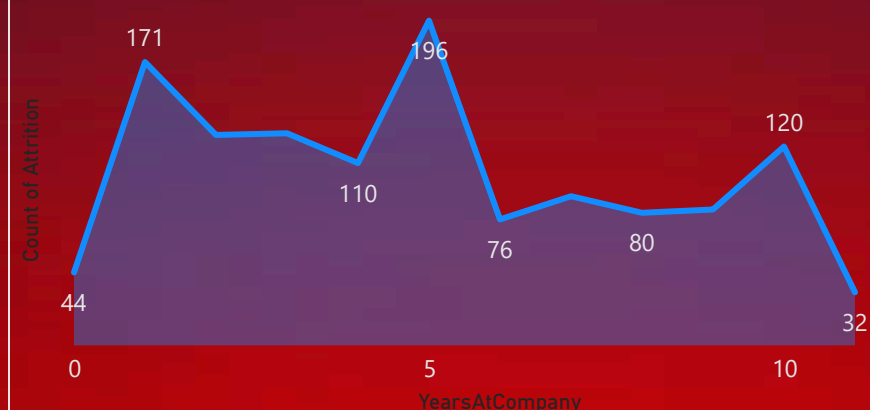
Attrition By Gender



Attrition By Salary Slab



Attrition By Years At Company



Attrition By Job Role

