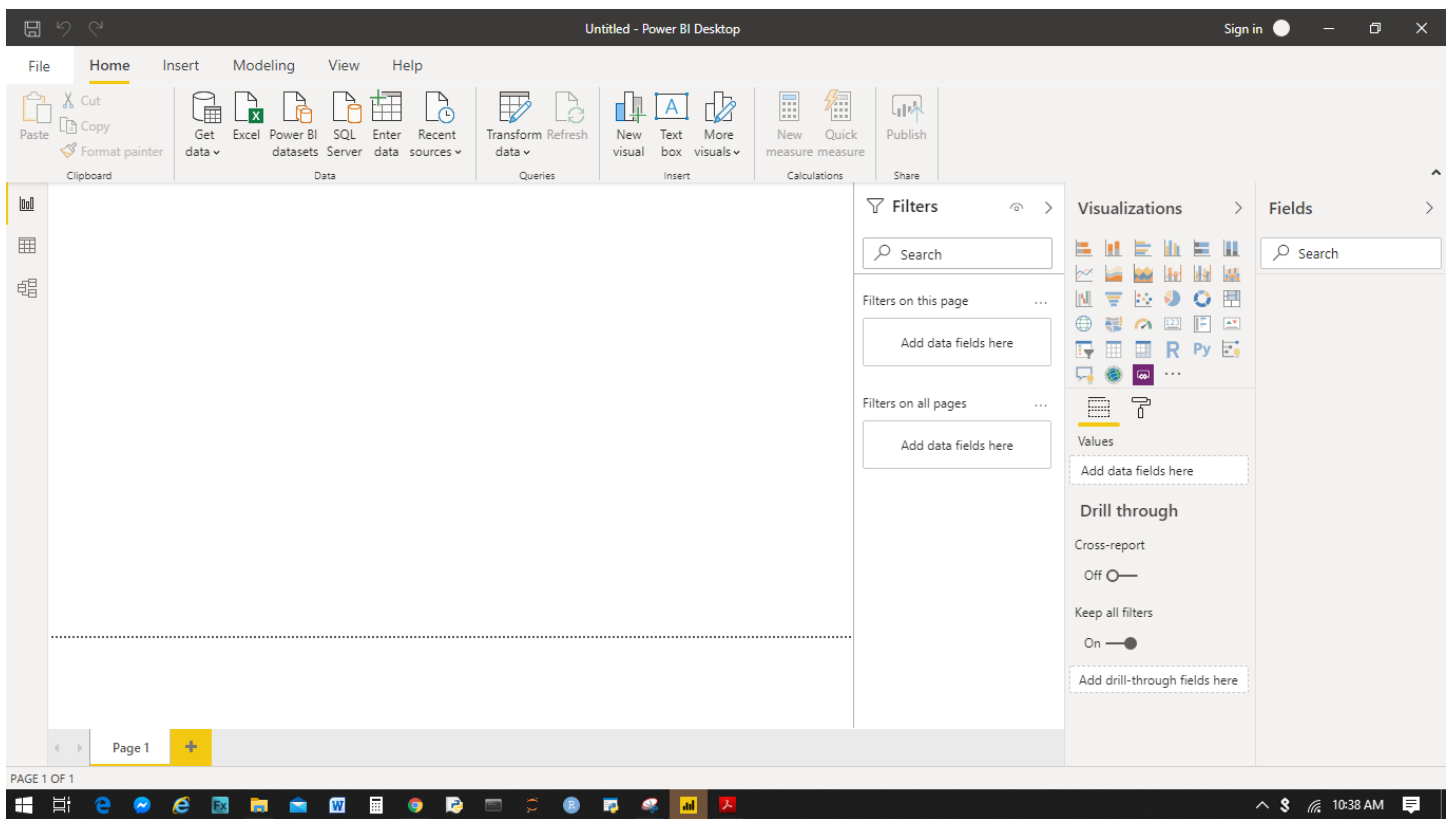
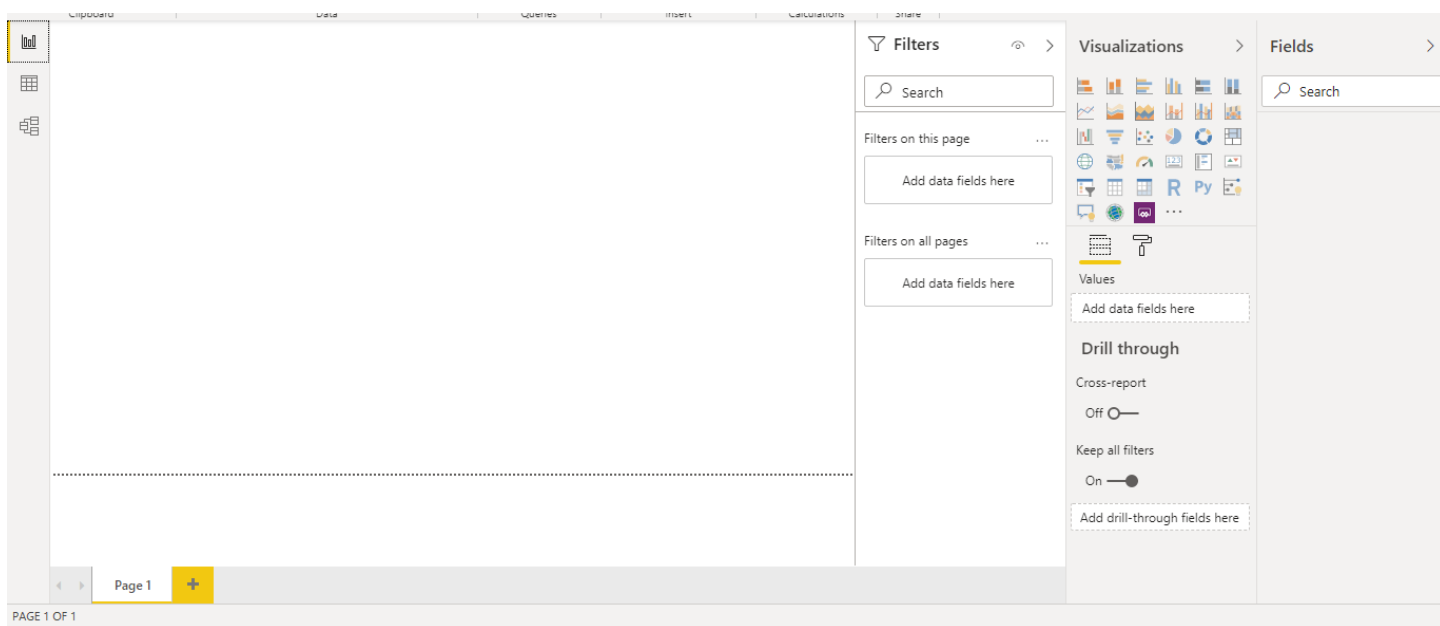


POWER DESKTOP START PAGE



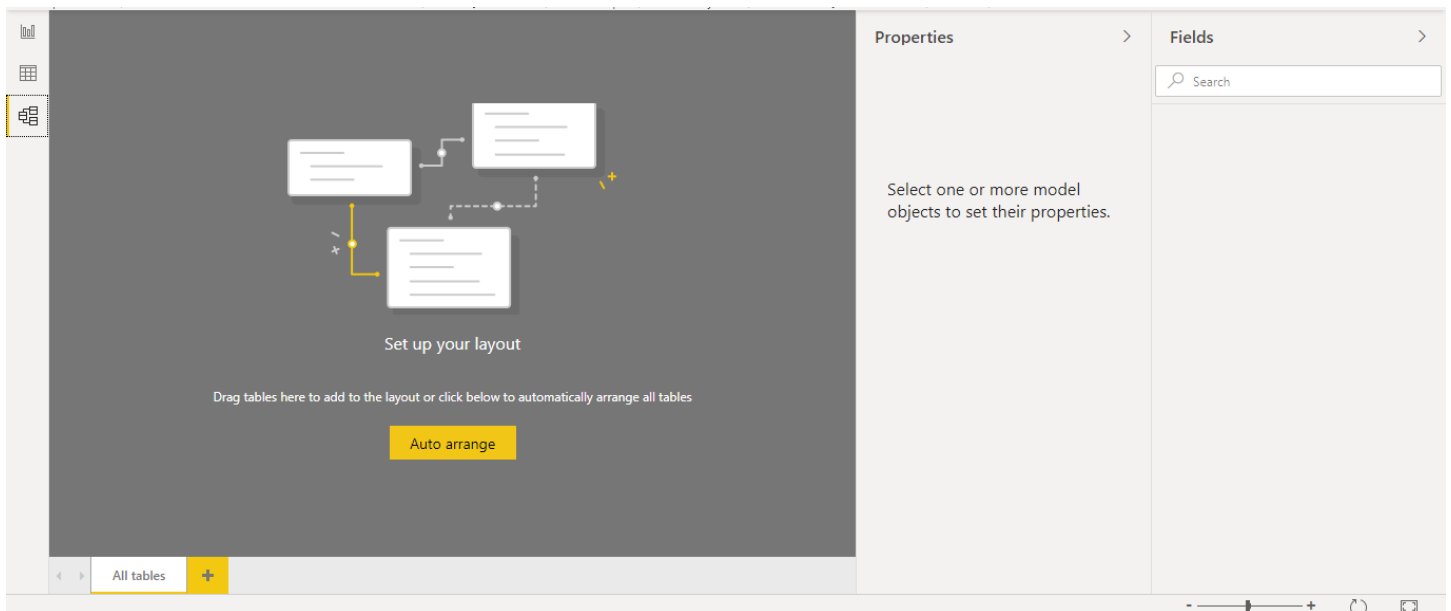
REPORT VIEW



DATA VIEW



MODEL VIEW



POWER QUERY EDITOR

The screenshot displays the Power Query Editor window. The ribbon at the top includes tabs for File, Home, Transform, Add Column, View, Tools, and Help. The Transform tab is active, showing options like Close & Apply, New Source, Recent Sources, Enter Data, Data source settings, Manage Parameters, Refresh Preview, Advanced Editor, Choose Columns, Remove Columns, Keep Rows, Remove Rows, Sort, Split Column, Group By, Data Type: Text, Use First Row as Headers, Replace Values, and Combine.

The main area shows a table with the following data:

	City	State	Employee Name	Salary LPA	Variable
1	Agra[AG1]	Uttar Pradesh	Bonnie Potter	1080000	
2	Ahmedabad[AH5]	Gujarat	Bonnie Potter	1770000	
3	Allahabad[AL2]	Uttar Pradesh	Bonnie Potter	910000	
4	Amritsar[AM3]	Punjab	Bonnie Potter	930000	
5	Aurangabad[AU8]	Maharashtra	Bonnie Potter	950000	
6	Bangalore[BA1]	Karnataka	Bonnie Potter	1820000	
7	Bareilly[BA2]	Uttar Pradesh	Ronnie Proctor	500000	
8	Bhopal[BH9]	Madhya Pradesh	Ronnie Proctor	1260000	
9	Chandigarh[CH9]	Chandigarh	Dwight Hwang	570000	
10	Chennai[CH7]	Tamil Nadu	Dwight Hwang	1860000	
11	Coimbatore[CO7]	Tamil Nadu	Dwight Hwang	860000	
12	Delhi[DE3]	Delhi	Dwight Hwang	2060000	
13	Dhanbad[DH5]	Jharkhand	Leon Gill	940000	
14	Faridabad[FA4]	Haryana	Melanie Garner	1060000	
15	Ghaziabad[GH4]	Uttar Pradesh	Lorraine Houston	1100000	
16	Guwahati[GU2]	Assam	Meredith Norris Thomas	570000	
17	Gwalior[GW4]	Madhya Pradesh	Marcus Dunlap	800000	
18	Howrah[HO7]	West Bengal	Kara Pace	860000	
19					

The right-hand pane shows the Query Settings for 'Employee Data'. It includes the Name, Properties, and Applied Steps sections. The Applied Steps section shows a list of steps: Source, Navigation, Promoted Headers, and Changed Type.

At the bottom, the status bar indicates '8 COLUMNS, 53 ROWS' and 'Column profiling based on top 1000 rows'. The preview was downloaded at 10:44 AM.

ADVANCE EDITOR

The screenshot shows the Power Query Editor interface with the 'Advanced Editor' window open. The window title is 'Employee Data'. The M query code is as follows:

```
let
    Source = Excel.Workbook(File.Contents("C:\Users\ADMIN\Desktop\POWERBI AND TABLEAU\Employee Details.xlsx"), null, true),
    #"Employee Data_Sheet" = Source[Item="Employee Data",Kind="Sheet"][Data],
    #"Promoted Headers" = Table.PromoteHeaders(#"Employee Data_Sheet", [PromoteAllScalars=true]),
    #"Changed Type" = Table.TransformColumnTypes(#"Promoted Headers",{{"City", type text}, {"State", type text}, {"Employee Name", type text}},
in
    #"Changed Type"
```

Below the code editor, a green checkmark icon and the text 'No syntax errors have been detected.' are displayed. At the bottom right of the window are 'Done' and 'Cancel' buttons. The background shows the Power Query Editor's ribbon with 'Advanced Editor' selected and a preview of the 'Employee Data' table.

	City	State	Employee Name	Salary
16	Gurgaon[GUZ]	Assam	Meredith Norris Thomas	570000
17	Gwalior[GW4]	Madhya Pradesh	Marcus Dunlap	800000
18	Howrah[HO7]	West Bengal	Kara Pace	860000

COMPARISON B/W POWER BI WITH PRICE

Choose the right Power BI option for your needs



Content creation

Use the free [Power BI Desktop tool](#) to author reports and prepare, model, and create data visualizations.



Content publication

Collaborate with colleagues, model data, author content, share dashboards, publish reports, and perform ad-hoc analysis with a [Power BI Pro](#) license.



Content consumption

Read and interact with pre-published dashboards and reports with either a per-user Power BI Pro license or a [Power BI Premium license](#) for large-scale databases.



Get started with **Power BI Pro** for **£7.50 user/month**

Price shown in GBP. Currency may vary by country.

1

Let's set up your account

Enter your work or school email address; we'll check if you need to create a new account.

By proceeding, you acknowledge that if you use your organisation's email, your organisation may have rights to access and manage your data and account. [Learn More](#)

[Set up account](#)

2

Tell us about yourself

3

Create your business identity

4

Payment & billing



What is Power BI?

A business analytics service to

- Get a self-serve analytics platform that scales across the organisation.
- Find and share meaningful insights using smart tools.
- Help keep your data secure and compliant – even when exported.
- Reduce the added cost and complexity of multiple solutions.

Power BI pricing

Analytics for every organization

US Dollar (\$)

Do you need self-service BI?

Choose Power BI Pro

- Self-service and modern BI in the cloud
- Collaboration, publishing, sharing, and ad-hoc analysis
- Fully managed by Microsoft

Power BI Pro

\$9.99

Monthly price per user

[Buy now >](#)

[Try free >](#)

Do you need advanced analytics, big data support, and on-premises and cloud reporting?

Add Power BI Premium

- Enterprise BI, big data analytics, cloud and on-premises reporting
- Advanced administration and deployment controls
- Dedicated cloud compute and storage resources
- Allows any user to consume Power BI content

Power BI Premium

\$4,995

Monthly price per dedicated cloud compute and storage resource with annual subscription

[Request a consultation >](#)