

OVERVIEW AND EMPLOYEE DEMOGRAPHICS

Total Number of
Employees

23,490

Average Rating

3.34

Average Age of
Employees (Years)

35

Average Length of
Service (Years)

6

Department

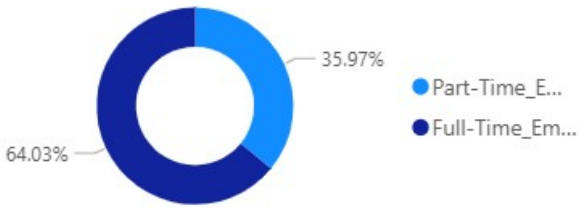
All

Gender

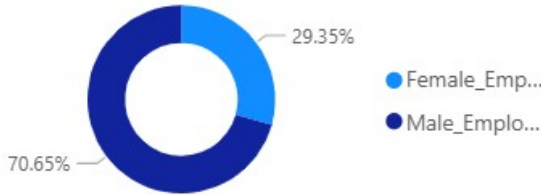
F

M

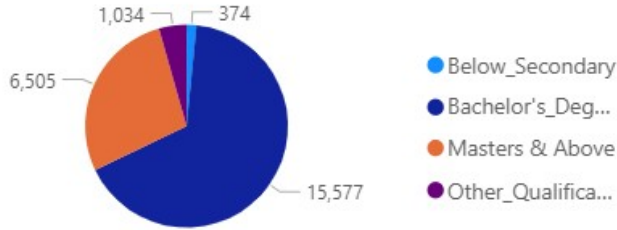
Part-Time_Employees and Full-Time_Employees



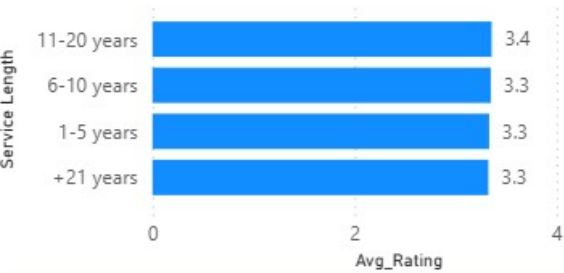
Female_Employees and Male_Employees



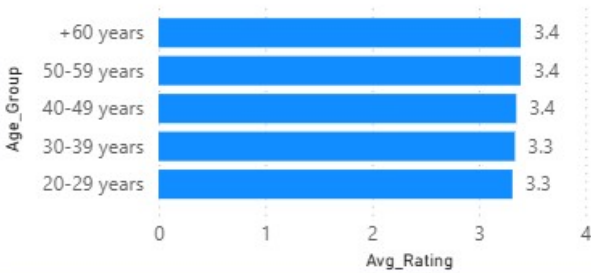
Qualification of Workers



Avg_Rating by Length of Service



Avg_Rating by Age_Group



Department	Full-Time	Part-Time	Total
Sales & Marketing	4,643	2,672	7,315
Operations	3,071	1,693	4,764
Procurement	1,907	1,113	3,020
Technology	1,946	1,065	3,011
Analytics	1,475	844	2,319
Finance	711	380	1,091
HR	707	378	1,085
Legal	299	146	445
R&D	281	159	440
Total	15,040	8,450	23,490