

HR Analytics

Month

Apr 22

May 22

Jun 22

91.83%

Present %

10.00%

WFH %

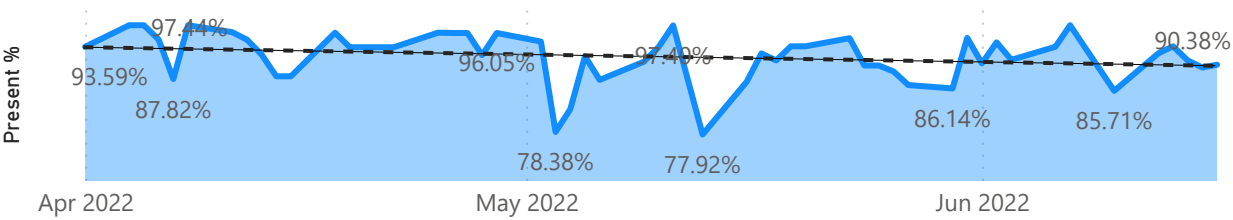
1.10%

SL %

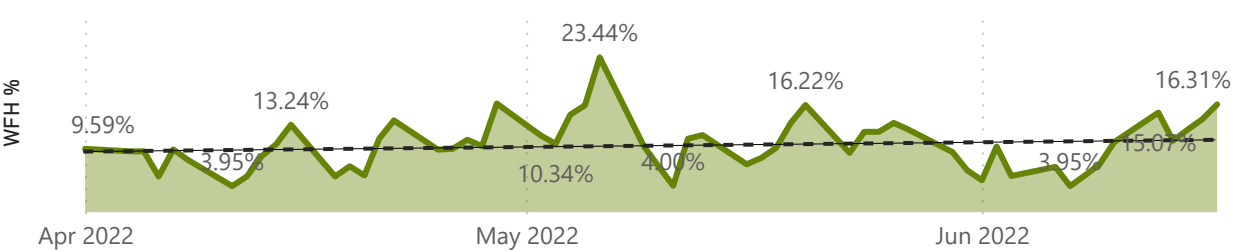
Name	Present %	WFH %	SL %
Alexander Davenport	100.00%	100.00%	0.00%
Gregory Carr	52.38%	100.00%	0.00%
Gustavo Ritter	100.00%	100.00%	0.00%
Leslie Navarro	100.00%	100.00%	0.00%
Makai Hardy	100.00%	100.00%	0.00%
Maximus Mckenzie	100.00%	100.00%	0.00%
Zaiden Wheeler	80.00%	100.00%	0.00%
Total	91.83%	10.00%	1.10%

Name	1 April, 2022	4 April, 2022	5 April, 2022
Zaiden Wheeler			
Xiomara Ruiz	P	P	P
Will Mahoney	P	P	P
Weston Horton	P	P	P
Tucker Austin	P	P	P
Trystan Ortega	P	P	P
Tori Shannon	P	P	P
Titus Andersen	P	P	P
Total	HML	HPL	HPL

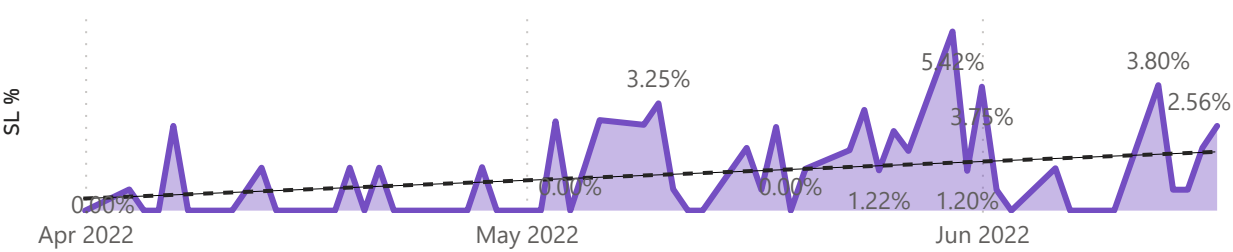
Present % by Date



WFH % by Date



SL % by Year, Quarter, Month and Day



Day of week Present %

Day of week	Present %
Mon	93.21%
Tue	93.03%
Wed	92.11%
Thu	90.72%
Fri	90.19%
Total	91.83%

Day of week WFH %

Day of week	WFH %
Fri	13.01%
Thu	11.51%
Mon	8.77%
Wed	8.43%
Tue	8.11%
Total	10.00%

Day of week SL %

Day of week	SL %
Mon	1.62%
Tue	1.22%
Thu	1.05%
Wed	0.93%
Fri	0.70%
Total	1.10%