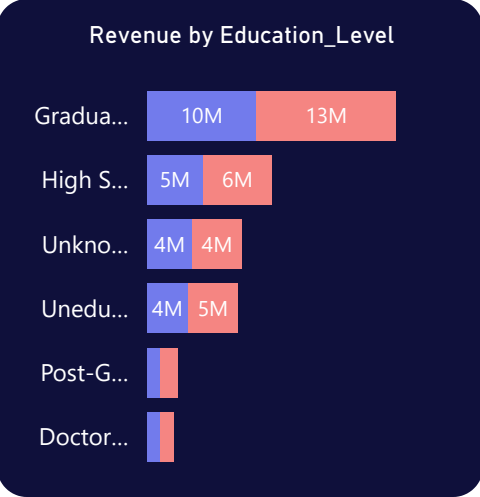
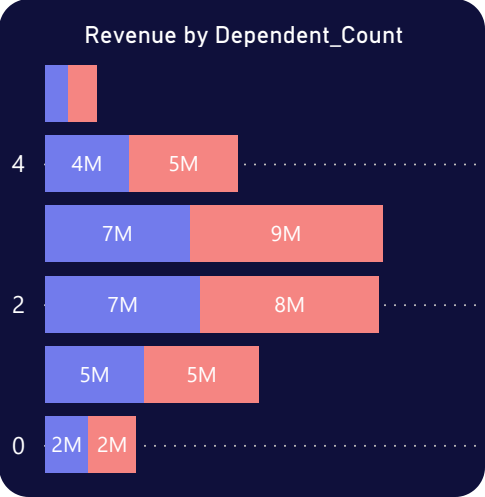
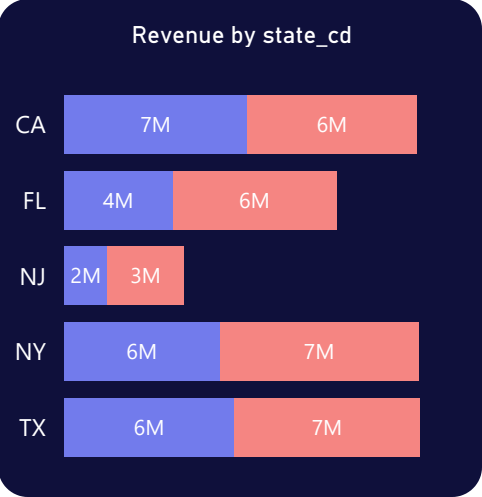


Customer_Job	Revenue	Total_Trans_Amt	Income
White-collar	10,283,124	8,359,688	105,618,475
Selfemployed	8,542,826	6,640,301	77,659,931
Retirees	4,617,448	3,689,646	49,619,308
Govt	8,335,534	6,701,573	90,834,727
Businessman	17,697,472	14,538,883	190,350,431
Blue-collar	7,040,606	5,602,930	73,516,911
Total	56,517,011	45,533,021	587,599,783



Revenue

56.5M

Interest_Earned

8.0M

Total_Trans_Amt

45.5M

Total_Trans_Vol

667.2K

M

31M

F

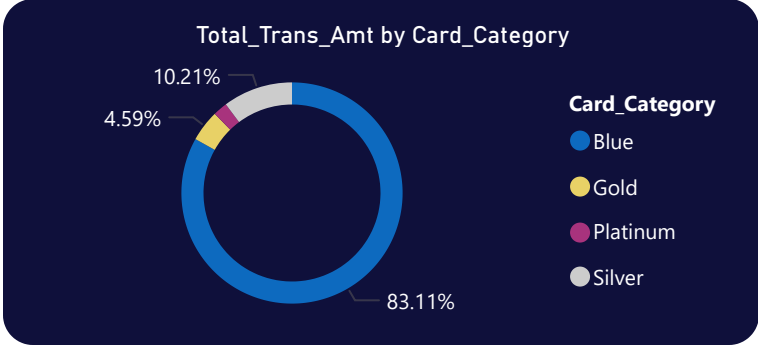
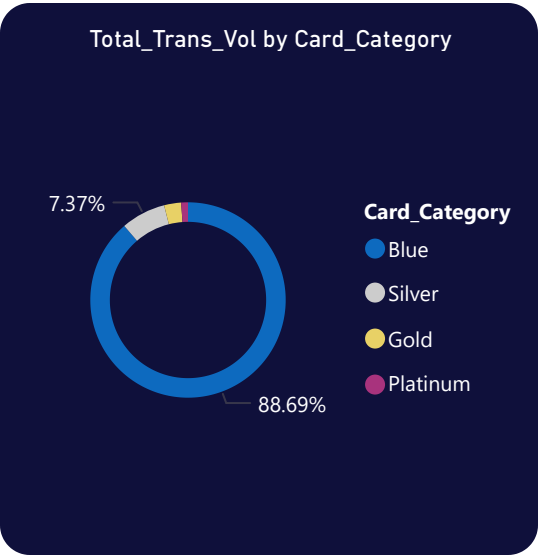
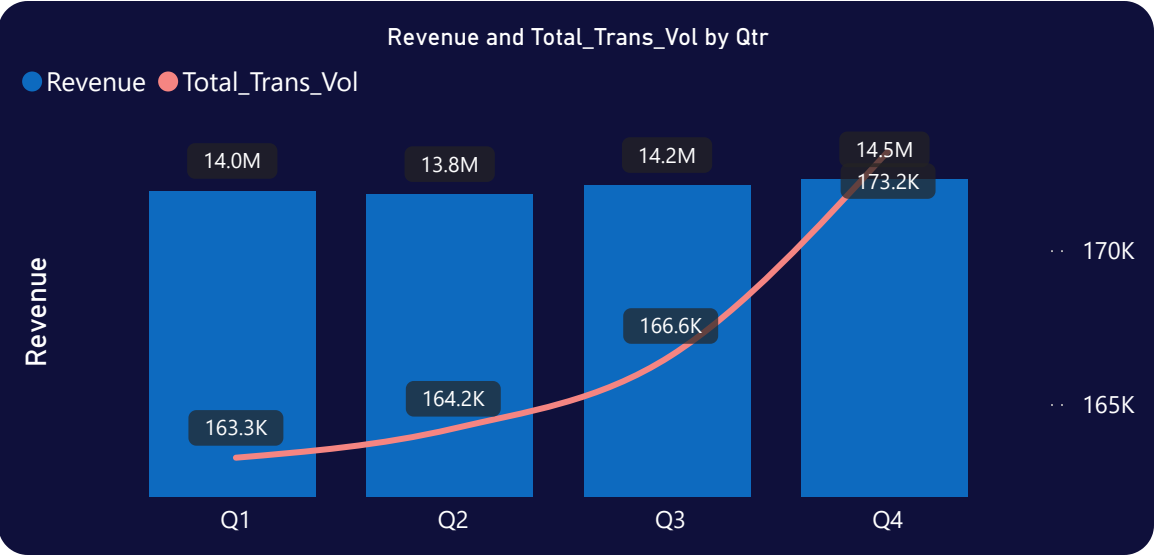
26M

Q1

Q2

Q3

Q4



Card_Category	Revenue	Interest_Earned	Annual_Fees
Blue	47,188,612	6,614,172.62	2,733,690
Silver	5,659,109	821,922.98	189,590
Gold	2,533,682	384,755.16	57,565
Platinum	1,135,608	161,629.05	20,665
Total	56,517,011	7,982,479.81	3,001,510

