

WW2injury




x

lifesatisfaction15
lifesatisfaction110



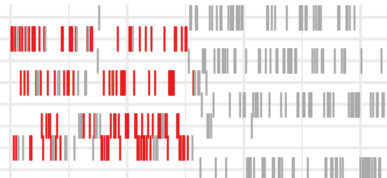
y

NikolovaSanfey2016
Kijewski2020
Ivlevs2015
Djankovetal2016
ChildsNikolova2020



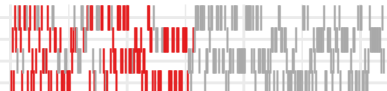
model

War Controls + Income
War Controls
Other Controls + War Controls + Income
Other Controls + War Controls
Other Controls + Income
Other Controls
no covariates
Income



controls

Under sixty-five in heavily affected countries only
Under sixty-five
Heavily affected countries only
all



subsets

0 100 200 300