

ROAD ACCIDENT ANALYSIS

Road Surface

All

Weather Conditions

All

Total CY Casualties

195.7K

- 11.9%

Total CY Accidents

144.4K

- 11.7%

CY Fatal Casualties

2.9K

- 33.3%

CY Serious Casualties

27.0K


- 16.2%

CY Slight Casualties


165.8K

- 10.6%


Casualties By Vehicle Type

Agricultural


399

Bike


15610

Bus


6573

Car

155804

Other

1446

Van

15905

