

# Credit Card Transaction Report

Q4

Q3

Q2

Q1

F

M

week\_start\_date

All

Revenue

55M

Amount

45M

Interest

8M

Count

656K

Silver

Blue

Gold

Platinum

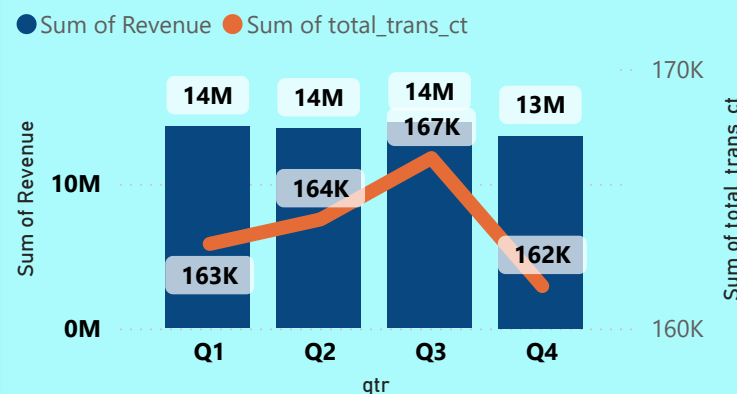
medium

low

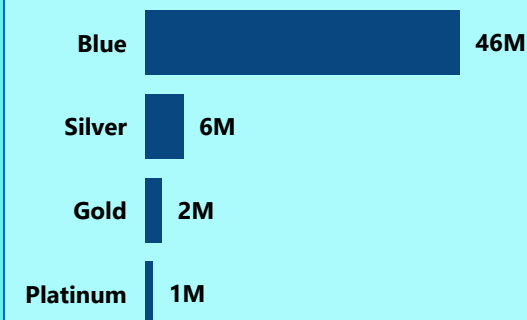
high

card_category	Sum of Revenue	Sum of total_trans_amt	Sum of interest_earned
Blue	4,61,39,397.74	36957875	6495888
Silver	55,86,332.28	4586746	812081
Gold	24,54,072.16	2024078	373784
Platinum	11,35,608.05	953314	161629
Total	5,53,15,410.23	44522013	7843382

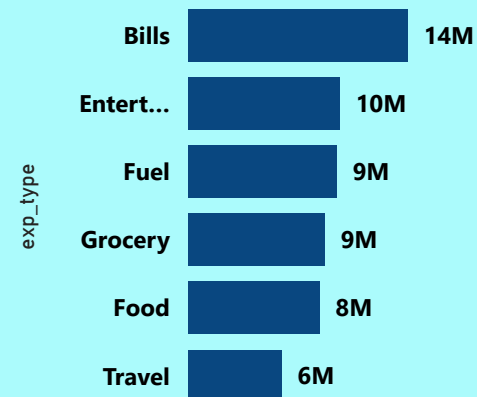
QTR Revenue and totla trans count



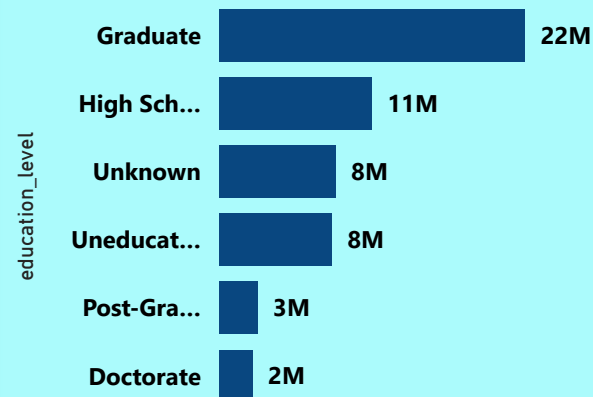
Customer Acquisition cost



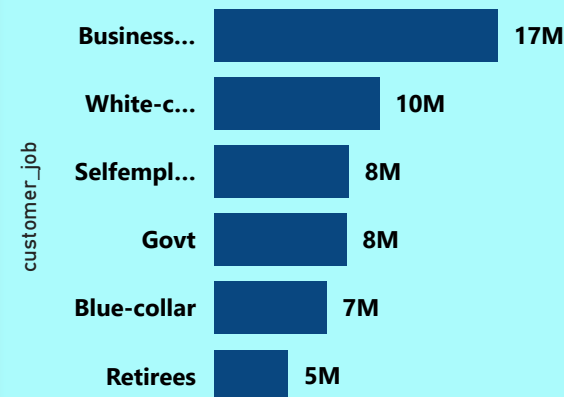
Revenue by Expenditure type



Revenue by Education



Revenue by JOB



Revenue by use chip

