



## Sales Analysis

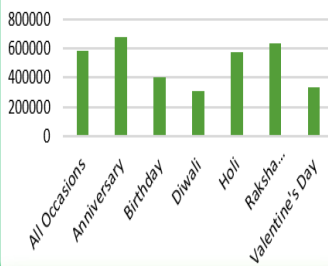
1000  
Total Orders Placed

3520984  
Total Revenue

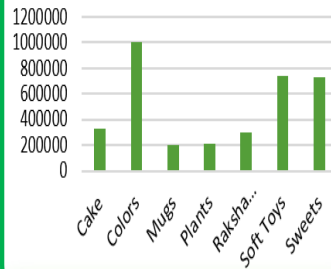
5.53  
Order - Delivery Time

3520.984  
Avg. Customer Spending

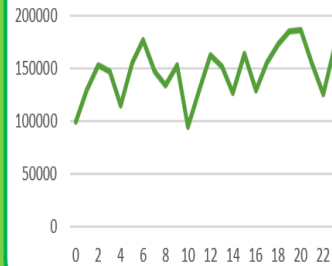
### Revenue by Occasions



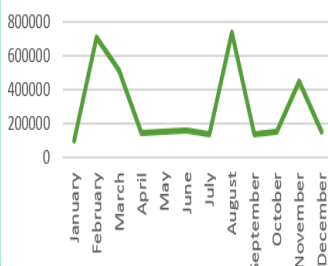
### Revenue by Category



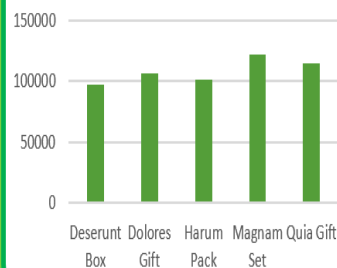
### Revenue by Hour (order Time)



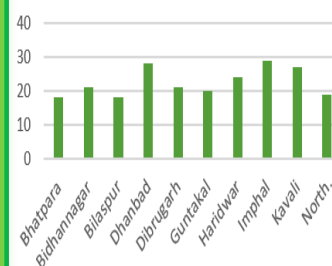
### Revenue by Months



### Top 5 Products by Revenue



### Top 10 Cities by Orders



### Occasion

All Occasions

Anniversary

Birthday

Diwali

### Order\_Date

All Periods QUARTERS

2023

Q1

Q2

Q3

Q4

### Delivery\_Date

All Periods QUARTERS

2024

Q1

Q2

Q3

Q4