

Datasketch Light

Fuentes tipográficas

Títulos

IBM Plex Sans Bold


Texto

IBM Plex Sans Regular

Colores del tema

Fondo

#fafafa



Logo

#4b306d




Títulos

#293845



Texto

#293845



Escala categórica principal

Fucsia

#e334a9




Púrpura

#3d2e79




Lila

#c68df8



Azul cielo


#59e1da



Ausencia de datos

Gris

#bec7d0



Transparente

#fafafa



Escala categórica complementaria

Naranja

#ff931a



Amarillo

#ffe564



Verde

#8ad050



Colores de etiquetas y líneas


Etiquetas
#293845




Ejes
#8395a6




Grilla →
#bec7d0



Sobre áreas
#ffffff




Grilla menor
N/A



Estilos de líneas

Ejes: **1px sólida**



Grilla: **1.2px punteada**

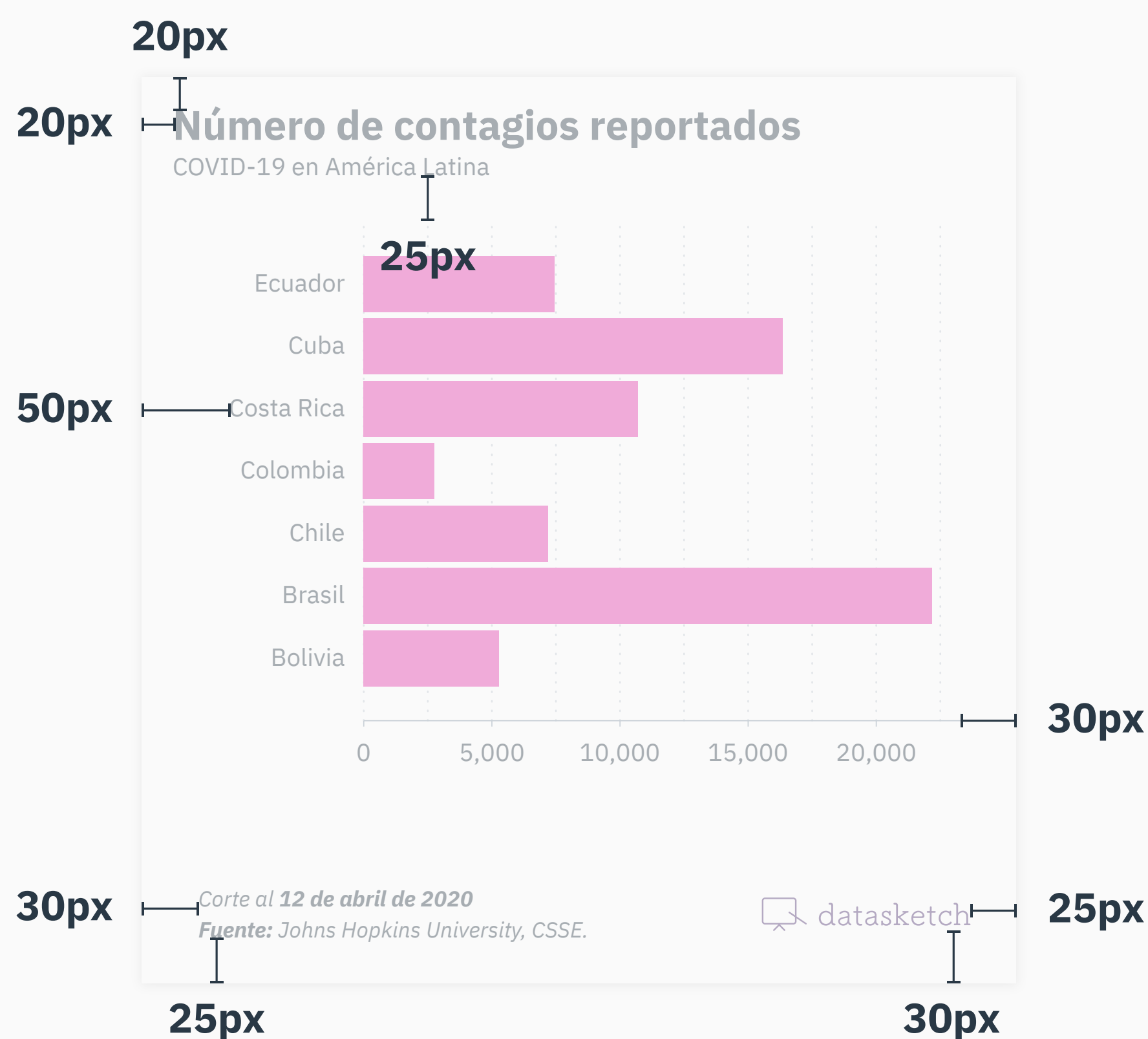


Grilla sobre áreas: **1.2px punteada**




Grilla menor: **0px**

Márgenes



Escala secuencial No. 1


#bfffff




#c7e0ff



#cbc0fe



#cd9ffd



#cb7cfc



#c854fa




#c200f8




Escala secuencial No. 2


#69efe8




#7ed3e8



#8ab6e7



#9199e6




#947ae4



#9359e2




#902ee0




Escala divergente No. 1


#59e1da




#9ae8e4



#cbefed




#f7f5f7




#e6befb



#d086fe




#b346ff



Escala divergente No. 2

#fc2cb3




#ff83ca



#ffbee0



#f7f5f7




#d5b0fa



#ab6afa



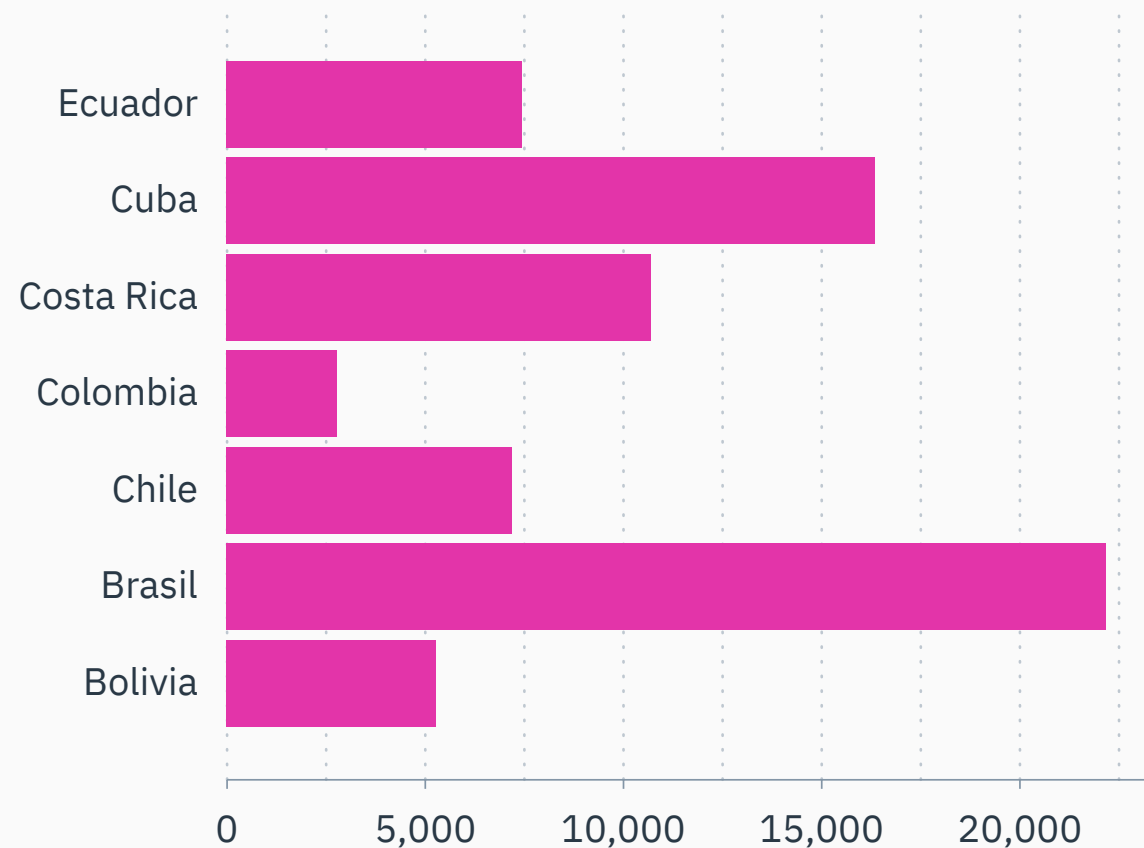
#7106f7



Ejemplos de uso

Número de contagios reportados

COVID-19 en América Latina



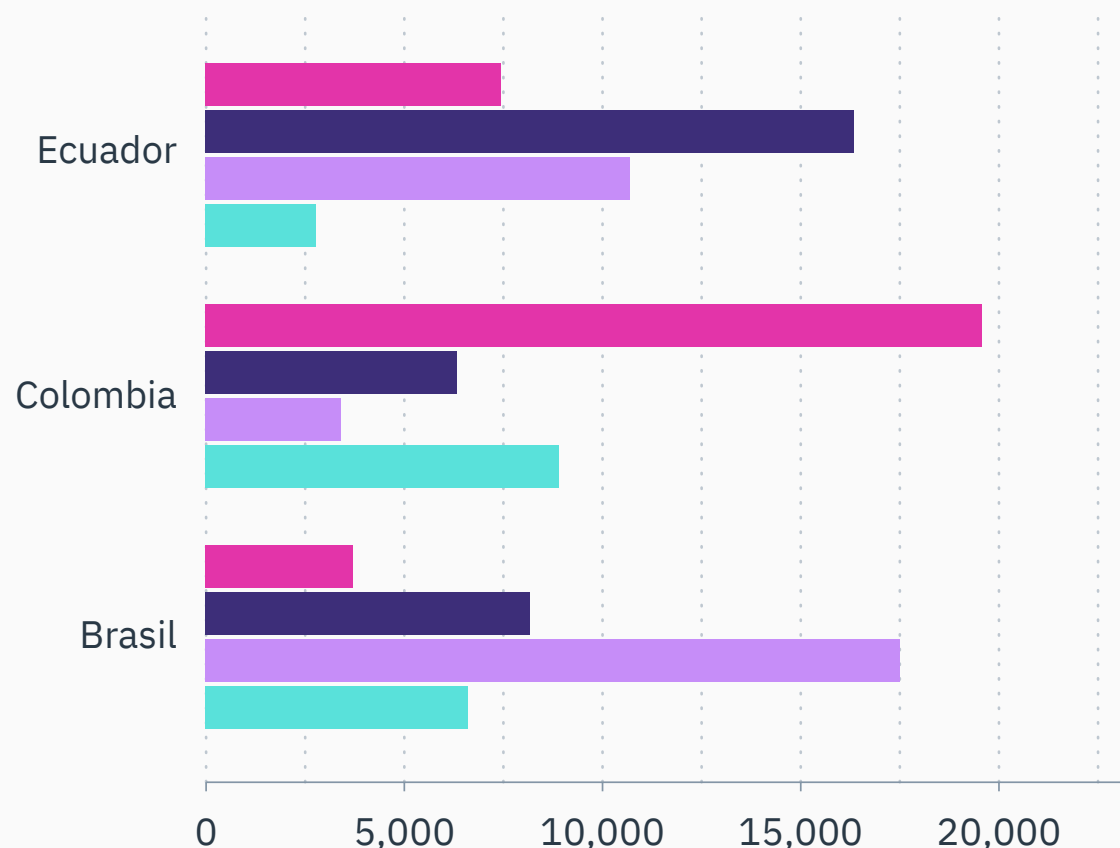
Corte al **12 de abril de 2020**

Fuente: Johns Hopkins University, CSSE.



Número de contagios reportados

COVID-19 en América Latina



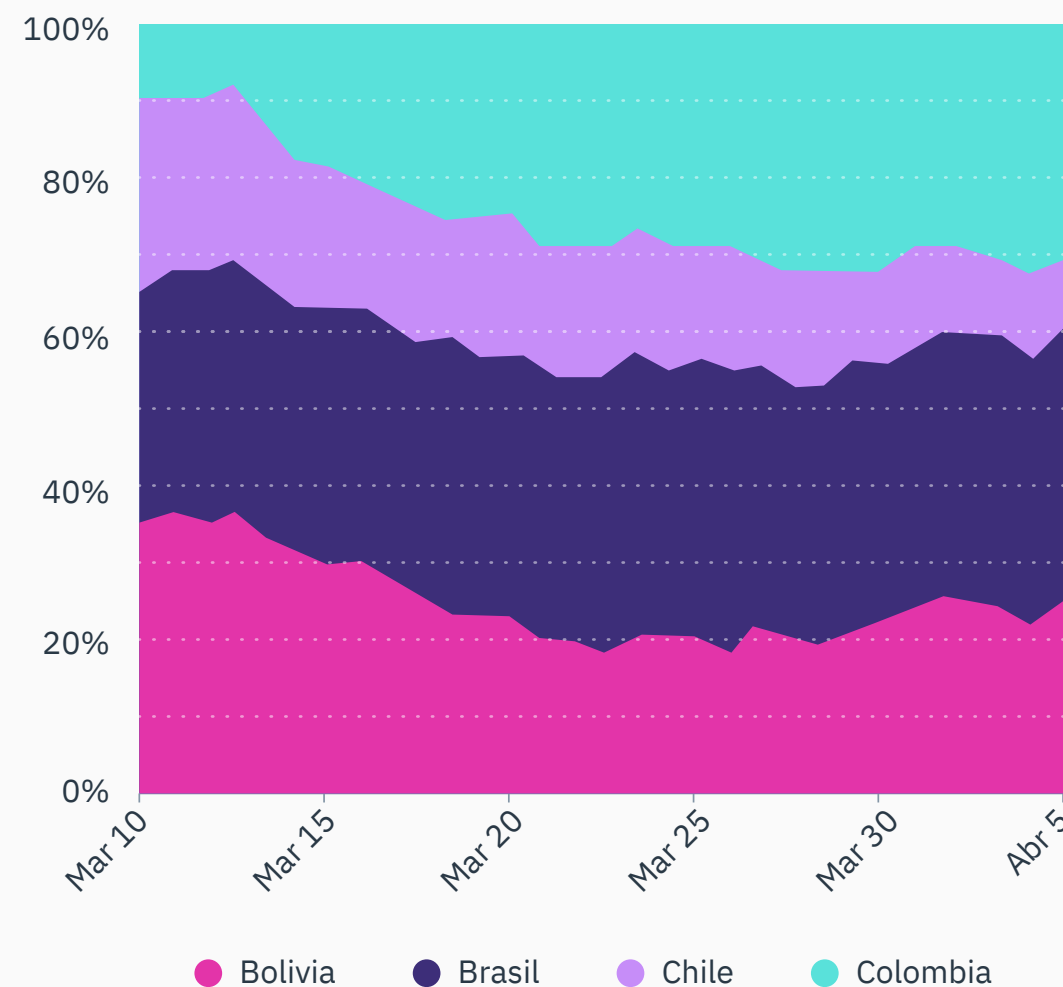
Corte al **12 de abril de 2020**

Fuente: Johns Hopkins University, CSSE.



Porcentaje de contagios reportados

COVID-19 en América Latina



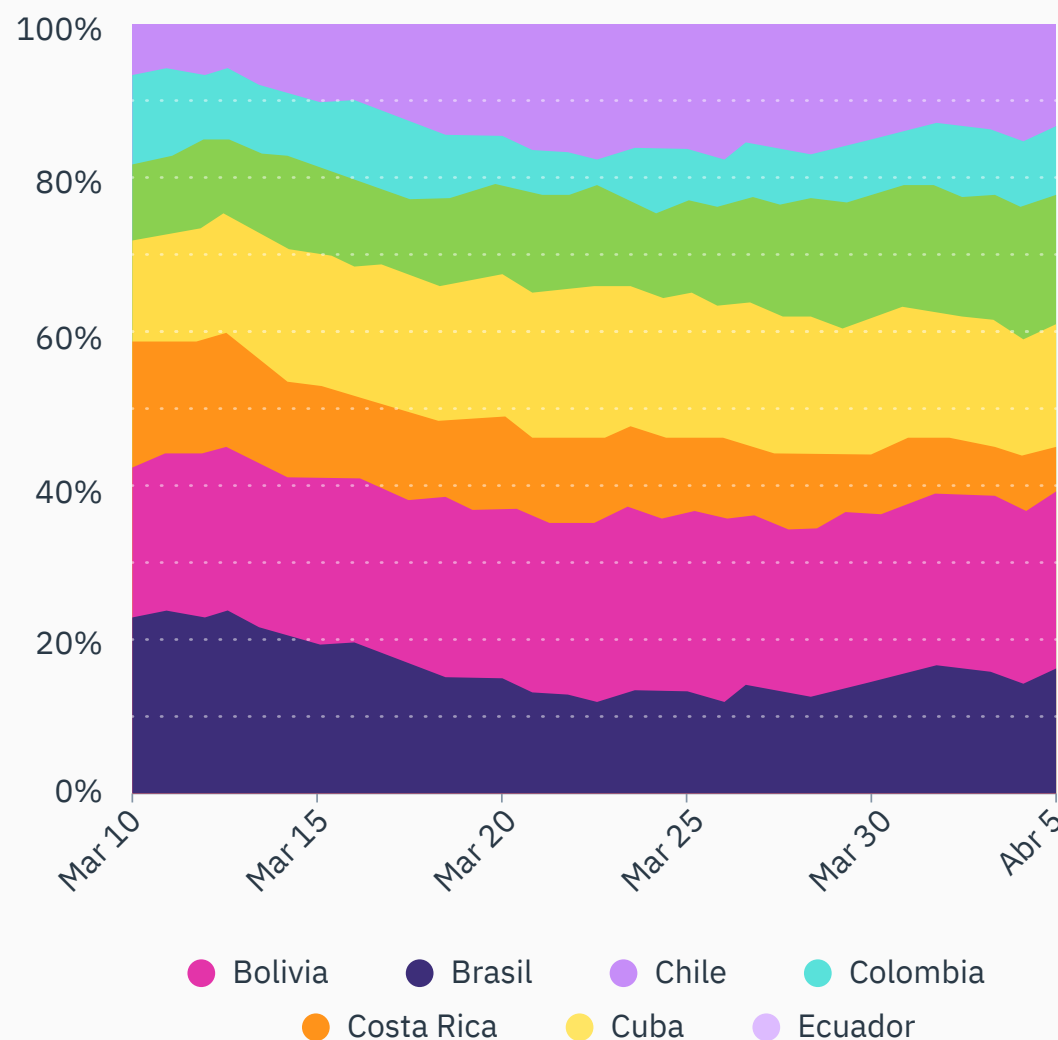
Corte al **12 de abril de 2020**

Fuente: Johns Hopkins University, CSSE.



Porcentaje de contagios reportados

COVID-19 en América Latina



Corte al **12 de abril de 2020**

Fuente: Johns Hopkins University, CSSE.



Datasketch Dark

Fuentes tipográficas

Títulos

IBM Plex Sans Bold


Texto

IBM Plex Sans Regular

Colores del tema


Fondo

#2e2e2e



Logo

#f851cb




Títulos

#ffffff



Texto

#ffffff



Escala categórica principal

Fucsia

#f448c6



Púrpura

#6b28b4




Lila

#d29fff



Azul cielo

#59e1da



Ausencia de datos

Gris

#979797



Transparente

#2e2e2e



Escala categórica complementaria

Naranja

#ff9049



Amarillo

#ffe956




Verde

#94d555



Colores de etiquetas y líneas

Etiquetas
#ffffff



Ejes
#979797




Grilla


#979797



Sobre áreas
#FFFFFF



Grilla menor
N/A



Estilos de líneas

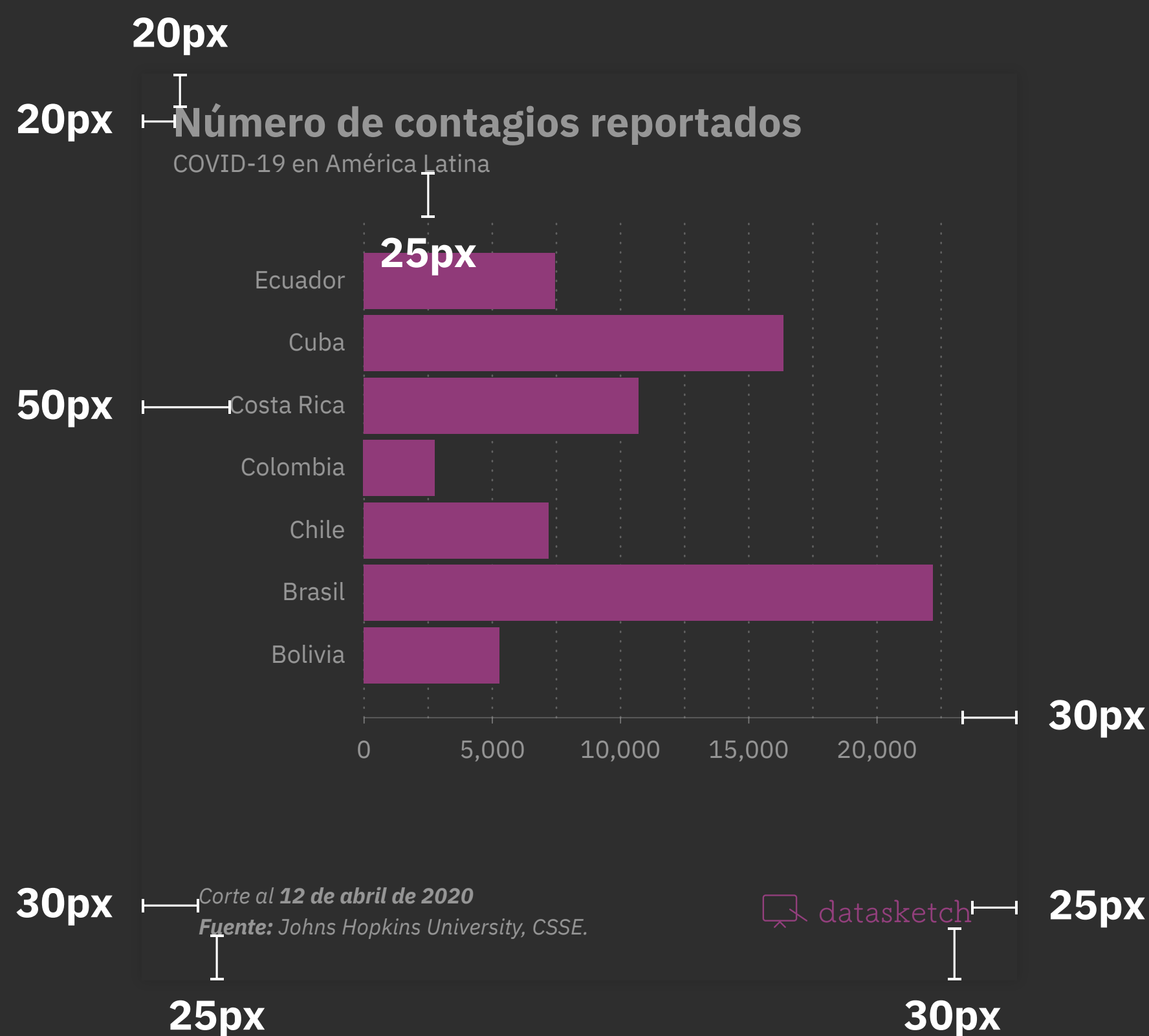
Ejes: **1px sólida**

Grilla: **1.2px punteada**

Grilla sobre áreas: **1.2px punteada**


Grilla menor: **0px**

Márgenes




Escala secuencial No. 1


#bfffff




#c0deff




#bfbdff




#ba9cff




#b378ff



#a851ff




#9b0cff




Escala secuencial No. 2


#59e1da




#67c5dc



#6da8dd



#6e8cde



#6b6fde



#6350de




#572bdd




Escala divergente No. 1


#59e1da




#9ae8e4




#cbefed




#f7f5f7




#e6befb



#d086fe




#b346ff




Escala divergente No. 2


#fc2cb3




#ff83ca



#ffbee0



#f7f5f7



#d5b0fa



#ab6afa



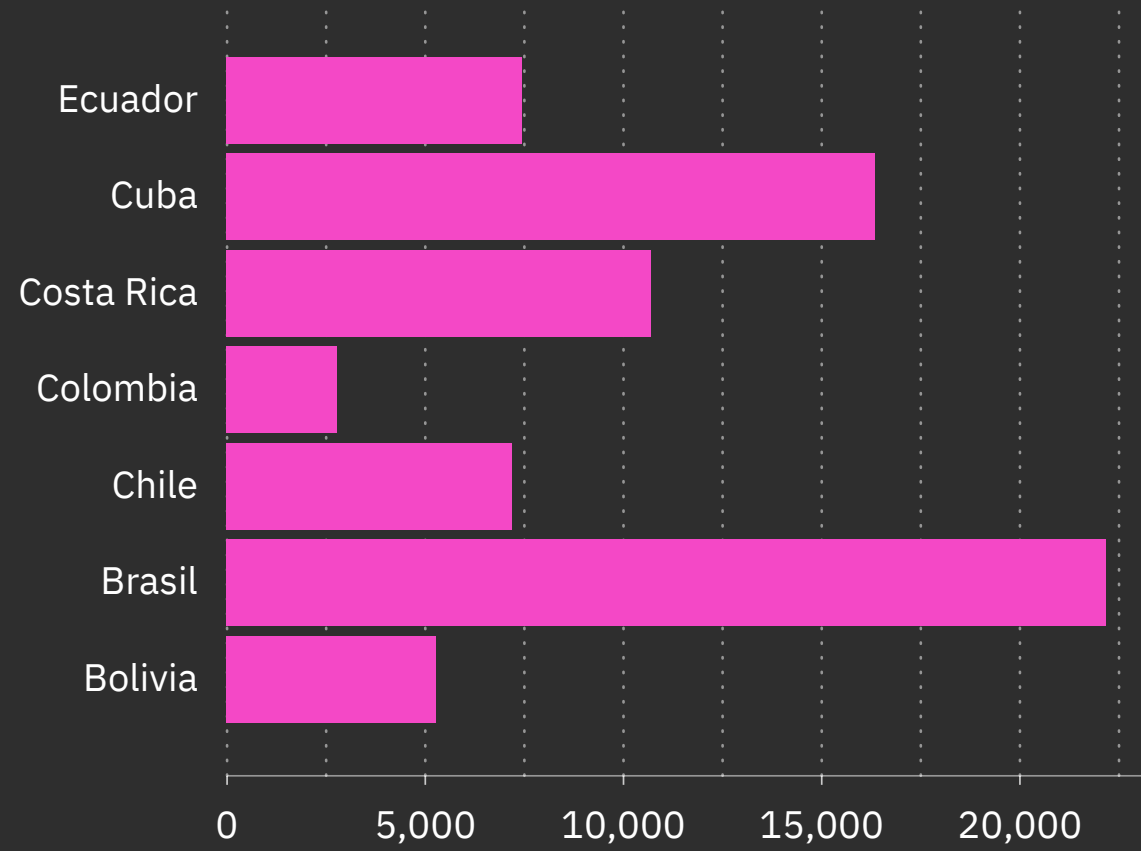
#7106f7



Ejemplos de uso

Número de contagios reportados

COVID-19 en América Latina



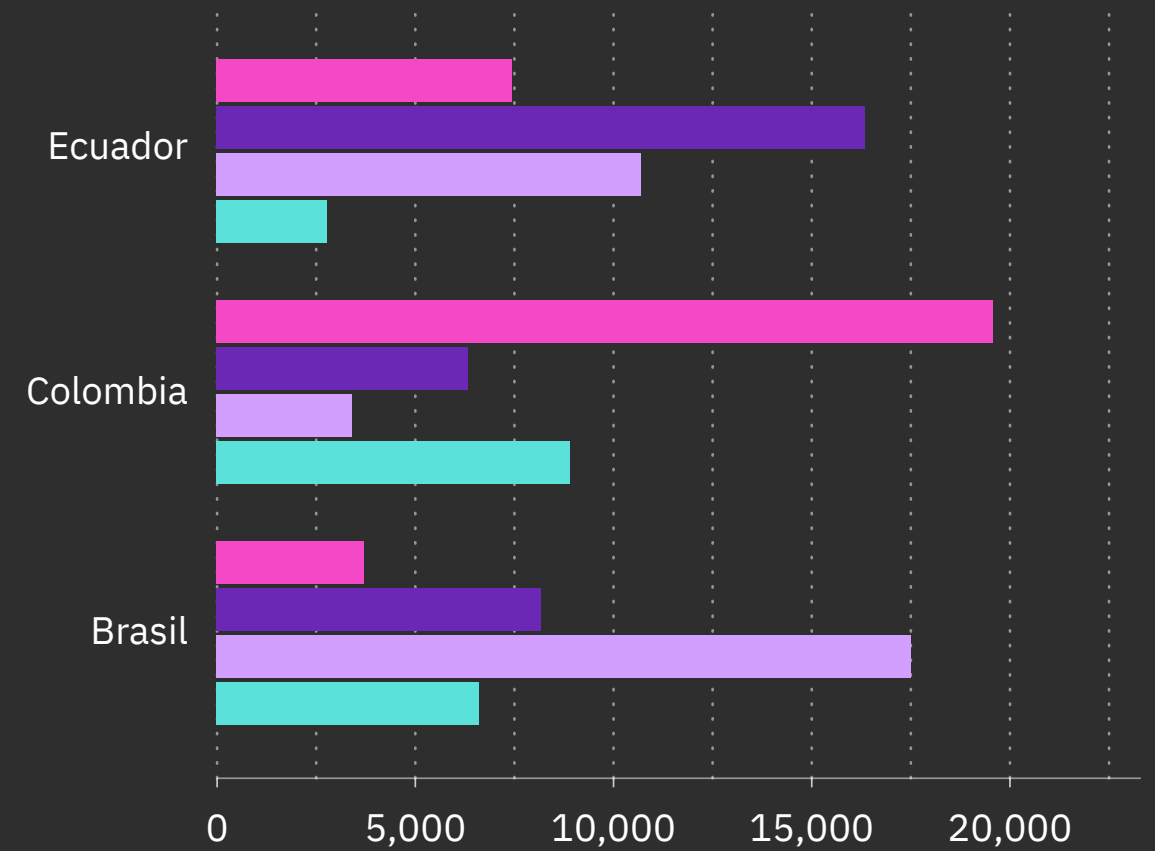
Corte al **12 de abril de 2020**

Fuente: Johns Hopkins University, CSSE.



Número de contagios reportados

COVID-19 en América Latina



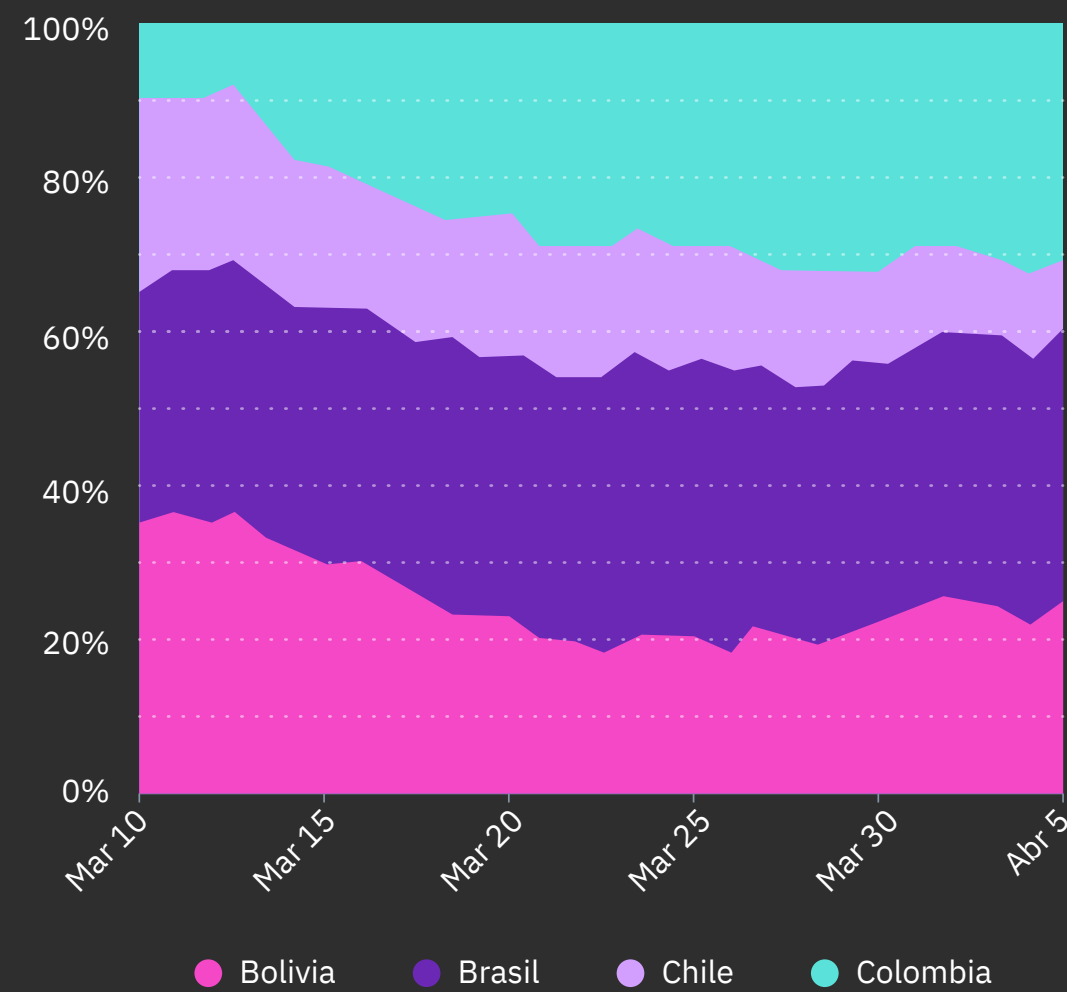
Corte al **12 de abril de 2020**

Fuente: Johns Hopkins University, CSSE.



Porcentaje de contagios reportados

COVID-19 en América Latina



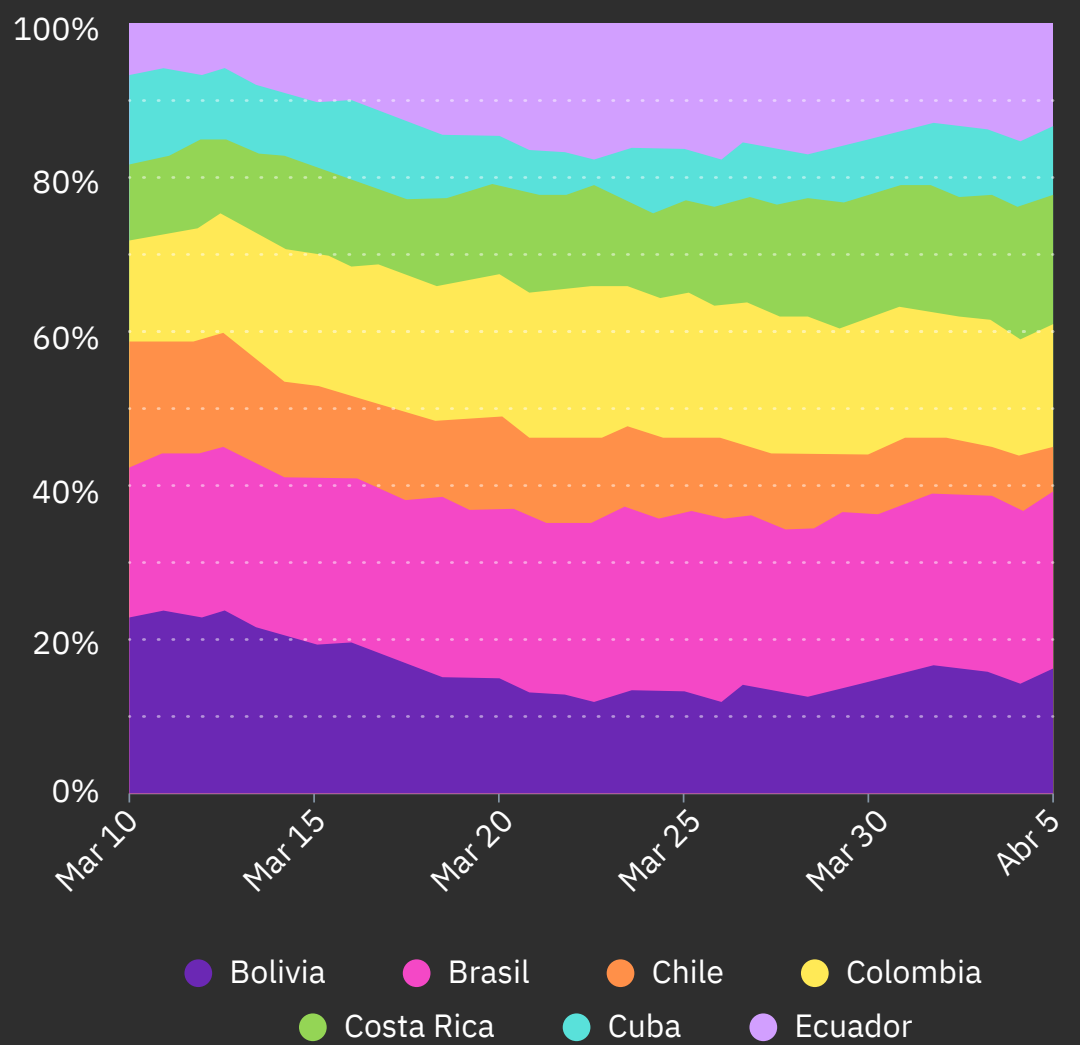
Corte al **12 de abril de 2020**

Fuente: Johns Hopkins University, CSSE.



Porcentaje de contagios reportados

COVID-19 en América Latina



Corte al **12 de abril de 2020**

Fuente: Johns Hopkins University, CSSE.

