



ELECTRICITY CONSUMPTION & REVENUE ANALYSIS

100

Total_Customer

1520K

Total_Consumption

7,949K

Total Revenue

259

Paid Bills Count

241

Unpaid Bills Count

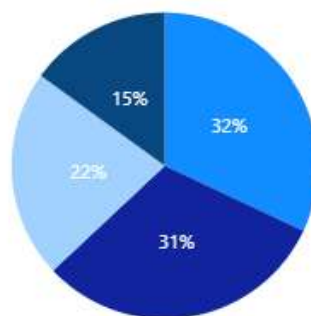
Customer_Type

- ☐ Agriculture
- ☐ Commercial
- ☐ Domestic
- ☐ Industrial

Region_Name

- ☐ Chennai
- ☐ Coimbatore
- ☐ Madurai

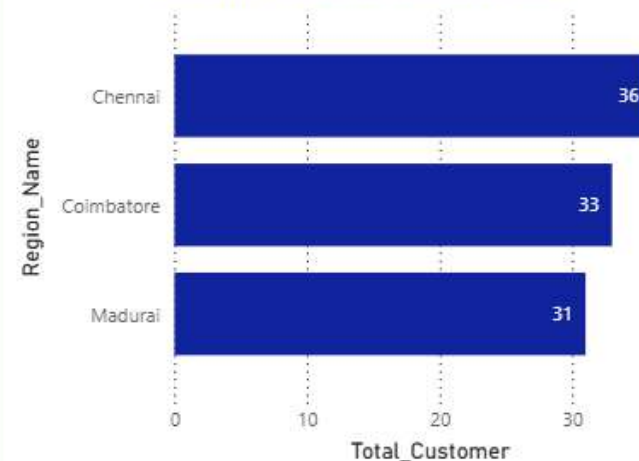
CUSTOMER DISTRIBUTION BY CUSTOMER TYPE



Customer_Type

- Industrial
- Commercial
- Agriculture
- Domestic

REGION-WISE TOTAL CUSTOMERS



15.20K

Average_Units/Customer

7,949K

Average_Revenue/Customer

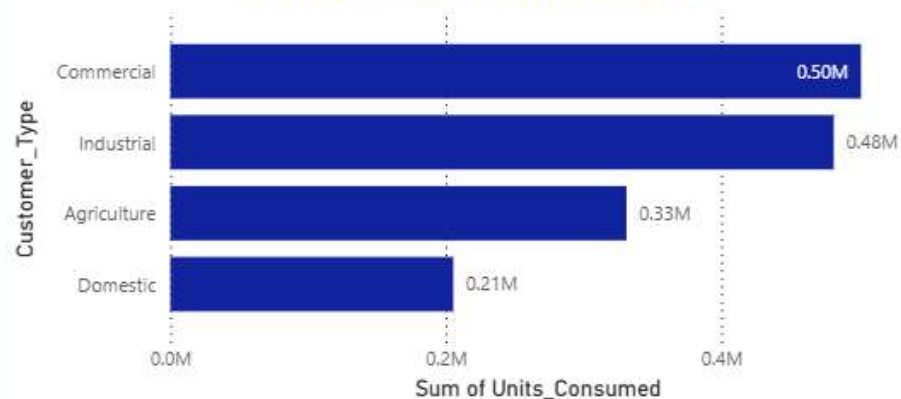
Month

01-03-2025

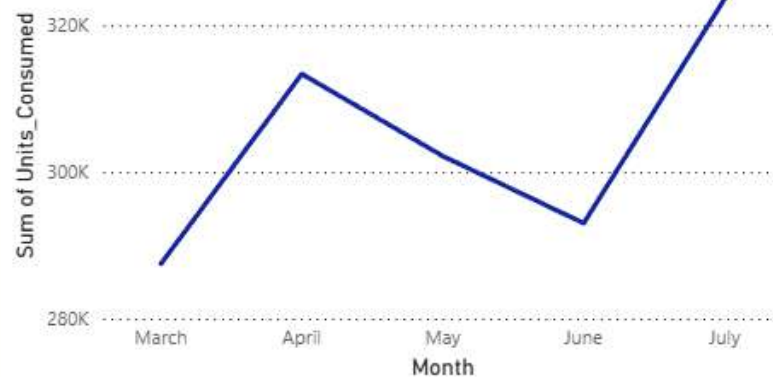
01-07-2025



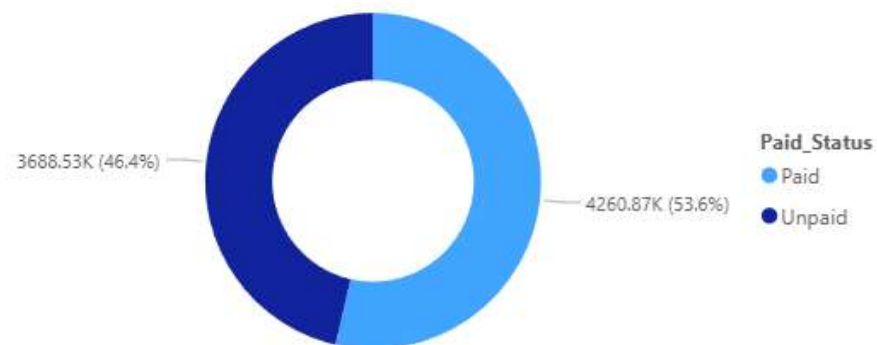
UNIT CONSUMED BY CUSTOMER TYPE



UNIT CONSUMED BY MONTH



BILLING STATUS





REGION-WISE ELECTRICITY CONSUMPTION



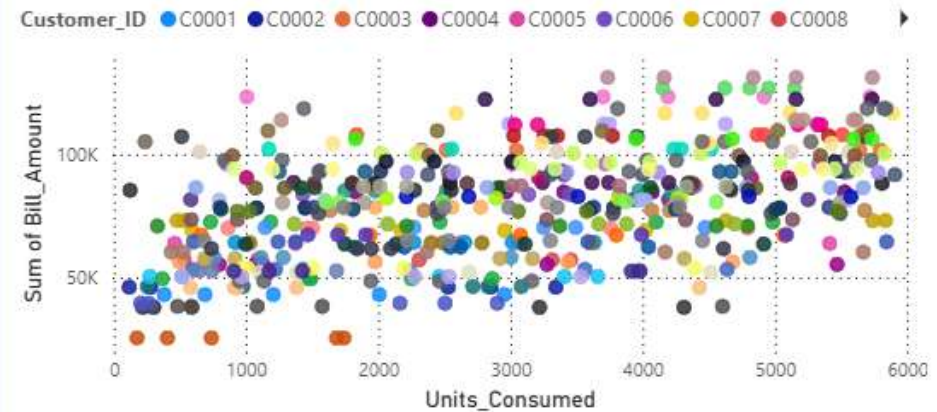
526K

Highest Consuming Region

501K

Highest Consuming Customer Type

CONSUMPTION AND BILLING ANALYSIS



Zone North South West

