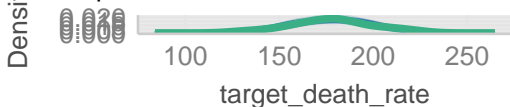


Posterior Predictive Check

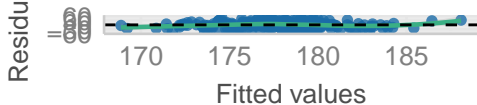
Model-predicted lines should resemble observed



— Observed data — Model-predict


Linearity

Reference line should be flat and horizontal



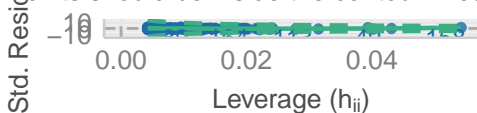
Homogeneity of Variance

Reference line should be flat and horizontal



Influential Observations

Points should be inside the contour lines



Normality of Residuals

Dots should fall along the line

