

# PROJECT PRESENTATION ON

## “ACTORS PORTFOLIO”

**Submitted by:**  
**DATTASAI.**  
**PRATHYUSHA.**  
**HARSHITHA.**

# AGENDA:

- ▶ Introduction.
- ▶ Home page.
- ▶ About page.
- ▶ View more details.
- ▶ Projects.
- ▶ Portfolio.
- ▶ Contact page.
- ▶ Team Members.

# INTRODUCTION:

- Actors portfolio is used to store and keep the records of the actors and it was handle by him.
- This system manages all contact and personal details of actor .
- The main motto of this project is an celebrity can touch with their fans and all people.



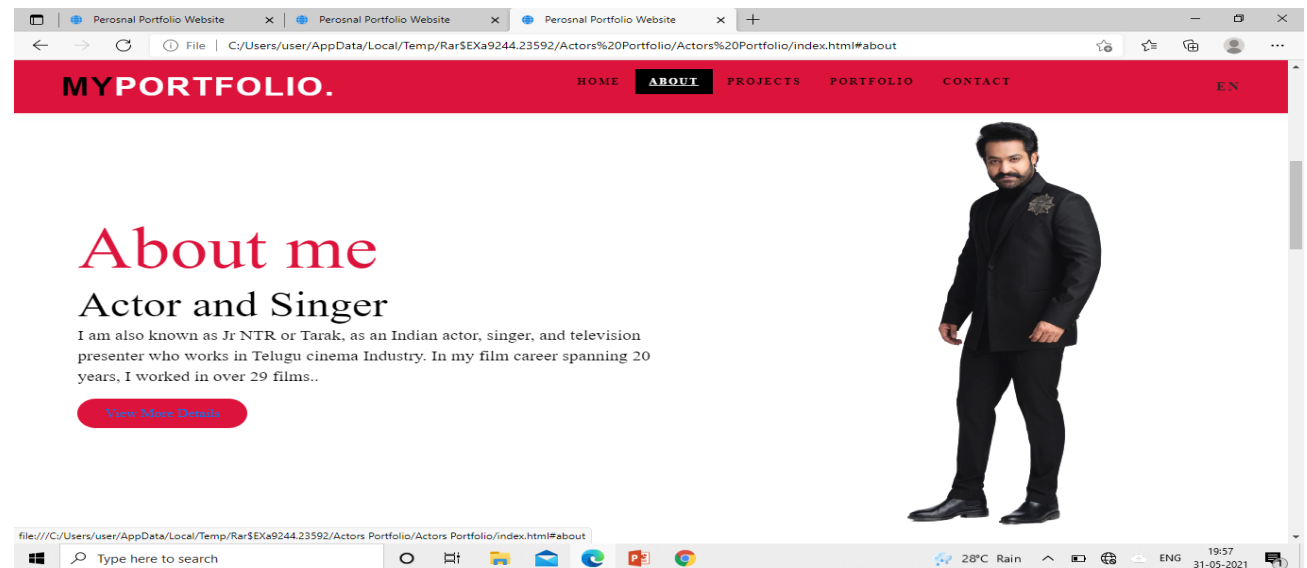
# HOME PAGE:

- This page is use to enter the credentials and also we can see the profile of actor.



# ABOUT PAGE:

- In this page we implemented regarding actor information and all.



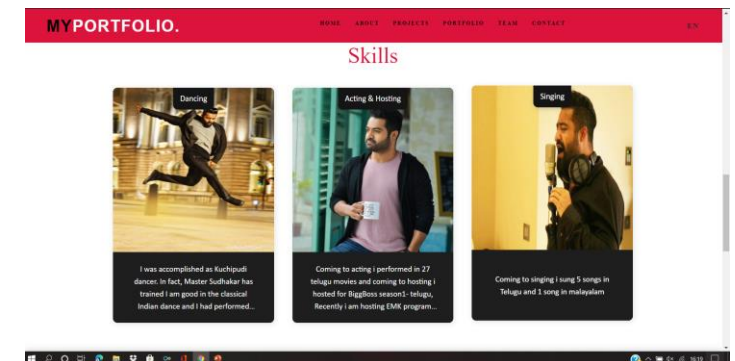
# View More details Page:

- This page contains more details of an actor like family background , awards and his/her works contribution to the society.



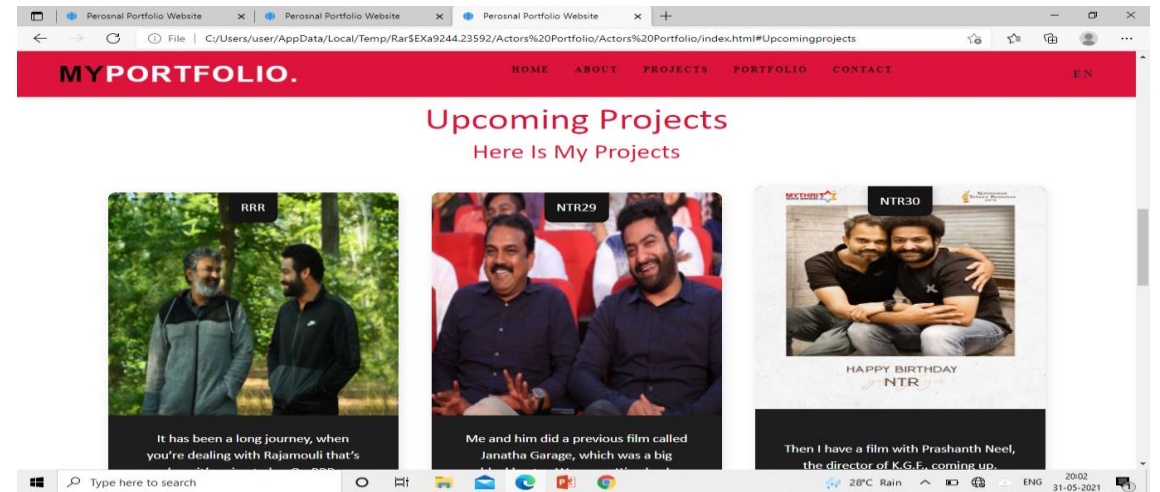
# View More details Page:

- ▶ In this page we created another two sections regarding his details.
- ❖ Regarding his relationship
- ❖ Skills



# Project Page:

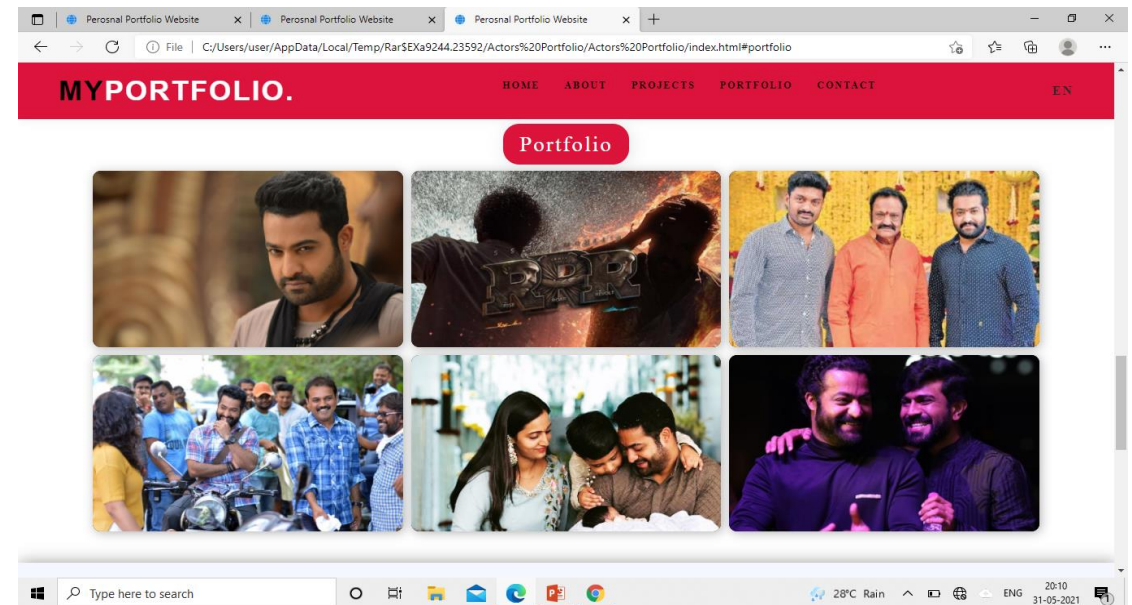
- This page regarding about his upcoming projects.





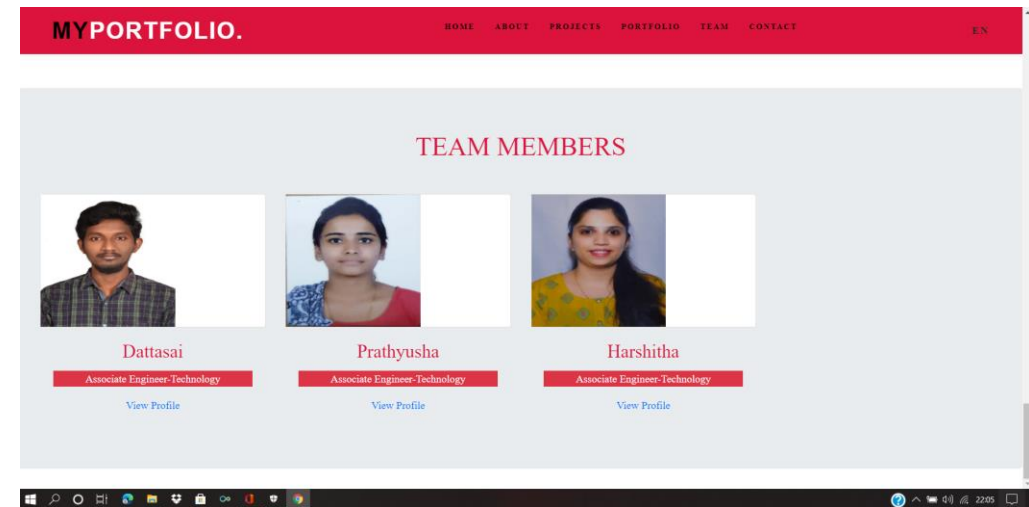
# Portfolio Page:

- ▶ This page contains images of an actor ,family pictures, latest film pictures and also upcoming films images.



# Team Page

- By using Bootstrap Techniques we implemented this section.



# Contact details page:

- Here in this page it contain contact details where the person have any ideas about new scripts and new films.we contact in this page or any queries also.

The screenshot displays a web browser window with three tabs, all titled 'Personal Portfolio Website'. The address bar shows the file path: 'C:/Users/user/AppData/Local/Temp/Rar\$EXa9244.23592/Actors%20Portfolio/Actors%20Portfolio/index.html#contact-form'. The website has a red header with the text 'MYPORTFOLIO.' and a navigation menu with links: 'HOME', 'ABOUT', 'PROJECTS', 'PORTFOLIO', 'CONTACT', and 'EN'. The main content area features a dark grey contact form titled 'Write us'. The form includes input fields for 'Name' (with a placeholder 'Full Name'), 'Email' (with a placeholder 'Example@gmail.com'), and a 'Message' field (with a placeholder 'Write Message...'). A red 'SUBMIT' button is located at the bottom right of the form. The Windows taskbar at the bottom shows the search bar, task view, and several application icons, along with system information: '28°C Rain', 'ENG', and the date '31-05-2021'.

THANK  
YOU!

