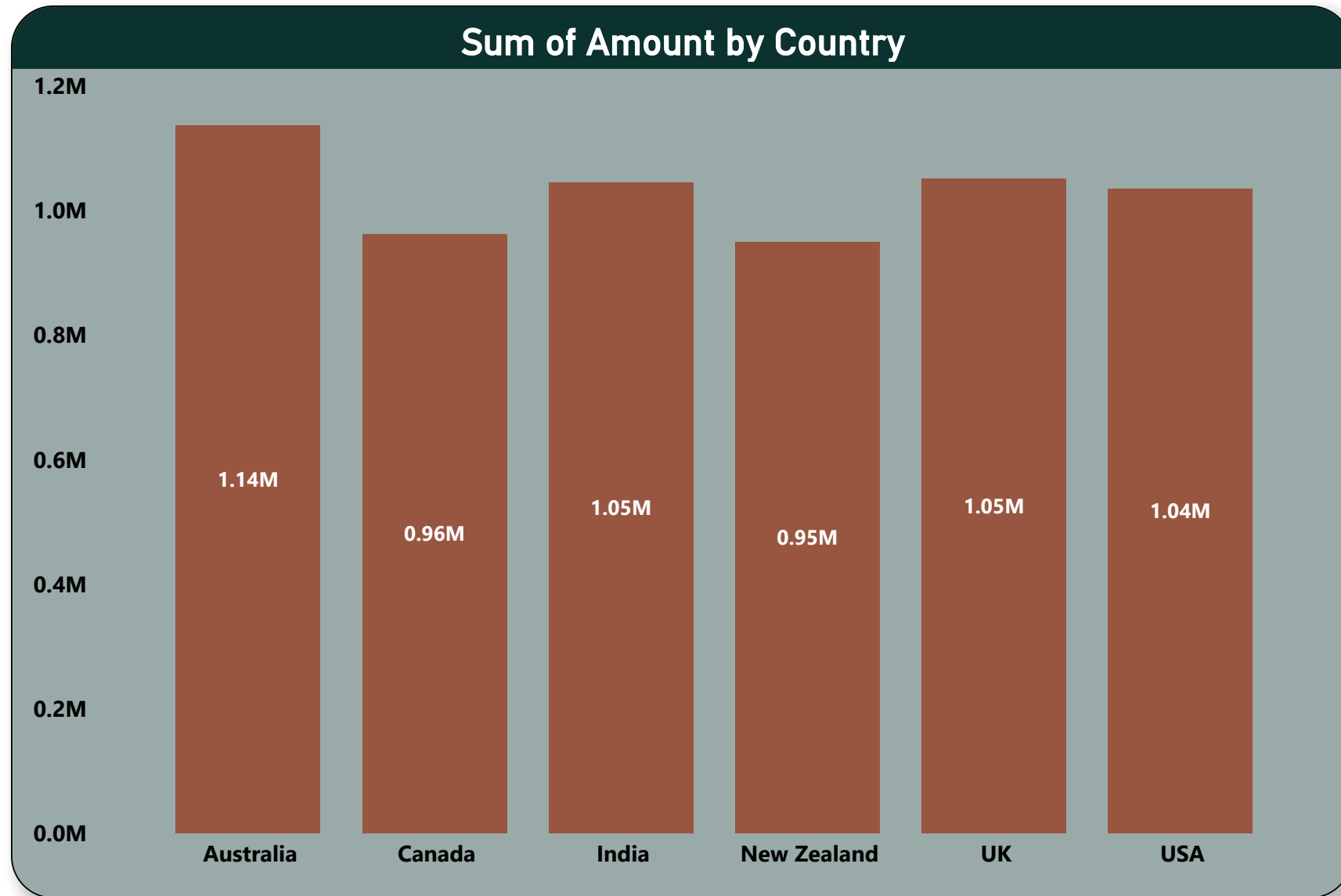
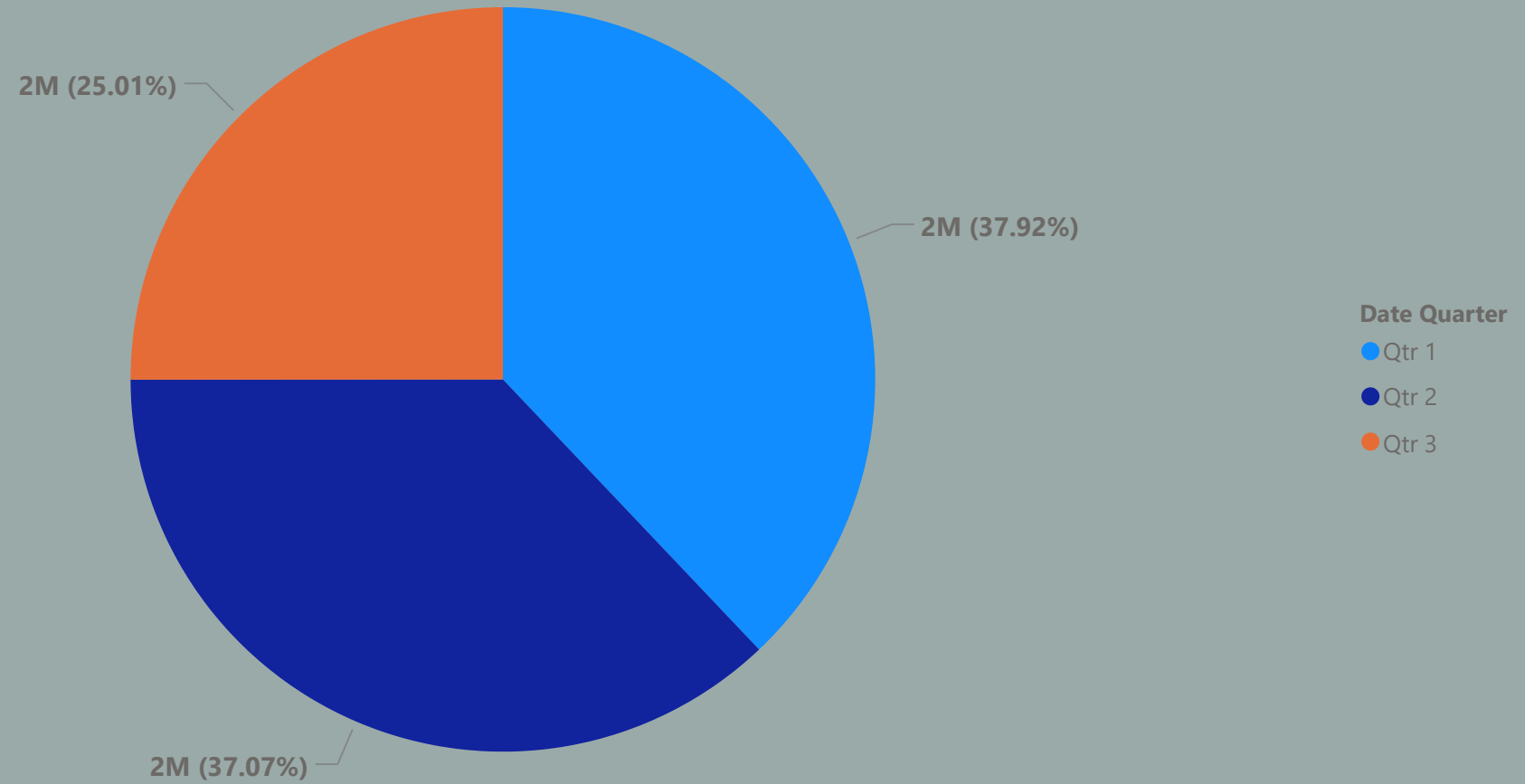


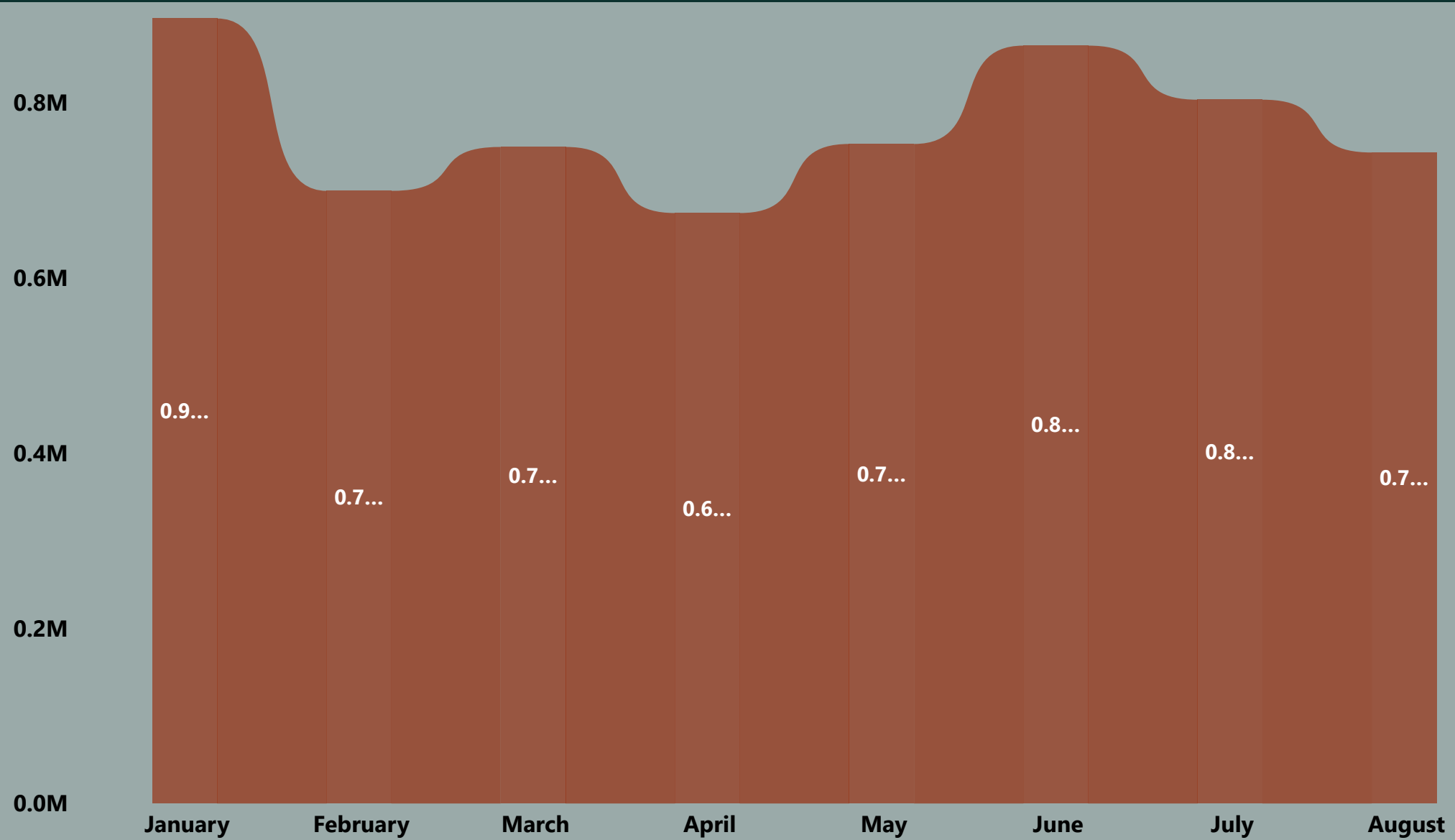
Sum of Amount	Sum of Boxes Shipped	Year	Quarter	Month	Day	Product	Sales Person
9310	282	2022	Qtr 1	January	3	99% Dark & Pure	Dotty Strutley
7154	348	2022	Qtr 1	January	3	Caramel Stuffed Bars	Andria Kimpton
3437	46	2022	Qtr 1	January	3	Raspberry Choco	Dotty Strutley
3745	170	2022	Qtr 1	January	3	Smooth Sliky Salty	Marney O'Brien
3528	336	2022	Qtr 1	January	3	Spicy Special Slims	Marney O'Brien
9982	187	2022	Qtr 1	January	3	White Choc	Camilla Castle
3269	226	2022	Qtr 1	January	3	White Choc	Ches Bonnell
3024	23	2022	Qtr 1	January	4	50% Dark Bites	Gunar Cockshoot
2534	219	2022	Qtr 1	January	4	99% Dark & Pure	Jehu Rudeforth
12516	212	2022	Qtr 1	January	4	Baker's Choco Chips	Brien Boise
6566	99	2022	Qtr 1	January	4	Caramel Stuffed Bars	Barr Faughny
14525	92	2022	Qtr 1	January	4	Choco Coated Almonds	Ches Bonnell
5733	348	2022	Qtr 1	January	4	Choco Coated Almonds	Dotty Strutley
5320	180	2022	Qtr 1	January	4	Mint Chip Choco	Jehu Rudeforth
8204	204	2022	Qtr 1	January	4	Organic Choco Syrup	Andria Kimpton
371	229	2022	Qtr 1	January	4	Organic Choco Syrup	Dennison Crosswaite
8092	178	2022	Qtr 1	January	4	Peanut Butter Cubes	Jan Morforth
2226	46	2022	Qtr 1	January	4	Smooth Sliky Salty	Wilone O'Kielt
8064	134	2022	Qtr 1	January	4	Spicy Special Slims	Rafaelita Blaksland
5173	129	2022	Qtr 1	January	5	Almond Choco	Gunar Cockshoot
2541	27	2022	Qtr 1	January	5	Eclairs	Jan Morforth
14091	281	2022	Qtr 1	January	5	Fruit & Nut Bars	Madelene Upcott
7357	48	2022	Qtr 1	January	5	White Choc	Karlen McCaffrey
4676	84	2022	Qtr 1	January	7	99% Dark & Pure	Curtice Advani
1687	520	2022	Qtr 1	January	7	After Nines	Kelci Walkden
2303	33	2022	Qtr 1	January	7	Organic Choco Syrup	Barr Faughny
7063	104	2022	Qtr 1	January	10	70% Dark Bites	Van Tuxwell
5642	9	2022	Qtr 1	January	10	Almond Choco	Gigi Bohling
2702	24	2022	Qtr 1	January	10	Drinking Coco	Dennison Crosswaite
<b>6183625</b>	<b>177007</b>						



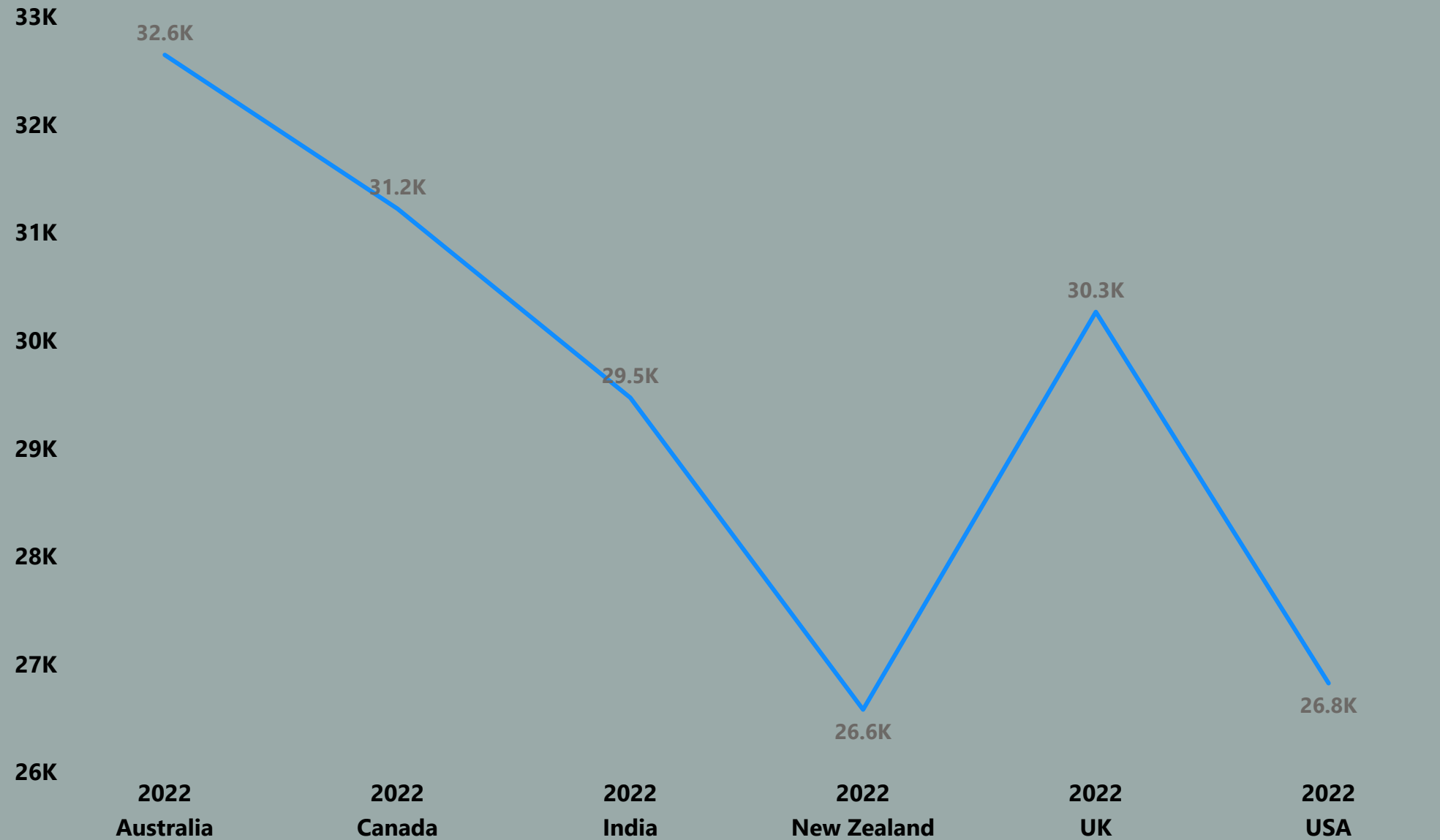
## Sum of Amount by Quarter



## Sum of Amount and First Country by Month



## Sum of Boxes Shipped by Country and Year



Data

KPI-1

KPI-2

KPI-3

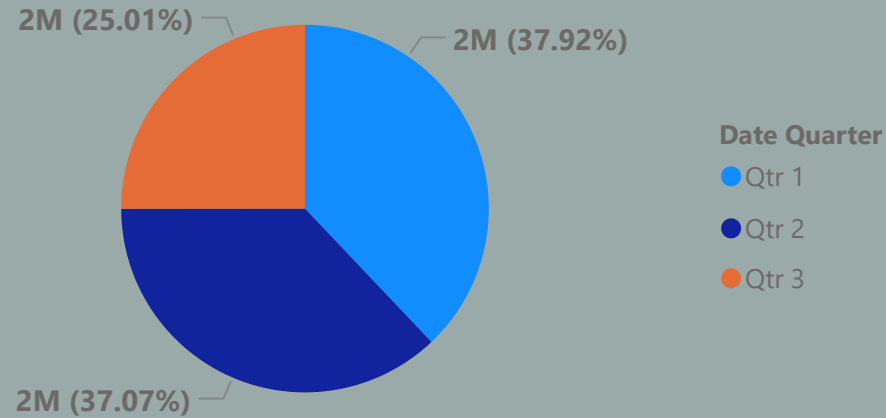
KPI-4

Dashbord

## Sales Data Of Store

Clear all slicers

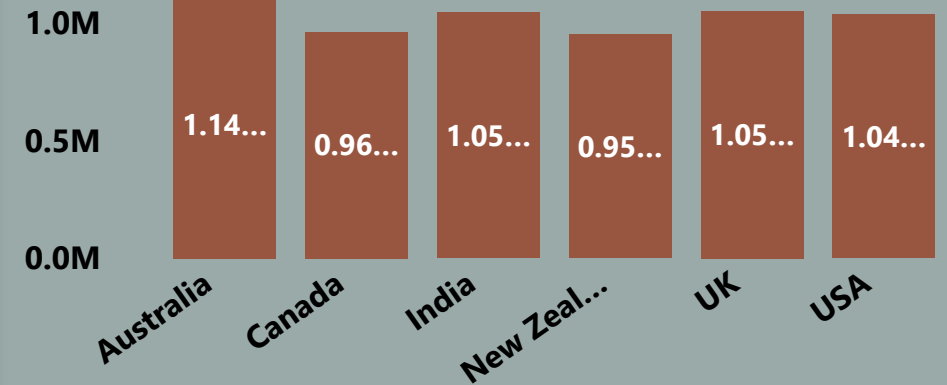
## Sum of Amount by Quarter



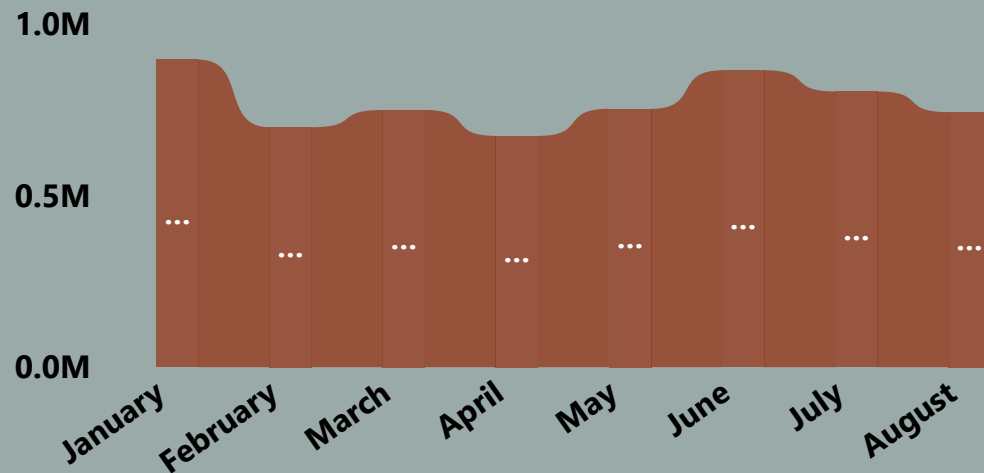
## Boxes Shipped

- ☐ 1
- ☐ 2
- ☐ 3
- ☐ 4
- ☐ 5
- ☐ 6
- ☐ 7
- ☐ 8
- ☐ 9

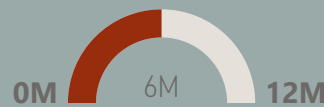
## Sum of Amount by Country



## Sum of Amount and First Country by Month



## Sum of Amount



## Country

- ☐ Australia
- ☐ Canada
- ☐ India

## Sum of Boxes Shipped by Country and Year

