

User Manual for

Alphageek Sales Mobile Application

Introduction

About Alphageek Software

Alphageek software is a web-based modern technology to conduct all essential operations which include managing all merchandising and sales works smoothly and efficiently with sales application.

It's a digital solution for managing the desired tasks for different client and project in a structural way.

The role permission system makes this system more compatible and practical controlling for multiple users with required privacy.

User Characteristics

Alphageek sales application is designed for multiple users at a time.

Key Features

The highlighting features of Sales application are enlisted below.

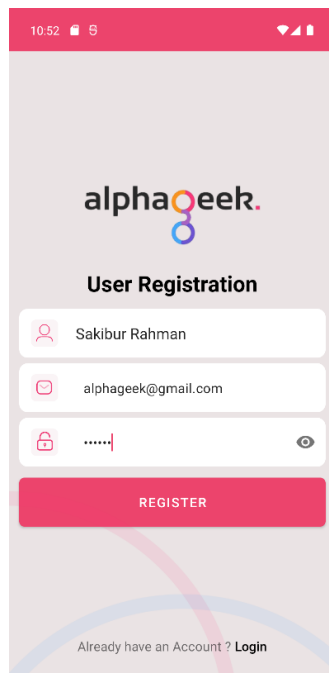
Modules

Sales and Order Generator

Sales Invoice

Inventory Management

Signup page



10:52

alpha**g**ee**k**.


User Registration

REGISTER

Already have an Account ? [Login](#)

A new user will type name, email address and password. Then click on Registration button.

Login Page



10:51

alpha**g**ee**k**.

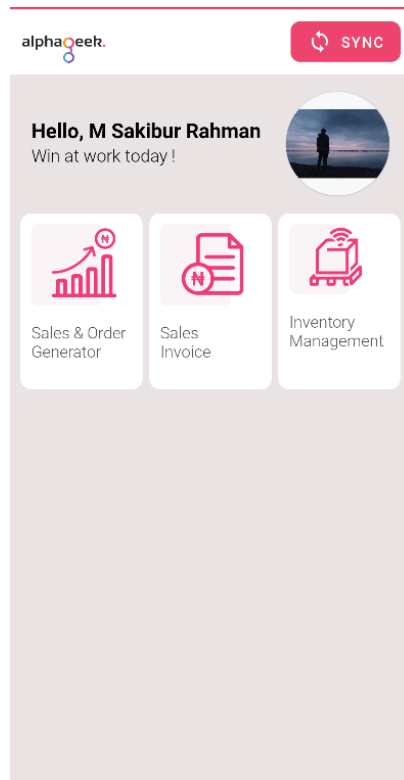
User Login

LOGIN

Don't have an Account ? [SignUp](#)

User will type email address and password. A device request will be sent to sales admin of alphageek. After making active user and accept device request, user can log in to the mobile application.

Main Dash board



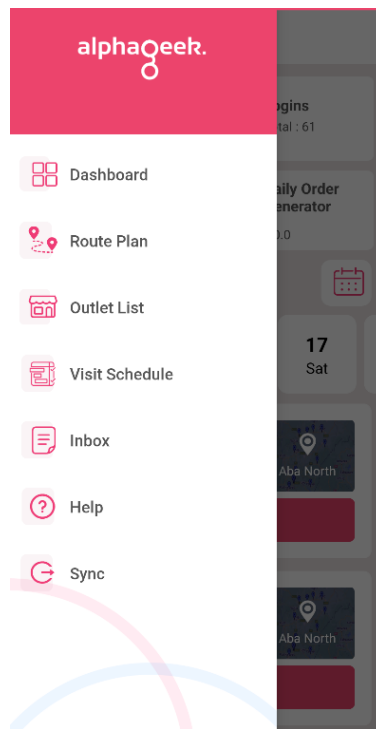
Sales application main dash board has three modules, profile and sync button.

Sales & Order Generator

Sales Invoice

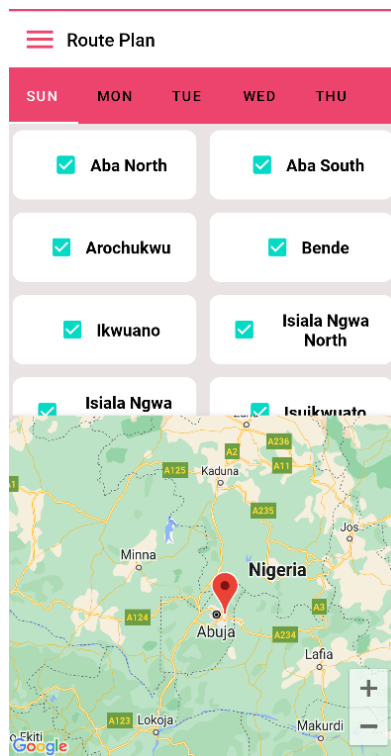
Inventory Management

Side Menu bar




Sales application side menu bar contains Route Plan, Outlet List, Visit Schedule, Inbox, Help, Sync sub module.

Route Plan




User can see the day wise route plan area in the map allocated for him/her by the admin.


Outlet List

 Outlet List


Hafij Store Sales
666,sss
phone : 07029456123




daud store image
b fdg654,f bd245
phone : 07020702070




abc up
654556,tghfgh
phone : 12598834512




OUTLET 420
NULL
phone : 1712575851




TT-Outlet
NULL
phone : 1213245678985



T-Outlet-Two
NULL
phone : 3333366666




OUTLET 420



CREATE OUTLET

User can see the list of outlet under the route plan he/she allocated.

 Update Outlet

Outlet Classification

Supermarket

Open Market

Basic Information

Hafij Store Sales

07029456123

Note

Location Information

666

User can update the outlet information.

Create Outlet

Outlet Classification

Supermarket

Modern Trade

Basic Information

Test

07025858525

Note
demo

Location Information

98

User can create outlet as well.

Visit Schedule

TODAY

CALENDER

Test Outlet

123,Bazzar road
Date : 2022-12-14
Time : 09:35:00

Aba North

Visit Schedule

Bdtask Outlet

Road 2,2/3
Date : 2022-12-14
Time : 09:37:00

Aba North

Visit Schedule

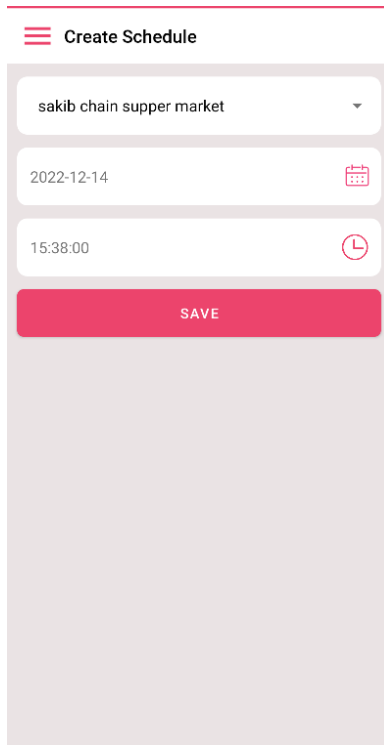
November rain shop

Date : 2022-12-14
Time : 09:38:00

Aba North

Visit Schedule

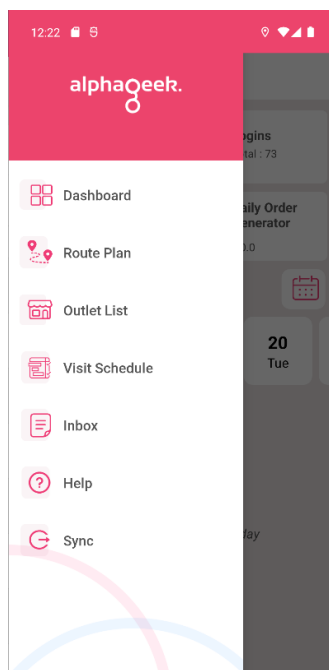
CREATE SCHEDULE



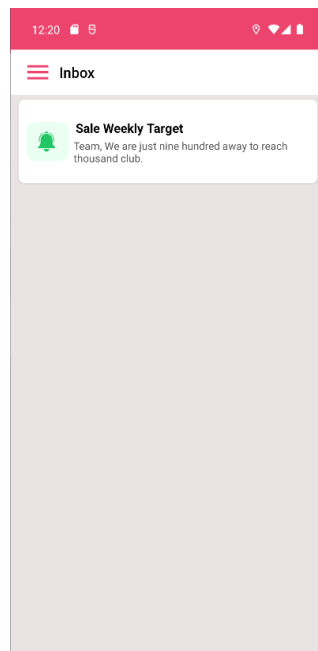
The image shows a mobile application screen titled "Create Schedule". At the top, there is a hamburger menu icon and the title "Create Schedule". Below the title, there are three input fields: the first contains "sakib chain supper market" with a dropdown arrow; the second contains the date "2022-12-14" with a calendar icon; the third contains the time "15:38:00" with a clock icon. At the bottom of these fields is a red button labeled "SAVE".

User can create visit schedule

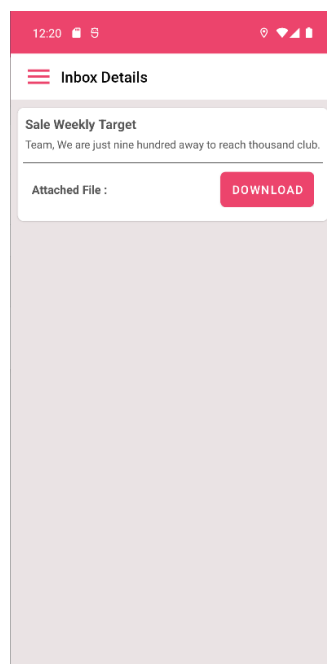
Inbox



Admin can send message to user. User have to open side menu bar and click on inbox button.

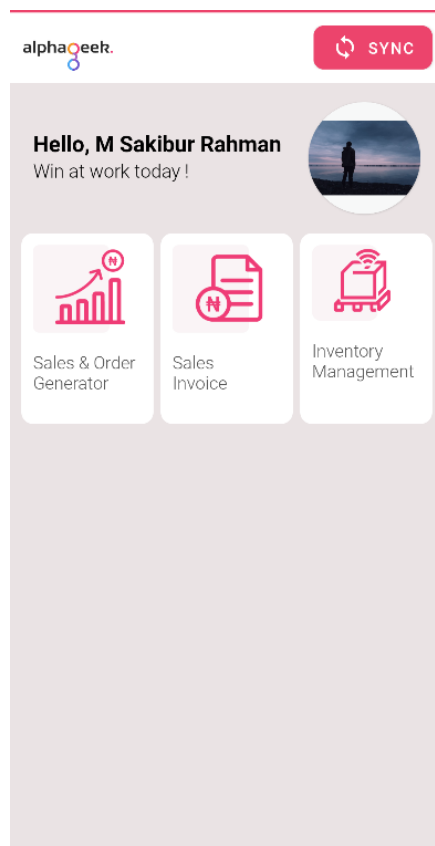


In this inbox screen user will find messages.

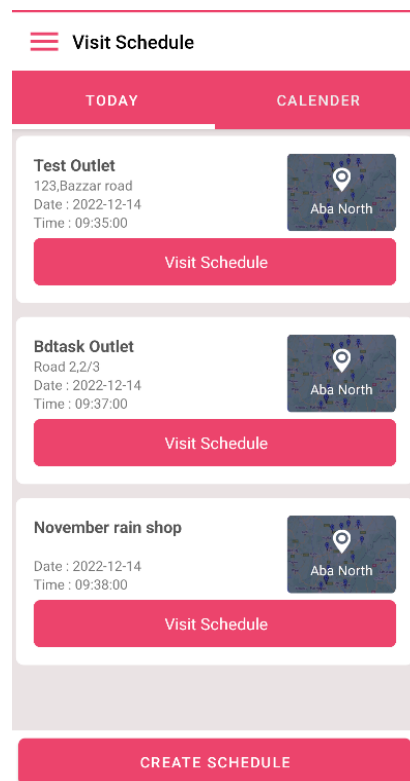


User can view the message detail and download the attachment.

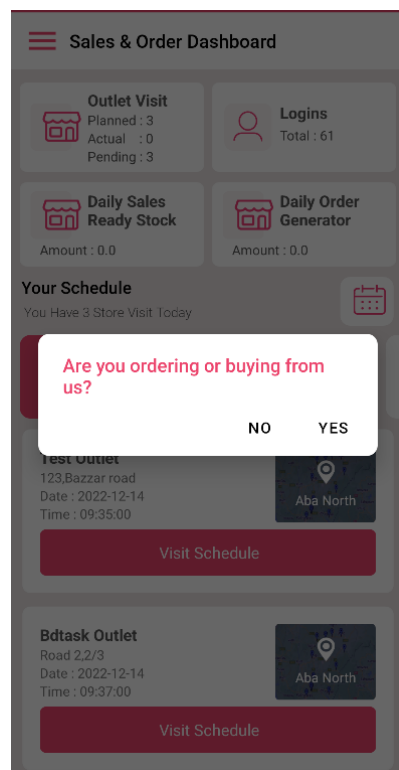
No sale visit



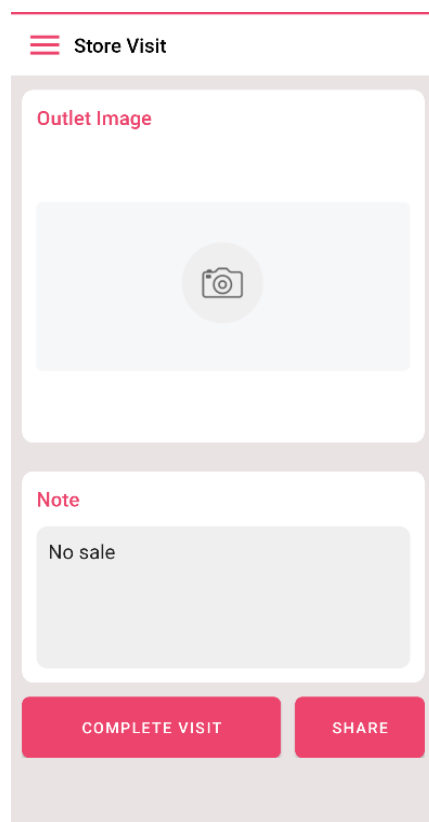
User have to go to the main dash board and click on sales & order generator module, press sync button if needed.



From the visit schedule list user have to pick a planned visit schedule.

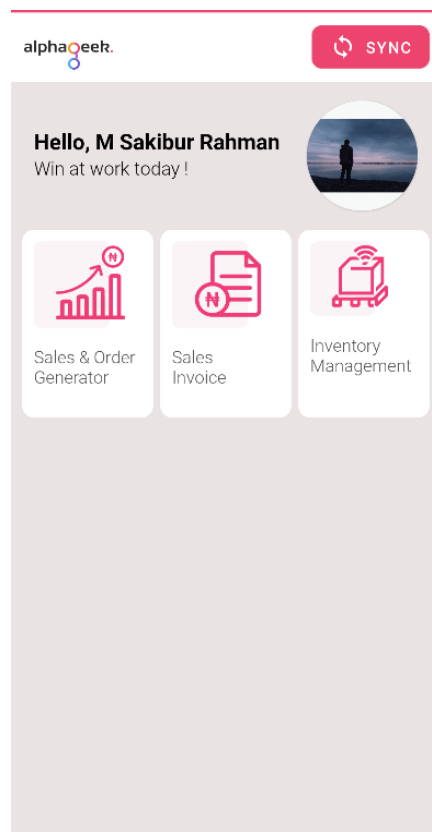


A pop up message will be appeared. For no sale visit user have to click on No.

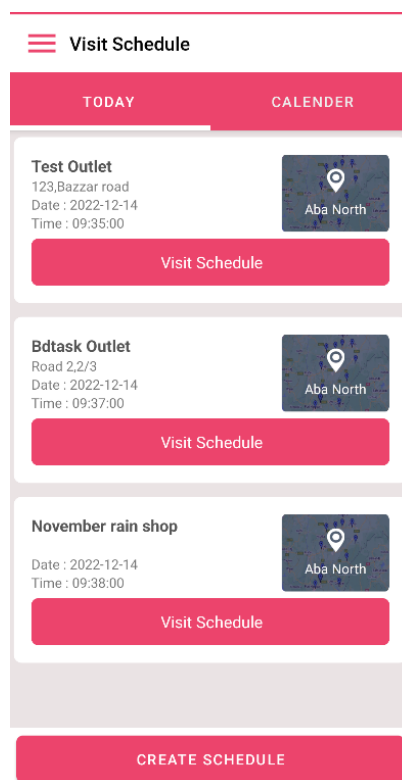


In No Sale visit, user have to take a image and note. If user want to share this data, he/she has to click on Share button. If user want to complete the visit, he/she have to click on complete visit.

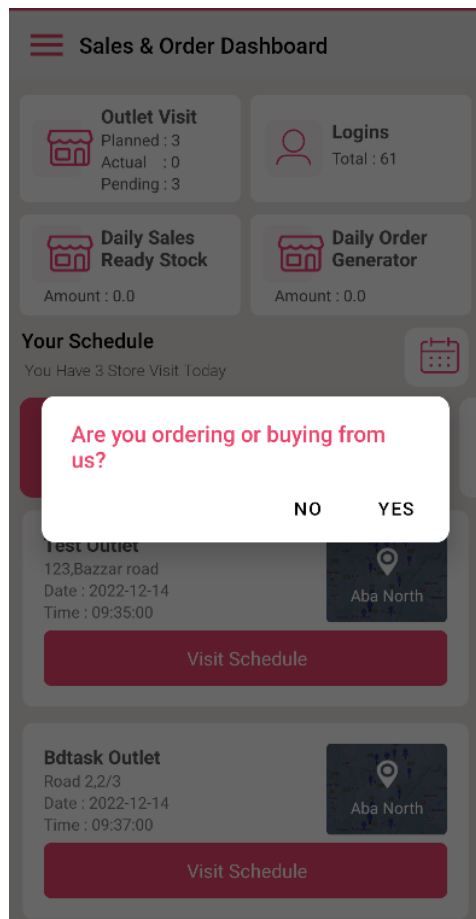
Ready Stock Sale Visit



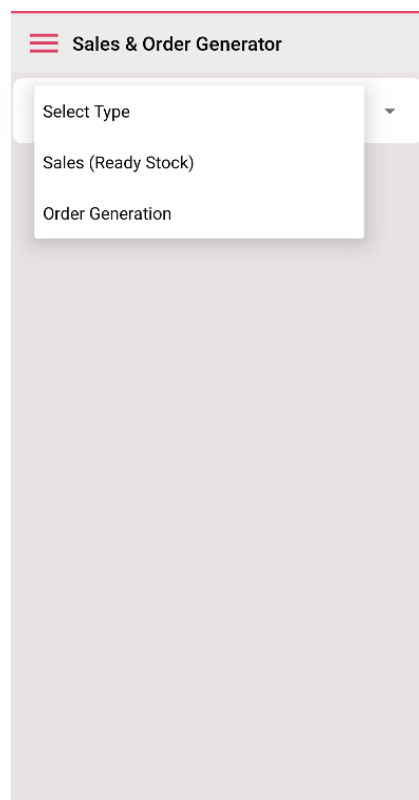
User have to go to the main dash board and click on sales & order generator button, press sync button if needed.



User have to pick a planned visit schedule.



User have to press on Yes button for ready stock sale.



User have to select sale type. User will select ready stock sale.

Sales & Order Generator

Sales (Ready Stock) ▼

PZ

Test Brands

Unilever Deodorant

Competition Brand

Sony

Brand 123

Panda

sam

Prem. Cool Ult 60g

Dettol

Premier Cool (PZ)

Carex Soap (PZ)

Morning Fresh (PZ)

Carex Soap

Price

Price


Price

Price


Price

User will choose the brand name from the drop box.


Sales & Order Generator

 Morning Fresh 1000ml Antibacterial

Case	Unit	Price per unit	Cost Price
3	Unit	4.0	144.0

 Robb Small Cylinder

Case	Unit	Price per unit	Cost Price
1	Unit	4.0	96.0

 Carex Antibacterial Original 110g

Case	Unit	Price per unit	Cost Price
2	Unit	100.0	9600.0

Total Sale **9883.0**

Due Amount **9883.0**

Change Amount **0.0**

Payment Type **Select** ▼

Amount Paid **Cash** Paid

SAVE & CONTINUE Bank

User will fill up the case of available product for ready stock sale. Payment type and amount paid field will be fill up by the user.

Sales & Order Generator

No image

Robb Small Cylinder

Case	Unit	Price per unit	Cost Price
1	Unit	4.0	96.0

No image

Carex Antibacterial Original 110g

Case	Unit	Price per unit	Cost Price
2	Unit	100.0	9600.0

Total Sale

9883.0

Due Amount

0.0

Change Amount

117.0

Payment Type

Cash

Amount Paid

10000

1	2	3	-
4	5	6	=
7	8	9	✕
,	0	.	✓

User have collect full payment while doing ready stock sale.

Images & Notes

Outlet Image

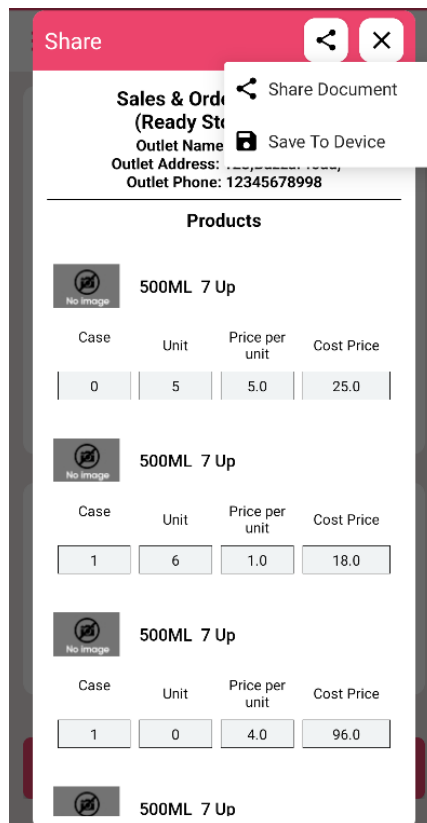
Note

ready stock sale

COMPLETE VISIT

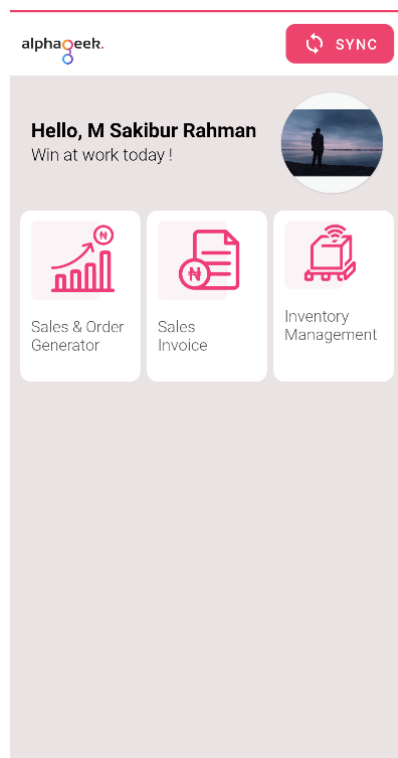
SHARE

While doing ready stock sale, user will capture an image and note.

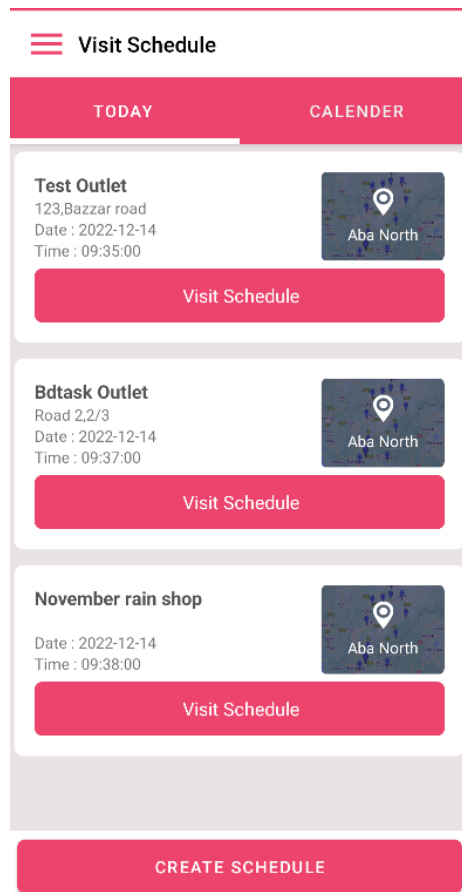


If user want to share this information, he/she will press share button and press complete visit button.

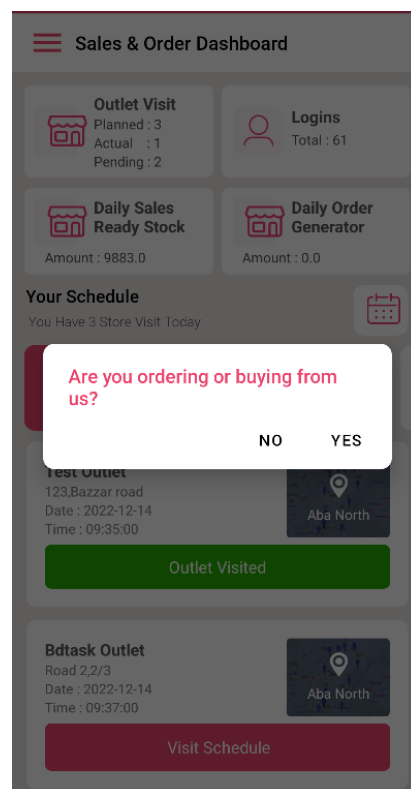
Order Generator



User have to go to main dash board for order generator visit, press sync button if needed.



User have to pick planned visit schedule for order generator visit.



User have to press yes button to start order generator visit.

Sales & Order Generator

Select Type

Sales (Ready Stock)

Order Generation

User will choose order generator from drop box.

Sales & Order Generator

Case	Unit	Price per unit	Cost Price
2	Unit	4.0	192.0

No image

Carex Antibacterial Original 110g

Case	Unit	Price per unit	Cost Price
1	Unit	100.0	4800.0

Total Sale

5264.0

Due Amount

5264.0

Change Amount

0.0

Payment Type

Select

Amount Paid

Cash

Bank

SAVE & CONTINUE

1

2

3

-

4

5

6

=

7

8

9

✕

,

0

.

→

User have to input unit, case quantity of product for order generator sale.

Sales & Order Generator

Case	Unit	Price per unit	Cost Price
2	Unit	4.0	192.0

Carex Antibacterial Original 110g

Case	Unit	Price per unit	Cost Price
1	Unit	100.0	4800.0

Total Sale

5264.0

Due Amount

264.0

Change Amount

0.0

Payment Type

Cash

Amount Paid

5000

SAVE & CONTINUE

1

2

3

-

4

5

6

←

7

8

9

✕

,

0

.

✓

User will input full or partial amount while doing order generator works.

Sales & Order Generator

Morning Fresh 1000ml Antibacterial

Case	Unit	Price per unit	Cost Price
Case	Unit	4.0	0.0

Create

Order Product Delivery Schedule

2022-12-14

17:40:00

CANCEL

SAVE

Due Amount

32.0

Change Amount

0.0

Payment Type

Cash

Amount Paid

100

SAVE & CONTINUE

User will create order product delivery schedule.

Sales & Order Dashboard

Outlet Visit

Planned : 5
Actual : 4
Pending : 1

Logins

Total : 63

Daily Sales Ready Stock

Amount : 9883.0

Daily Order Generator

Amount : 5348.0

November rain shop

Date : 2022-12-14
Time : 09:38:00

Aba North

Outlet Visited

TT-Outlet
Re-52, Bazzar Road
Date : 2022-12-14
Time : 17:34:00

Aba North

Outlet Visited

TT-Outlet
Re-52, Bazzar Road
Date : 2022-12-14
Time : 17:34:00

Aba North

Order Visit Schedule

From the visit schedule list, user will pick the order.

Order Product Delivery

No image

Premier Cool Odour Defence 65g

Case	Unit	Price per unit	Cost Price
1	0	12.0	12.0

Due Amount

0.0

Change Amount

3.0

Payment Type

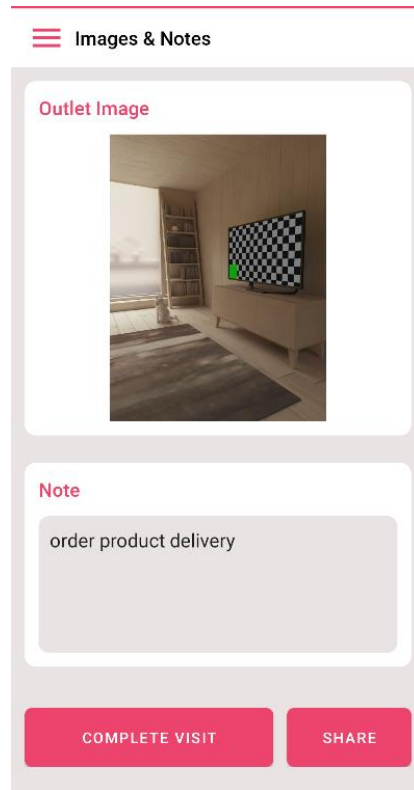
Select

Amount Paid

5

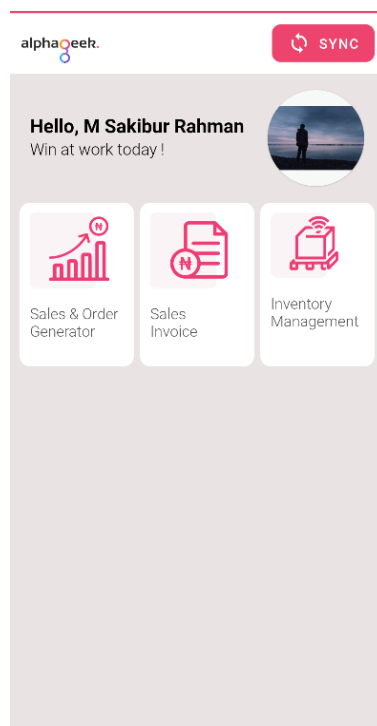
SAVE & CONTINUE

User will collect due amount (if any) and press save & continue button.



User will capture a image and note. If user want to share this info., he/she will press share button.

Sales Invoice



User will go to main dash board and click sales invoice module, press sync button if needed.

Sales Invoice	
Order ID	1670052012085
Order Type	Ready Stock Sales
Order Date	2022-12-03 13:18:00
Outlet Name	sakib mall
Outlet Phone	07021818181
Grand Total	1200.0
Order ID	1670052094136
Order Type	Order Generation
Order Date	2022-12-03 14:19:00
Outlet Name	sakib chain supper market
Outlet Phone	07029494941
Grand Total	14400.0
Order ID	1670052166747
Order Type	Order Product Delivery
Order Date	2022-12-03 21:55:00
Outlet Name	sakib chain supper market
Outlet Phone	07029494941
Grand Total	18000.0
Order ID	1670052229601
Order Type	Order Generation
Order Date	2022-12-03 13:23:00
Outlet Name	Bdtask Outlet
Outlet Phone	01712575851

User can search desired invoice by searching from this list.

Sales Invoice

Invoice

alpha

Africa,

Email : alphageek@gmail.com

Date : 2022-12-03 13:18:00

Outlet Name : sakib mall

Share Document

Save To Device

SL	Product Name	Unit	Case	Price
1	Premier Cool Odour Defence 65g	0	10	1200.0
Grand Total				1200.0
Paid Amount				1500.0
Due Amount				0.0
Change Amount				300.0

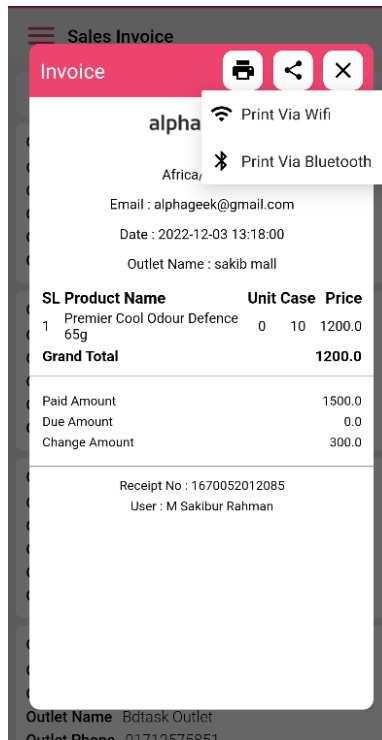
Receipt No : 1670052012085

User : M Sakibur Rahman

Outlet Name Bdtask Outlet

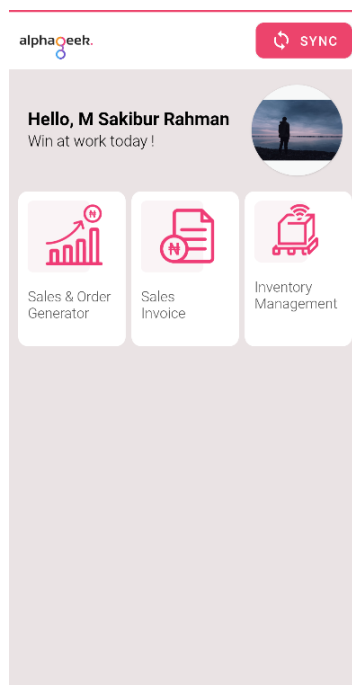
Outlet Phone 01712575851

If user want to share this invoice he/she need to press the share button and select share type.



User can print the invoice by pressing print button. He/she may choose printer type.

Inventory Management




User will go to the main dash board and click on inventory management module, press sync button if needed.

Inventory Management

Pending Requests

Get Inventory




Premier Cool Odour Defence 65g

Nestle Client

Case Qty: 91

Unit Qty: 4




Prem. Cool Spot 60g

PZ GOC Lagos

Case Qty: 10

Unit Qty: 0




Morning Fresh Original 200ml

PZ GOC Lagos

Case Qty: 10

Unit Qty: 0




Canoe 130g Bar Soap

Nestle Client

Case Qty: 0

Unit Qty: -14



Morning Fresh 1000ml Antibacterial

Nestle Client


Case Qty: 464

Unit Qty: 77

Robb Small Cylinder

In this list available product for ready stock sale, unit and case quantity are visible.


Get Inventory Request



Premier Cool Odour Defence 65g

Case


Unit



Canoe 130g Bar Soap

Case


Unit



Morning Fresh 1000ml Antibacterial

Case


Unit



Robb Small Cylinder

Case


Unit



Carex Antibacterial Original 110g

Case

Unit



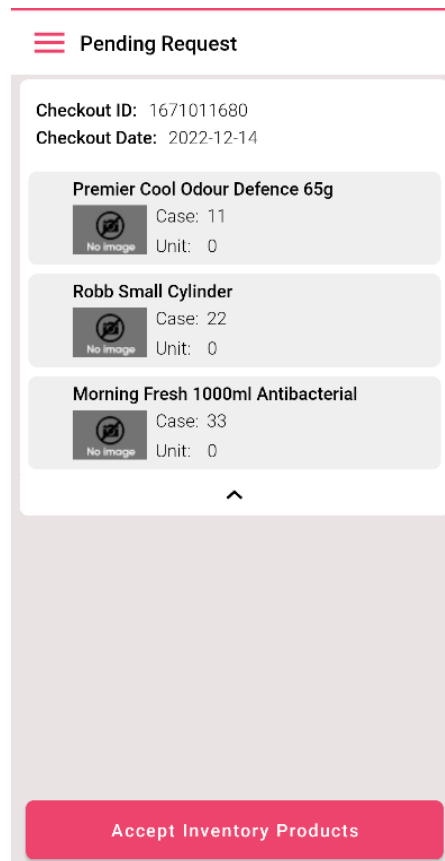
Unilever Deo

CANCEL

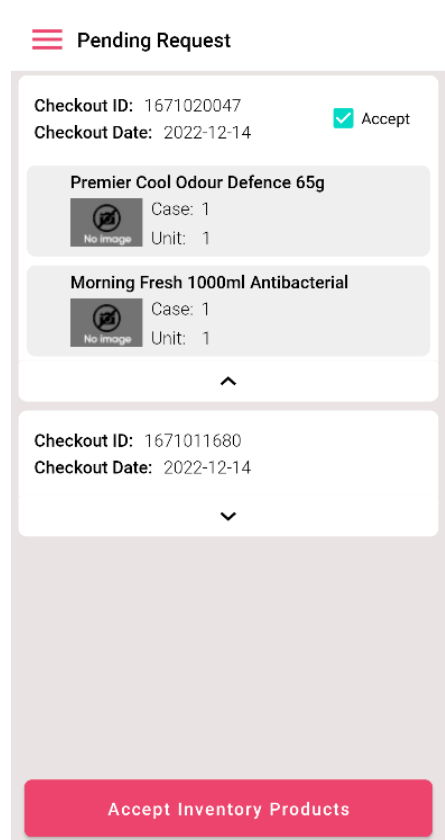
REQUEST

Robb Small Cylinder

User can place an inventory request to sales admin.

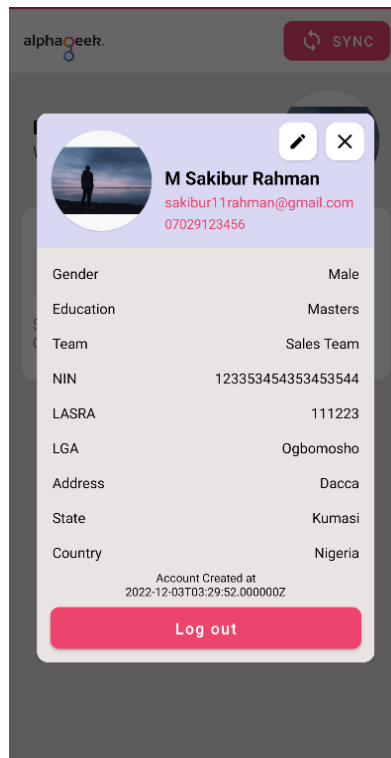


User can see the inventory request status.

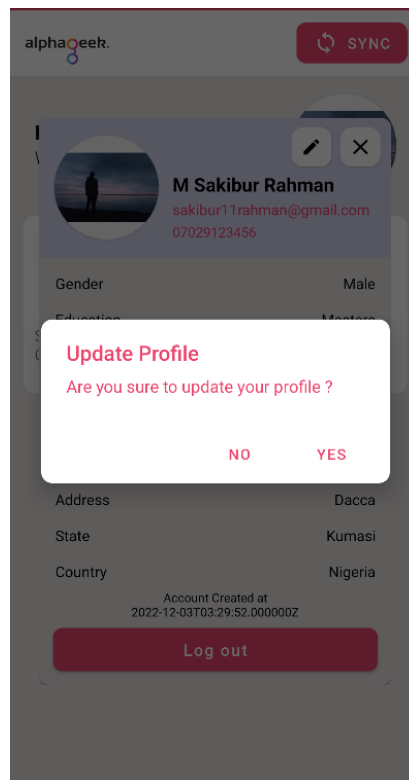


User can accept inventory product.

User Profile Update



User can view, update own profile. User can Logout by pressing logout button.



User can update own profile information by pressing yes button.

←

Guarantor Information

✓

✓

✓

4

Personal

Identification

Accounts


Guarantors

abc

07029124578

demosale@gmail.com

NID



Upload Guarantor Document

NEXT

User can update personal, identification, accounts, guarantor information.