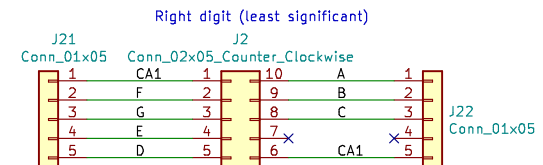
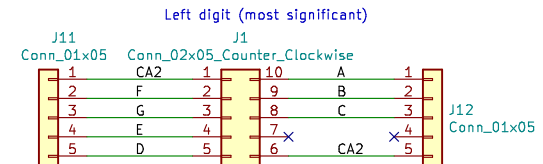
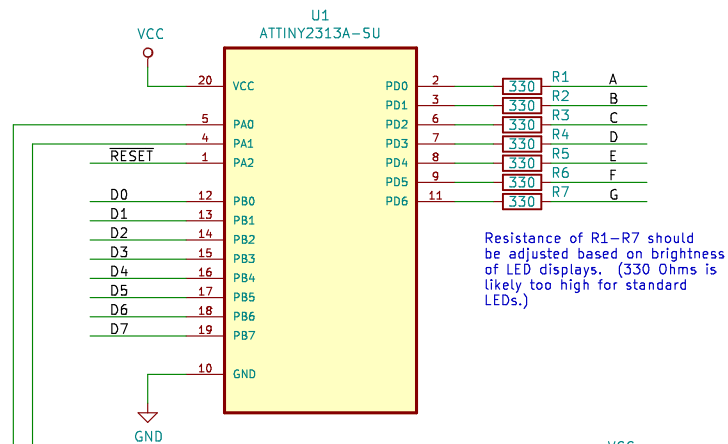
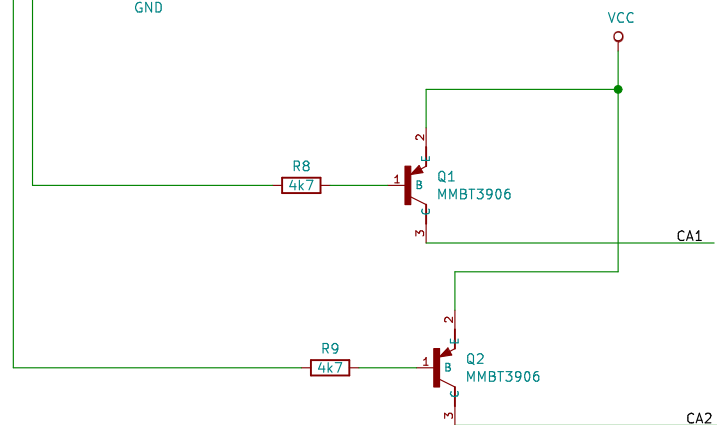
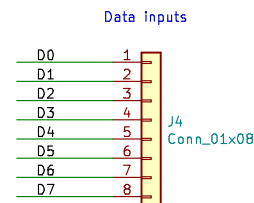


Hex displays are HDSP-F501 or similar (DIP 10, common anode). Adjust current limiting resistors (R1-R7) to suit.



Use J1 and J2 for 0.3" DIP-10 displays.  
Use J11/J12 and J21/J22 for 0.2" DIP-10 displays.



Copyright (c) 2021, David H. Hovemeyer  
Open source hardware  
[https://ohwr.org/cern\\_ohl\\_p\\_v2.txt](https://ohwr.org/cern_ohl_p_v2.txt)

**daveho hacks**

Sheet: /

File: hexdisplay8.sch

**Title: 8 bit hex display**

Size: USLetter Date:  
KiCad E.D.A. kicad 5.1.10-88a1d61d5888ubuntu20.04.1

Rev:  
Id: 1/1