
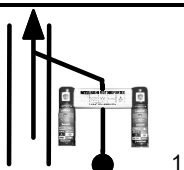
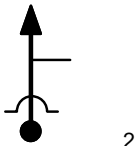






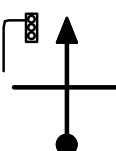





MITSUBISHI MOTORSPORTS 2024 JOAO_PESSOA

DISTÂNCIA	TULIPA	MÉDIA	TEMPO	OBSERVAÇÕES
				
				
				Início de Prova
0.000 0.000 0.000		D 35 Min	0.00.00 D1	JOAO_PESSOA_2024 - PRO PAÇO DOS LEÕES
				ZERE SEU HODÔMETRO
0.169 0.169				LOMBADA
0.499 0.668				LOMBADA CONTINUE NA AVENIDA
0.440 1.108				PLACA SHOPPING MANGABEIRA
0.135 1.243				
0.855 2.098				SIGA EM FRENTE
0.293 2.391				LOMBADA
0.723 3.114				POSTO

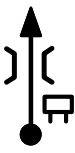
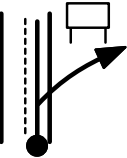
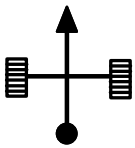
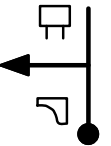
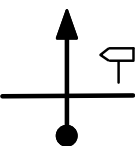





MITSUBISHI MOTORSPORTS 2024 JOAO_PESSOA

DISTÂNCIA	TULIPA	MÉDIA	TEMPO	OBSERVAÇÕES
1.012 4.126	 RADAR 9			RADAR DE 50KM/H
0.804 4.930	 10			
0.487 5.417	 11			SOB O VIADUTO
0.390 5.807	 12			RADAR DE 50KM/H
1.608 7.415	 13			
0.387 7.802	 14			LOMBADA CONTINUE EM FRENTE
0.311 8.113	 15			SEMÁFORO
0.379 8.492	 16			SOB VIADUTO
0.523 9.015	 17			
0.123 9.138	 18			OBRAS ENTRE COM CUIDADO

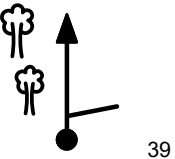

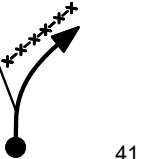


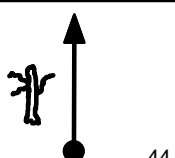

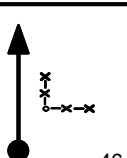


MITSUBISHI MOTORSPORTS 2024 JOAO_PESSOA

DISTÂNCIA	TULIPA	MÉDIA	TEMPO	OBSERVAÇÕES
0.444 9.582	 19			POSTO
2.883 12.465	 20			CONTINUE EM FRENTE
0.461 12.926	 21			SAIA SENTIDO LITORAL SUL
0.303 13.229	 22			ENTRE COM CUIDADO RODOVIA BR- 101
1.393 14.622	 RADAR 23			RADAR 50 KM/H
0.645 15.267 AFER	 24			INÍCIO DA AFERIÇÃO PLACA KM 90 JUNTO A PASSARELA
0.839 16.106	 25			POSTO SHELL CONTINUE NA RODOVIA
0.209 16.315 AFER	 26			PLACA KM91 SAIA PARA O ACOSTAMENTO
1.018 17.333	 RADAR 27			RADAR 50 KM/H
0.017 17.350	 28			


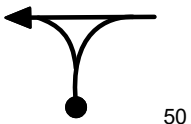

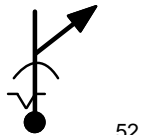

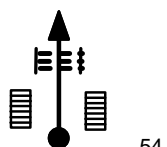

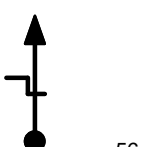
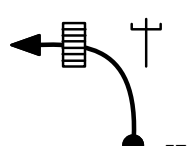

MITSUBISHI MOTORSPORTS 2024 JOAO_PESSOA

DISTÂNCIA	TULIPA	MÉDIA	TEMPO	OBSERVAÇÕES
0.878 18.228 AFER	 29			PLACA AZUL ANTES DA PONTE FINAL DA AFERIÇÃO
0.171 18.399	 30			OUTDOOR
2.413 20.812	 31			
0.833 21.645	 32			PLACA CHACARA N. S. DE FÁTIMA
0.326 21.971 0.000	 33	V 39 Km/h	0.35.00 v2	PARE E ZERE NA SETA USE 4 X 4 L / LOCK / SNOW AGUARDE SEU TEMPO ZERE SEU HODÔMETRO
0.310 0.310	 34	V 27 Km/h	0.35.29 v3	DEVAGAR
0.136 0.446	 35	V 39 Km/h	0.35.47 v4	
0.103 0.549	 36	V 42 Km/h	0.35.56 v5	
0.197 0.746	 37	V 45 Km/h	0.36.13 v6	
0.108 0.854	 38		0.36.22	DEVAGAR SEM VISÃO



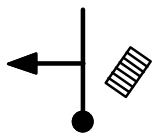

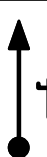


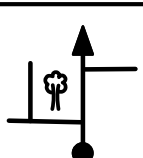

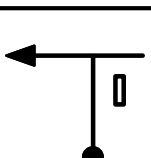
MITSUBISHI MOTORSPORTS 2024 JOAO_PESSOA

DISTÂNCIA	TULIPA	MÉDIA	TEMPO	OBSERVAÇÕES
0.142 0.996 AFER		V 33 Km/h	0.36.33 v7	NA 1ª GRANDE ARVORE
0.105 1.101			0.36.45	
0.126 1.227			0.36.58	CERCA
0.043 1.270			0.37.03	
0.099 1.369		V 42 Km/h	0.37.14 v8	
0.162 1.531		V 48 Km/h	0.37.28 v9	ÀRVORE SECA
0.146 1.677		V 33 Km/h	0.37.39 v10	À FRENTE
0.306 1.983 AFER		V 24 Km/h	0.38.12 v11	NO INICIO DA CERCA
0.174 2.157		V 21 Km/h	0.38.38 v12	
0.040 2.197		V 15 Km/h	0.38.45 v13	RIACHO À FRENTE



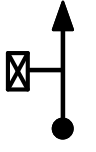

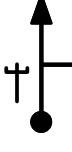



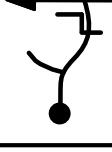

MITSUBISHI MOTORSPORTS 2024 JOAO_PESSOA

DISTÂNCIA	TULIPA	MÉDIA	TEMPO	OBSERVAÇÕES
0.049 2.246 AFER		V 24 Km/h	0.38.57 v14	NA GRANDE ARVORE
0.059 2.305			0.39.06	
0.185 2.490		V 33 Km/h	0.39.33 v15	PALMEIRA
0.078 2.568		V 18 Km/h	0.39.42 v16	VALETA LONBA DEVAGAR
0.048 2.616		V 21 Km/h	0.39.51 v17	
0.302 2.918		V 27 Km/h	0.40.43 v18	CRUZE COLCHETE
0.071 2.989			0.40.53	SEM VISÃO
0.060 3.049			0.41.01	DEGRAU
0.098 3.147		V 12 Km/h	0.41.14 v19	PORTÃO ESTREITO DEVAGAR
0.026 3.173		V 48 Km/h	0.41.22 v20	1ª PALMEIRA





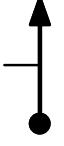

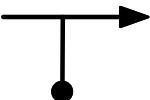



MITSUBISHI MOTORSPORTS 2024 JOAO_PESSOA

DISTÂNCIA	TULIPA	MÉDIA	TEMPO	OBSERVAÇÕES
0.215 3.388	 59		0.41.38	
0.230 3.618	 60	V 21 Km/h	0.41.55 V21	
0.033 3.651	 61		0.42.01	
0.018 3.669	 62	V 30 Km/h	0.42.04 V22	
0.213 3.882	 63	V 36 Km/h	0.42.29 V23	
0.176 4.058	 64		0.42.47	
0.070 4.128	 65	V 42 Km/h	0.42.54 V24	
0.328 4.456	 66	V 36 Km/h	0.43.22 V25	
0.305 4.761	 67	V 21 Km/h	0.43.52 V26	
0.108 4.869	 68	V 18 Km/h	0.44.11 V27	ESTRADA PRINCIPAL


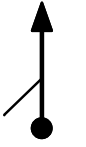
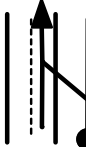

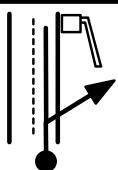

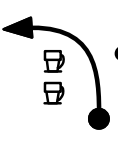


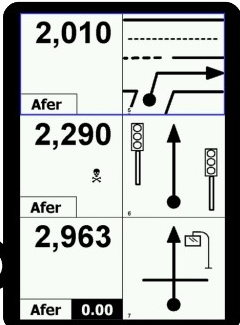

MITSUBISHI MOTORSPORTS 2024 JOAO_PESSOA

DISTÂNCIA	TULIPA	MÉDIA	TEMPO	OBSERVAÇÕES
0.037 4.906	 69	V 39 Km/h	0.44.18 v28	
0.227 5.133	 70	V 33 Km/h	0.44.39 v29	
0.101 5.234	 71	V 36 Km/h	0.44.50 v30	
0.133 5.367	 72		0.45.04	
0.175 5.542	 73		0.45.21	
0.213 5.755	 74	V 21 Km/h	0.45.42 v31	
0.087 5.842 0.000	 75	V 24 Km/h	0.45.57 v32	ZERE SEU HODÔMETRO
0.145 0.145	 76		0.46.19	
0.129 0.274	 77		0.46.38	SUBA ESTRADA EM CONSTRUÇÃO
0.081 0.355	 78	V 39 Km/h	0.46.51 v33	

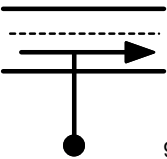
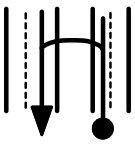
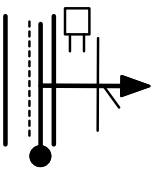
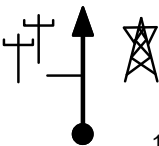
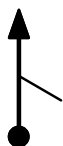
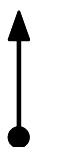




MITSUBISHI MOTORSPORTS 2024 JOAO_PESSOA

DISTÂNCIA	TULIPA	MÉDIA	TEMPO	OBSERVAÇÕES
0.318 0.673	 79	V 12 Km/h	0.47.20 V34	
0.160 0.833	 80		0.48.08	
0.156 0.989	 81	V 18 Km/h	0.48.55 V35	PONTE À FRENTE
0.068 1.057	 82		0.49.08	
0.279 1.336	 83	V 42 Km/h	0.50.04 V36	
0.828 2.164	 84	V 18 Km/h	0.51.15 V37	BURACOS DEVAGAR
0.155 2.319	 85		0.51.46	
0.019 2.338	 86		0.51.50	
0.134 2.472 0.000	 87	D 5 Min	0.52.17 D38	NA TORRE USE 4X2
0.039 0.039	 88			ZERE SEU HODÔMETRO BURACOS


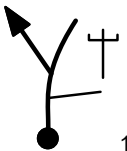
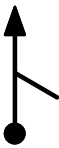







MITSUBISHI MOTORSPORTS 2024 JOAO_PESSOA

DISTÂNCIA	TULIPA	MÉDIA	TEMPO	OBSERVAÇÕES
0.141 0.180	 89			USE 4 X 2
0.226 0.406	 90			
0.078 0.484	 91			ENTRE COM CUIDADO RODOVIA BR- 101
2.983 3.467	 92			PLACA POSTO 1 KM
1.127 4.594	 93			SAIA PARA POSTO ECO SERRA IV
0.093 4.687	 94			SIGA PARA ECO CONVENIÊNCIA
0.066 4.753	 95	N 20 Min	0.57.17 N39	NA TORRE DE CALIBRADOR PARADA PARA BANHEIROS AGUARDE SEU TEMPO
<div> <div> Road Book Automático A planilha que anda sozinha   </div> <div>  </div> </div> <div> NavTotem v7.81 Novo sistema de navegação de baixíssimo custo para periféricos Android </div>				
0.000 4.753 0.000	 96	D 6 Min	1.17.17 D40	ZERE SEU HODÔMETRO



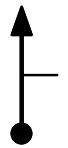


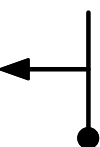




MITSUBISHI MOTORSPORTS 2024 JOAO_PESSOA

DISTÂNCIA	TULIPA	MÉDIA	TEMPO	OBSERVAÇÕES
0.095 0.095	 97			PARE E ENTRE COM CUIDADO RODOVIA BR- 101
1.958 2.053	 98			FAÇA O RETORNO CRUZE COM CUIDADO
0.941 2.994	 99			
0.096 3.090 0.000	 100	V 36 Km/h	1.23.17 V41	PÉ DA TORRE MAIS PROX. FECHAR OS RETROVISORES USE 4X4 ZERE SEU HODÔMETRO
0.034 0.034	 101		1.23.20	
0.066 0.100	 102	V 42 Km/h	1.23.27 V42	
0.066 0.166	 103		1.23.32	
0.231 0.397	 104		1.23.52	LOMBA
0.223 0.620	 105	V 21 Km/h	1.24.11 V43	
0.049 0.669	 106		1.24.20	SEM VISÃO DEVAGAR

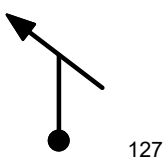
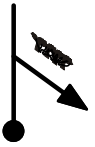
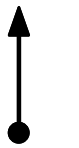

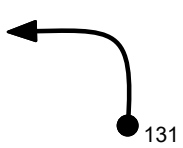
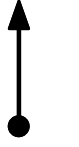

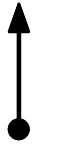
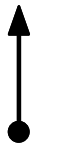
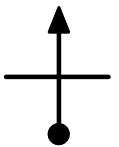
MITSUBISHI MOTORSPORTS 2024 JOAO_PESSOA

DISTÂNCIA	TULIPA	MÉDIA	TEMPO	OBSERVAÇÕES
0.040 0.709	 107	V 33 Km/h	1.24.26 V44	
0.069 0.778 AFER	 108		1.24.34	NO POSTE
0.235 1.013	 109	V 42 Km/h	1.25.00 V45	
0.161 1.174	 110		1.25.13	
0.150 1.324	 111	V 39 Km/h	1.25.26 V46	
0.063 1.387	 112		1.25.32	
0.047 1.434	 113	V 27 Km/h	1.25.36 V47	ATENÇÃO TRÂNSITO LOCAL
0.045 1.479	 114		1.25.42	
0.023 1.502	 115		1.25.46	
0.044 1.546 AFER	 116		1.25.51	NO POSTE


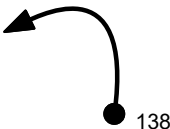
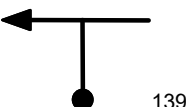
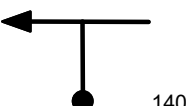
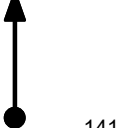
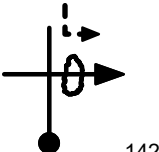
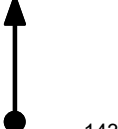

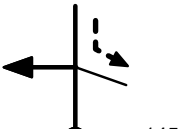

MITSUBISHI MOTORSPORTS 2024 JOAO_PESSOA

DISTÂNCIA	TULIPA	MÉDIA	TEMPO	OBSERVAÇÕES
0.010 1.556	 117	V 45 Km/h	1.25.53 v48	
0.106 1.662	 118		1.26.01	
0.030 1.692	 119		1.26.04	
0.029 1.721	 120		1.26.06	
0.052 1.773	 121	V 27 Km/h	1.26.10 v49	
0.023 1.796	 122		1.26.13	
0.018 1.814	 123	V 33 Km/h	1.26.16 v50	
0.032 1.846	 124		1.26.19	
0.098 1.944	 125	V 15 Km/h	1.26.30 v51	
0.031 1.975	 126	V 45 Km/h	1.26.37 v52	

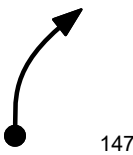
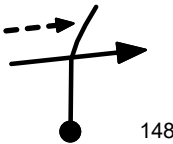




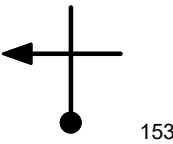
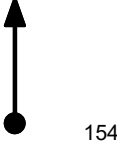


MITSUBISHI MOTORSPORTS 2024 JOAO_PESSOA

DISTÂNCIA	TULIPA	MÉDIA	TEMPO	OBSERVAÇÕES
0.227 2.202	 127	V 21 Km/h	1.26.55 V53	DEVAGAR
0.022 2.224	 128		1.26.59	SIGA JUNTO A MATA
0.026 2.250	 129	V 33 Km/h	1.27.04 V54	
0.112 2.362	 130	V 42 Km/h	1.27.16 V55	
0.124 2.486	 131	V 21 Km/h	1.27.26 V56	DEVAGAR CANA NO ESCAPE
0.031 2.517	 132	V 39 Km/h	1.27.32 V57	
0.125 2.642	 133	V 33 Km/h	1.27.43 V58	DEVAGAR LONGA
0.072 2.714	 134	V 42 Km/h	1.27.51 V59	
0.089 2.803	 135	V 21 Km/h	1.27.59 V60	
0.017 2.820	 136		1.28.02	DEVAGAR





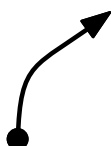
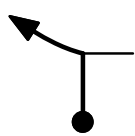
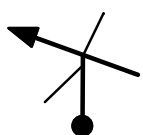



MITSUBISHI MOTORSPORTS 2024 JOAO_PESSOA

DISTÂNCIA	TULIPA	MÉDIA	TEMPO	OBSERVAÇÕES
0.018 2.838		V 42 Km/h	1.28.05 V61	
0.119 2.957		V 27 Km/h	1.28.15 V62	
0.098 3.055		N 10 Seg	1.28.28 N63	AGUARDE SEU TEMPO
0.000 3.055		V 42 Km/h	1.28.38 V64	TRÂNSITO LOCAL
0.125 3.180		V 18 Km/h	1.28.49 V65	
0.022 3.202			1.28.53	EROSÃO CARROS VINDO
0.036 3.238		V 42 Km/h	1.29.00 V66	
0.197 3.435		V 27 Km/h	1.29.17 V67	
0.026 3.461			1.29.21	CARROS VINDO
0.022 3.483		V 42 Km/h	1.29.24 V68	



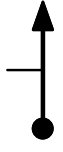
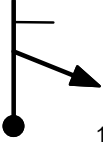






MITSUBISHI MOTORSPORTS 2024 JOAO_PESSOA

DISTÂNCIA	TULIPA	MÉDIA	TEMPO	OBSERVAÇÕES
0.358 3.841	 147	V 21 Km/h	1.29.54 v69	
0.049 3.890	 148		1.30.03	TRÂNSITO LOCAL SEM VISÃO DEVAGAR CARROS VINDO
0.014 3.904	 149	V 39 Km/h	1.30.05 v70	
0.052 3.956	 150		1.30.10	EROSÃO DESVIE
0.029 3.985	 151	V 42 Km/h	1.30.12 v71	
0.182 4.167	 152	V 24 Km/h	1.30.28 v72	
0.020 4.187	 153		1.30.31	
0.015 4.202	 154	V 42 Km/h	1.30.33 v73	
0.156 4.358	 155		1.30.47	EROSÕES
0.031 4.389	 156	V 21 Km/h	1.30.49 v74	

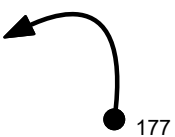
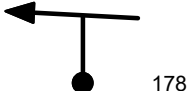
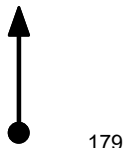
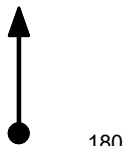
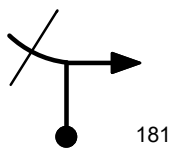
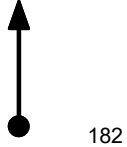
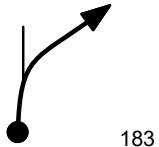
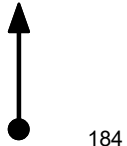
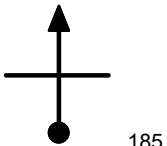
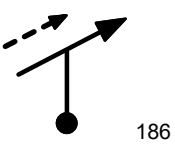
MITSUBISHI MOTORSPORTS 2024 JOAO_PESSOA

DISTÂNCIA	TULIPA	MÉDIA	TEMPO	OBSERVAÇÕES
0.026 4.415	 157		1.30.54	LOMBA ALTA DEVAGAR
0.053 4.468	 158		1.31.03	
0.015 4.483	 159	V 39 Km/h	1.31.05 V75	
0.229 4.712	 160		1.31.27	
0.141 4.853	 161		1.31.40	
0.062 4.915	 162		1.31.45	
0.182 5.097	 163	V 9 Km/h	1.32.02 V76	TRÂNSITO LOCAL ENTRE COM CUIDADO
0.044 5.141	 164	V 45 Km/h	1.32.20 V77	
0.088 5.229 AFER	 165		1.32.27	NO POSTE
0.038 5.267	 166		1.32.30	CARROS VINDO



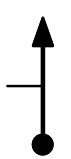
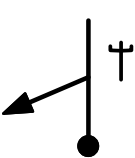




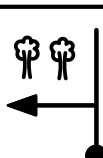

MITSUBISHI MOTORSPORTS 2024 JOAO_PESSOA

DISTÂNCIA	TULIPA	MÉDIA	TEMPO	OBSERVAÇÕES
0.132 5.399	 167		1.32.40	LOMBA
0.063 5.462	 168	V 36 Km/h	1.32.45 v78	
0.059 5.521	 169		1.32.51	
0.083 5.604	 170	V 12 Km/h	1.33.00 v79	
0.016 5.620	 171	V 33 Km/h	1.33.04 v80	
0.024 5.644	 172		1.33.07	ARVORE
0.081 5.725	 173		1.33.16	EROSÕES
0.165 5.890	 174	V 42 Km/h	1.33.34 v81	
0.243 6.133	 175	V 21 Km/h	1.33.55 v82	DEVAGAR
0.034 6.167	 176	V 33 Km/h	1.34.00 v83	


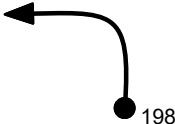
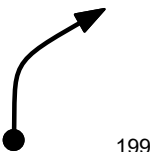
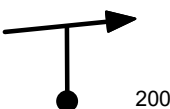

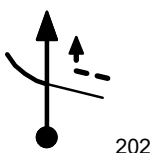


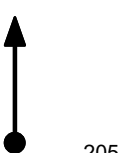
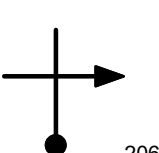
MITSUBISHI MOTORSPORTS 2024 JOAO_PESSOA

DISTÂNCIA	TULIPA	MÉDIA	TEMPO	OBSERVAÇÕES
0.054 6.221			1.34.06	
0.063 6.284			1.34.13	
0.177 6.461		V 45 Km/h	1.34.33 V84	
0.278 6.739		V 21 Km/h	1.34.55 V85	
0.024 6.763			1.34.59	SEM VISÃO DEVAGAR PRINCIPAL
0.030 6.793		V 36 Km/h	1.35.04 V86	
0.126 6.919			1.35.17	
0.048 6.967		V 48 Km/h	1.35.21 V87	
0.421 7.388		V 30 Km/h	1.35.53 V88	
0.183 7.571			1.36.15	TRÂNSITO LOCAL CARROS VINDO


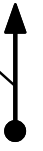
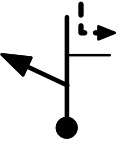







MITSUBISHI MOTORSPORTS 2024 JOAO_PESSOA

DISTÂNCIA	TULIPA	MÉDIA	TEMPO	OBSERVAÇÕES
0.050 7.621 AFER	 187	V 45 Km/h	1.36.21 v89	POSTE
0.144 7.765	 188	V 36 Km/h	1.36.32 v90	
0.056 7.821	 189		1.36.38	
0.054 7.875	 190	V 21 Km/h	1.36.43 v91	
0.017 7.892	 191	V 33 Km/h	1.36.46 v92	
0.155 8.047	 192		1.37.03	DEVAGAR
0.055 8.102	 193	V 39 Km/h	1.37.09 v93	
0.114 8.216	 194		1.37.20	
0.068 8.284	 195	V 27 Km/h	1.37.26 v94	ÁRVORES NO ESCAPE
0.068 8.352	 196		1.37.35	

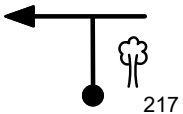
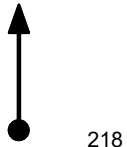
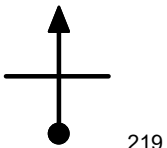
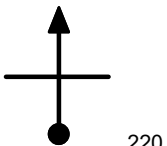

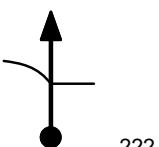
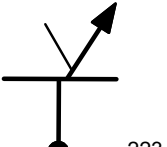



MITSUBISHI MOTORSPORTS 2024 JOAO_PESSOA

DISTÂNCIA	TULIPA	MÉDIA	TEMPO	OBSERVAÇÕES
0.120 8.472	 197	V 33 Km/h	1.37.51 v95	
0.067 8.539	 198		1.37.58	DEVAGAR
0.229 8.768	 199		1.38.23	
0.193 8.961	 200	V 12 Km/h	1.38.45 v96	TRÂNSITO LOCAL
0.038 8.999	 201	V 42 Km/h	1.38.56 v97	EROSÕES LATERAL
0.055 9.054	 202	V 36 Km/h	1.39.01 v98	CARROS VINDO
0.080 9.134	 203		1.39.09	BURACO DESVIE
0.021 9.155	 204	V 42 Km/h	1.39.11 v99	
0.174 9.329	 205	V 24 Km/h	1.39.26 v100	
0.023 9.352	 206		1.39.29	


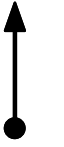
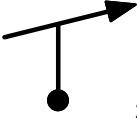


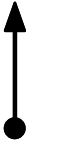
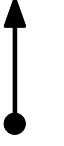
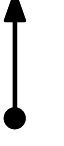


MITSUBISHI MOTORSPORTS 2024 JOAO_PESSOA

DISTÂNCIA	TULIPA	MÉDIA	TEMPO	OBSERVAÇÕES
0.018 9.370	 207	V 48 Km/h	1.39.32 v101	
0.104 9.474	 208		1.39.40	
0.051 9.525	 209	V 27 Km/h	1.39.43 v102	CARROS VINDO
0.050 9.575	 210	V 36 Km/h	1.39.50 v103	
0.113 9.688	 211		1.40.01	LOMBA
0.054 9.742	 212	V 42 Km/h	1.40.07 v104	
0.036 9.778	 213		1.40.10	
0.129 9.907	 214	V 21 Km/h	1.40.21 v105	LOMBA À FRENTE POÇA E LAMA DEVAGAR - LISA
0.093 10.000	 215	V 33 Km/h	1.40.37 v106	
0.080 10.080	 216	V 21 Km/h	1.40.46 v107	






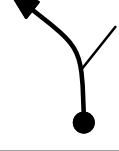
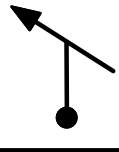
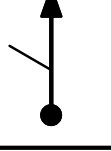


MITSUBISHI MOTORSPORTS 2024 JOAO_PESSOA

DISTÂNCIA	TULIPA	MÉDIA	TEMPO	OBSERVAÇÕES
0.025 10.105 AFER			1.40.50	NA ARVORE
0.022 10.127		V 42 Km/h	1.40.54 v108	
0.055 10.182			1.40.58	
0.077 10.259			1.41.05	
0.123 10.382		V 15 Km/h	1.41.15 v109	EROSÃO À FRENTE
0.060 10.442			1.41.30	
0.092 10.534		V 30 Km/h	1.41.52 v110	SUBINDO AREIA
0.107 10.641			1.42.05	DEVAGAR
0.104 10.745		V 42 Km/h	1.42.17 v111	
0.030 10.775 AFER			1.42.20	NA GRANDE ARVORE




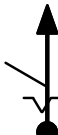






MITSUBISHI MOTORSPORTS 2024 JOAO_PESSOA

DISTÂNCIA	TULIPA	MÉDIA	TEMPO	OBSERVAÇÕES
0.105 10.880	 227	V 45 Km/h	1.42.29 v112	
0.215 11.095	 228	V 30 Km/h	1.42.46 v113	
0.049 11.144	 229		1.42.52	
0.029 11.173	 230		1.42.55	
0.062 11.235	 231		1.43.03	LOMBA
0.033 11.268	 232	V 48 Km/h	1.43.07 v114	
0.207 11.475	 233	V 45 Km/h	1.43.22 v115	
0.182 11.657	 234	V 9 Km/h	1.43.37 v116	
0.022 11.679	 235		1.43.46	
0.041 11.720	 236		1.44.02	ESTRADA PRINCIPAL TRANSITO LOCAL ATENÇÃO






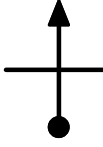

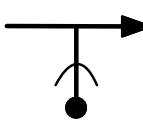


MITSUBISHI MOTORSPORTS 2024 JOAO_PESSOA

DISTÂNCIA	TULIPA	MÉDIA	TEMPO	OBSERVAÇÕES
0.026 11.746	 237	N 2 Min	1.44.12 N117	AGUARDE SEU TEMPO
0.000 11.746 0.000	 238	V 36 Km/h	1.46.12 V118	PARE E ZERE NA ARVORE INICIO 2A PROVA PRO ZERE SEU HODÔMETRO
0.116 0.116	 239	V 21 Km/h	1.46.24 V119	SIGA JUNTO A MATA POUCO VISIVEL
0.043 0.159	 240	V 27 Km/h	1.46.31 V120	
0.029 0.188	 241	V 33 Km/h	1.46.35 V121	
0.085 0.273	 242		1.46.45	
0.104 0.377	 243		1.46.56	
0.021 0.398	 244		1.46.58	
0.030 0.428	 245	V 15 Km/h	1.47.01 V122	
0.037 0.465	 246	V 45 Km/h	1.47.10 V123	







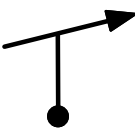
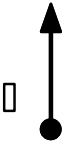


MITSUBISHI MOTORSPORTS 2024 JOAO_PESSOA

DISTÂNCIA	TULIPA	MÉDIA	TEMPO	OBSERVAÇÕES
0.104 0.569	 247		1.47.19	
0.475 1.044	 248		1.47.57	
0.201 1.245	 249	V 33 Km/h	1.48.13 v124	
0.034 1.279	 250	V 48 Km/h	1.48.16 v125	ACELERE APÓS VALETA
0.184 1.463	 251	V 33 Km/h	1.48.30 v126	JUNTO A CANA
0.067 1.530	 252	V 27 Km/h	1.48.38 v127	
0.051 1.581	 253		1.48.44	ATENÇÃO DEGRAU DEVAGAR ESTREITO
0.087 1.668	 254		1.48.56	LISA
0.072 1.740	 255		1.49.06	LOMBA
0.046 1.786	 256	V 39 Km/h	1.49.12 v128	


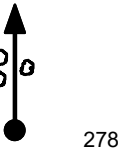
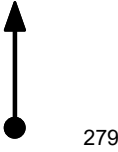
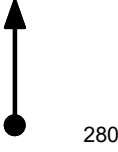
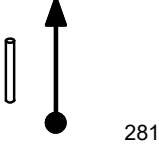
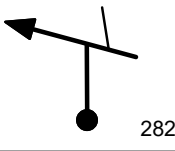
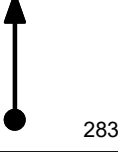

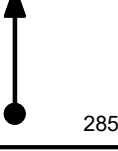
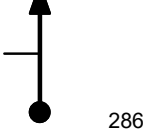
MITSUBISHI MOTORSPORTS 2024 JOAO_PESSOA

DISTÂNCIA	TULIPA	MÉDIA	TEMPO	OBSERVAÇÕES
0.147 1.933	 257		1.49.25	SIGA ENTRE CANA
0.037 1.970	 258	V 51 Km/h	1.49.29 v129	
0.230 2.200	 259	V 42 Km/h	1.49.45 v130	
0.118 2.318	 260		1.49.55	
0.038 2.356	 261		1.49.58	LOMBA
0.050 2.406	 262		1.50.03	
0.183 2.589	 263	V 27 Km/h	1.50.18 v131	
0.032 2.621	 264		1.50.22	LOMBA
0.022 2.643	 265	V 36 Km/h	1.50.25 v132	
0.034 2.677	 266		1.50.29	EROSÕES




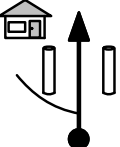





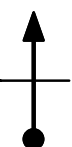
MITSUBISHI MOTORSPORTS 2024 JOAO_PESSOA

DISTÂNCIA	TULIPA	MÉDIA	TEMPO	OBSERVAÇÕES
0.112 2.789	 267		1.50.40	
0.064 2.853	 268	V 30 Km/h	1.50.46 V133	ENTRE BAMBUZAL
0.046 2.899	 269		1.50.52	
0.090 2.989	 270	V 9 Km/h	1.51.03 V134	
0.057 3.046	 271		1.51.26	
0.028 3.074	 272	V 30 Km/h	1.51.37 V135	
0.149 3.223	 273	V 45 Km/h	1.51.55 V136	
0.076 3.299 AFER	 274		1.52.01	NO MARCO DE CONCRETO
0.146 3.445	 275	V 15 Km/h	1.52.12 V137	
0.041 3.486	 276		1.52.22	

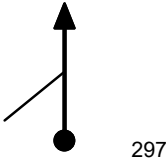
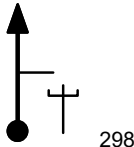


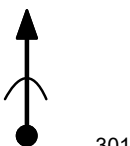
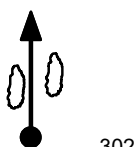



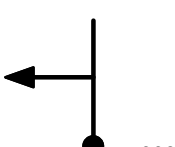
MITSUBISHI MOTORSPORTS 2024 JOAO_PESSOA

DISTÂNCIA	TULIPA	MÉDIA	TEMPO	OBSERVAÇÕES
0.113 3.599	 277	V 45 Km/h	1.52.49 v138	
0.372 3.971	 278	V 27 Km/h	1.53.19 v139	BURACOS À FRENTE
0.048 4.019	 279	V 45 Km/h	1.53.26 v140	
0.230 4.249	 280	V 27 Km/h	1.53.44 v141	
0.179 4.428	 281	V 15 Km/h	1.54.08 v142	ESTACA
0.080 4.508	 282		1.54.27	
0.051 4.559	 283	V 33 Km/h	1.54.39 v143	
0.141 4.700	 284	V 15 Km/h	1.54.55 v144	BURACOS
0.130 4.830	 285	V 42 Km/h	1.55.26 v145	
0.086 4.916	 286		1.55.33	



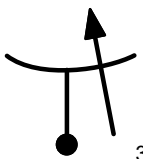






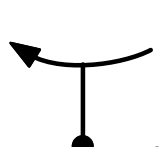
MITSUBISHI MOTORSPORTS 2024 JOAO_PESSOA

DISTÂNCIA	TULIPA	MÉDIA	TEMPO	OBSERVAÇÕES
0.098 5.014	 287	V 24 Km/h	1.55.42 V146	
0.027 5.041	 288		1.55.46	EROSÃO
0.026 5.067	 289	V 15 Km/h	1.55.50 V147	
0.293 5.360	 290	N 55 Seg	1.57.00 N148	AGUARDE SEU TEMPO
0.000 5.360 0.000	 291	V 15 Km/h	1.57.55 V149	PARE NA CANCELA ZERE SEU HODÔMETRO
0.015 0.015	 292	V 48 Km/h	1.57.58 V150	
0.088 0.103	 293		1.58.05	
0.335 0.438	 294	V 36 Km/h	1.58.30 V151	
0.141 0.579	 295	V 45 Km/h	1.58.44 V152	
0.445 1.024	 296		1.59.20	

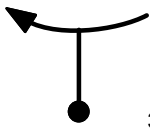









MITSUBISHI MOTORSPORTS 2024 JOAO_PESSOA

DISTÂNCIA	TULIPA	MÉDIA	TEMPO	OBSERVAÇÕES
0.092 1.116	 297		1.59.27	TRÂNSITO LOCAL DEVAGAR
0.143 1.259	 298	V 42 Km/h	1.59.39 v153	
0.171 1.430	 299	V 36 Km/h	1.59.53 v154	
0.238 1.668	 300	V 27 Km/h	2.00.17 v155	
0.086 1.754	 301		2.00.29	LOMBA À FRENTE ESTREITO
0.072 1.826	 302	V 21 Km/h	2.00.38 v156	EROSÃO LATERAL
0.061 1.887	 303	V 30 Km/h	2.00.49 v157	ARVORE
0.073 1.960	 304	V 9 Km/h	2.00.57 v158	RIACHO À FRENTE
0.030 1.990	 305	V 36 Km/h	2.01.09 v159	
0.085 2.075	 306	V 21 Km/h	2.01.18 v160	









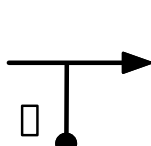
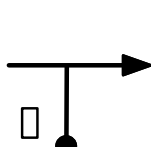
MITSUBISHI MOTORSPORTS 2024 JOAO_PESSOA

DISTÂNCIA	TULIPA	MÉDIA	TEMPO	OBSERVAÇÕES
0.053 2.128	 307	V 39 Km/h	2.01.27 v161	NA ARVORE
AFER				
0.019 2.147	 308		2.01.29	
0.173 2.320	 309	V 24 Km/h	2.01.45 v162	DEVAGAR
0.030 2.350	 310	V 39 Km/h	2.01.49 v163	
0.090 2.440	 311		2.01.57	
0.080 2.520	 312	V 42 Km/h	2.02.05 v164	
0.142 2.662	 313		2.02.17	DEVAGAR
0.091 2.753	 314	V 15 Km/h	2.02.25 v165	
0.018 2.771	 315		2.02.29	
0.027 2.798	 316	N 15 Seg	2.02.36 N166	AGUARDE SEU TEMPO

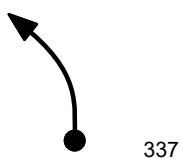
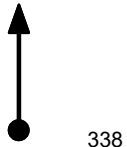
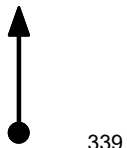
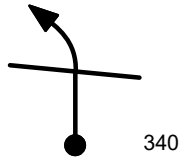
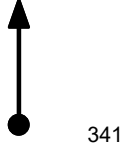
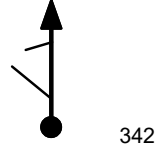
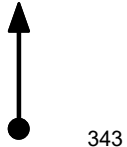
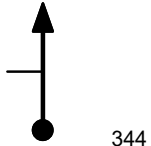
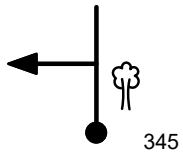
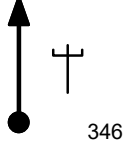
MITSUBISHI MOTORSPORTS 2024 JOAO_PESSOA

DISTÂNCIA	TULIPA	MÉDIA	TEMPO	OBSERVAÇÕES
0.000 2.798	 317	V 51 Km/h	2.02.51 v167	
0.228 3.026	 318	V 48 Km/h	2.03.07 v168	
0.420 3.446	 319	V 42 Km/h	2.03.38 v169	
0.038 3.484	 320		2.03.41	
0.146 3.630	 321		2.03.54	
0.155 3.785	 322	V 30 Km/h	2.04.07 v170	
0.157 3.942	 323	V 12 Km/h	2.04.26 v171	EROSÃO
0.359 4.301	 324		2.06.14	
0.064 4.365 AFER	 325	V 21 Km/h	2.06.33 v172	NA ARVORE
0.308 4.673	 326	V 30 Km/h	2.07.26 v173	

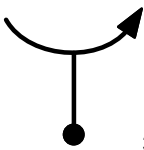


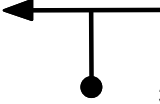



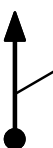


MITSUBISHI MOTORSPORTS 2024 JOAO_PESSOA

DISTÂNCIA	TULIPA	MÉDIA	TEMPO	OBSERVAÇÕES
0.164 4.837	 327	V 36 Km/h	2.07.45 V174	
0.061 4.898	 328		2.07.52	
0.096 4.994	 329		2.08.01	LOMBA DEVAGAR
0.091 5.085	 330	V 39 Km/h	2.08.10 V175	
0.253 5.338	 331		2.08.34	DEVAGAR
0.032 5.370	 332	V 48 Km/h	2.08.37 V176	
0.276 5.646	 333	V 36 Km/h	2.08.57 V177	
0.127 5.773	 334	V 18 Km/h	2.09.10 V178	
0.101 5.874	 335	N 10 Seg	2.09.30 N179	AGUARDE SEU TEMPO
0.000 5.874 0.000	 336	V 42 Km/h	2.09.40 V180	PARE E ZERE MARCO DE PEDRA ZERE SEU HODÔMETRO




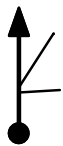






MITSUBISHI MOTORSPORTS 2024 JOAO_PESSOA

DISTÂNCIA	TULIPA	MÉDIA	TEMPO	OBSERVAÇÕES
0.159 0.159	 337	V 27 Km/h	2.09.54 v181	
0.088 0.247	 338	V 36 Km/h	2.10.06 v182	
0.089 0.336	 339	V 21 Km/h	2.10.14 v183	
0.037 0.373	 340		2.10.21	TRÂNSITO LOCAL SEM VISÃO DEVAGAR
0.028 0.401	 341	V 36 Km/h	2.10.26 v184	
0.081 0.482	 342		2.10.34	
0.061 0.543	 343	V 45 Km/h	2.10.40 v185	
0.167 0.710	 344		2.10.53	
0.124 0.834	 345	V 12 Km/h	2.11.03 v186	ULTIMA ARVINHA
0.056 0.890 AFER	 346	V 36 Km/h	2.11.20 v187	NO POSTE


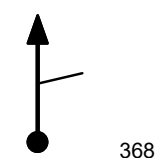


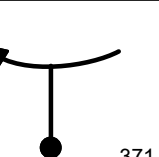
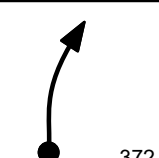
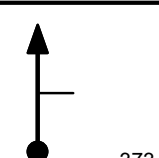
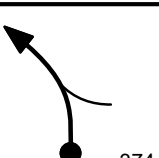
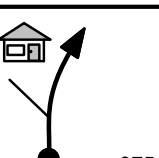
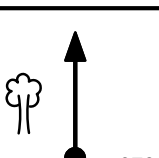
MITSUBISHI MOTORSPORTS 2024 JOAO_PESSOA

DISTÂNCIA	TULIPA	MÉDIA	TEMPO	OBSERVAÇÕES
0.030 0.920	 347		2.11.23	DEVAGAR
0.156 1.076	 348	V 45 Km/h	2.11.38 v188	
0.257 1.333	 349	V 12 Km/h	2.11.59 v189	TRAFO
0.025 1.358	 350		2.12.07	TRÂNSITO LOCAL SEM VISÃO PARE E ENTRE C/ CUIDADO
0.030 1.388 AFER	 351	V 33 Km/h	2.12.16 v190	NA 1ª GRANDE ARVORE
0.228 1.616	 352	V 45 Km/h	2.12.40 v191	
0.227 1.843	 353		2.12.59	
0.063 1.906	 354	V 39 Km/h	2.13.04 v192	
0.151 2.057	 355	V 30 Km/h	2.13.18 v193	
0.075 2.132	 356		2.13.27	CAIXA D'AGUA


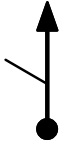


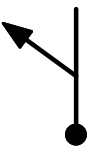


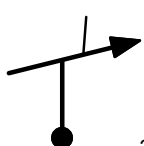


MITSUBISHI MOTORSPORTS 2024 JOAO_PESSOA

DISTÂNCIA	TULIPA	MÉDIA	TEMPO	OBSERVAÇÕES
0.031 2.163	 357	V 36 Km/h	2.13.30 v194	PORTÃO
0.350 2.513	 358	V 30 Km/h	2.14.05 v195	CURVA À FRENTE SEM VISÃO
0.067 2.580	 359	V 36 Km/h	2.14.13 v196	
0.063 2.643	 360		2.14.20	
0.090 2.733	 361		2.14.29	
0.127 2.860	 362		2.14.41	LOMBA DEVAGAR
0.044 2.904	 363		2.14.46	
0.125 3.029	 364		2.14.58	
0.216 3.245	 365	V 27 Km/h	2.15.20 v197	LOMBA DEVAGAR
0.052 3.297	 366		2.15.27	

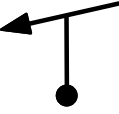









MITSUBISHI MOTORSPORTS 2024 JOAO_PESSOA

DISTÂNCIA	TULIPA	MÉDIA	TEMPO	OBSERVAÇÕES
0.079 3.376 AFER	 367	V 39 Km/h	2.15.37 v198	NA ARVORE
0.120 3.496	 368		2.15.48	
0.047 3.543	 369	V 27 Km/h	2.15.53 v199	LOMBA DEVAGAR
0.050 3.593	 370		2.15.59	BUEIRO
0.053 3.646	 371		2.16.06	
0.083 3.729	 372		2.16.17	
0.054 3.783	 373	V 33 Km/h	2.16.25 v200	
0.128 3.911	 374		2.16.39	
0.044 3.955	 375	V 27 Km/h	2.16.43 v201	
0.117 4.072 AFER	 376	V 45 Km/h	2.16.59 v202	NA ARVORE

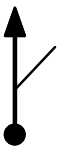


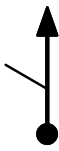






MITSUBISHI MOTORSPORTS 2024 JOAO_PESSOA

DISTÂNCIA	TULIPA	MÉDIA	TEMPO	OBSERVAÇÕES
0.063 4.135	 377		2.17.04	
0.043 4.178	 378		2.17.07	
0.092 4.270	 379	V 27 Km/h	2.17.15 V203	
0.095 4.365	 380		2.17.28	BUEIRO
0.041 4.406	 381	V 33 Km/h	2.17.33 V204	
0.216 4.622	 382	V 39 Km/h	2.17.57 V205	
0.112 4.734	 383		2.18.07	
0.084 4.818	 384	V 27 Km/h	2.18.15 V206	DEVAGAR
0.154 4.972	 385	V 9 Km/h	2.18.35 V207	
0.022 4.994	 386	N 30 Seg	2.18.44 N208	AGUARDE SEU TEMPO

MITSUBISHI MOTORSPORTS 2024 JOAO_PESSOA

DISTÂNCIA	TULIPA	MÉDIA	TEMPO	OBSERVAÇÕES
0.000 4.994	 387	V 9 Km/h	2.19.14 v209	ENTRE COM CUIDADO
0.015 5.009	 388	V 42 Km/h	2.19.20 v210	
0.120 5.129	 389		2.19.30	
0.298 5.427	 390	V 12 Km/h	2.19.56 v211	
0.043 5.470	 391		2.20.09	BURACOS
0.105 5.575	 392		2.20.40	EROSÃO LATERAL
0.065 5.640	 393	V 30 Km/h	2.21.00 v212	PALMEIRA
0.187 5.827	 394	N 50 Seg	2.21.22 N213	AGUARDE SEU TEMPO
0.000 5.827 0.000	 395	V 39 Km/h	2.22.12 v214	PARE E ZERE NO POSTE
0.132 0.132	 396		2.22.24	LOMBA EROSÃO LATERAL

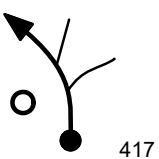
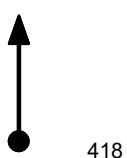
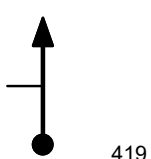
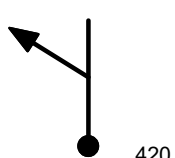

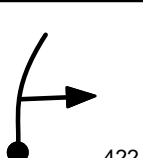

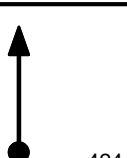
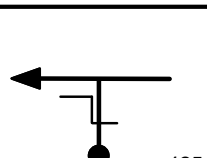
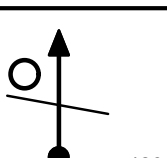
MITSUBISHI MOTORSPORTS 2024 JOAO_PESSOA

DISTÂNCIA	TULIPA	MÉDIA	TEMPO	OBSERVAÇÕES
0.062 0.194	 397		2.22.30	
0.176 0.370	 398	V 21 Km/h	2.22.46 v215	PONTE À FRENTE
0.058 0.428	 399	V 27 Km/h	2.22.56 v216	FINAL DA CASA
0.194 0.622	 400	V 33 Km/h	2.23.22 v217	
0.114 0.736	 401		2.23.35	
0.014 0.750	 402	V 45 Km/h	2.23.36 v218	
0.149 0.899	 403	V 18 Km/h	2.23.48 v219	LOMBA BURACO DEVAGAR
0.099 0.998	 404	V 39 Km/h	2.24.08 v220	
0.339 1.337	 405	V 27 Km/h	2.24.39 v221	BURACOS À FRENTE
0.189 1.526 AFER	 406	V 39 Km/h	2.25.04 v222	NO POSTE

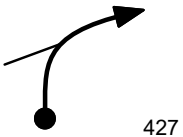
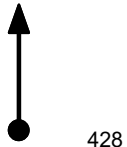
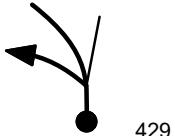
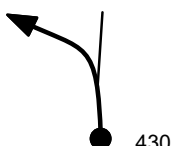
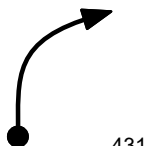
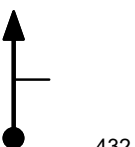
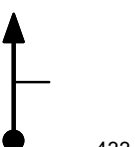
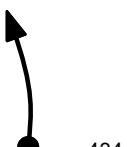


MITSUBISHI MOTORSPORTS 2024 JOAO_PESSOA

DISTÂNCIA	TULIPA	MÉDIA	TEMPO	OBSERVAÇÕES
0.269 1.795	 407	V 27 Km/h	2.25.29 V223	
0.049 1.844	 408		2.25.36	
0.142 1.986	 409		2.25.55	PLACA FAZENDA BOA VISTA DOS PAU FERRO
0.088 2.074	 410		2.26.06	
0.068 2.142	 411	V 39 Km/h	2.26.15 V224	
0.169 2.311	 412	V 33 Km/h	2.26.31 V225	
0.032 2.343	 413		2.26.34	POÇA DEVAGAR SEM VISÃO
0.045 2.388	 414	V 45 Km/h	2.26.39 V226	
0.166 2.554	 415		2.26.53	POÇA
0.098 2.652	 416	V 39 Km/h	2.27.00 V227	

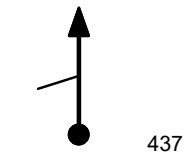
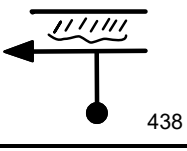
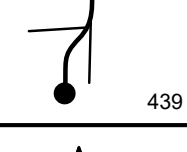
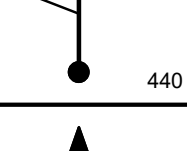
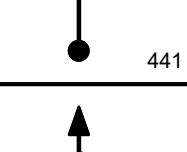
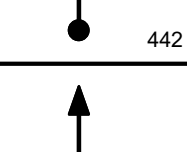

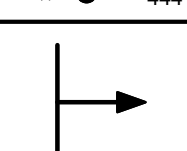


MITSUBISHI MOTORSPORTS 2024 JOAO_PESSOA

DISTÂNCIA	TULIPA	MÉDIA	TEMPO	OBSERVAÇÕES
0.089 2.741	 417		2.27.09	TUBO AMARELO
0.049 2.790	 418	V 51 Km/h	2.27.13 v228	
0.232 3.022	 419	V 33 Km/h	2.27.30 v229	
0.039 3.061	 420		2.27.34	
0.226 3.287	 421	V 36 Km/h	2.27.58 v230	
0.143 3.430	 422	V 12 Km/h	2.28.13 v231	
0.070 3.500	 423	V 39 Km/h	2.28.34 v232	LOMBA
0.213 3.713	 424	V 9 Km/h	2.28.53 v233	
0.023 3.736	 425		2.29.03	DEGRAU DEVAGAR
0.037 3.773	 426	V 42 Km/h	2.29.17 v234	NO TUBO AMARELO
AFER				

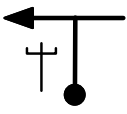


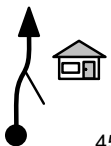


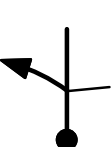



MITSUBISHI MOTORSPORTS 2024 JOAO_PESSOA

DISTÂNCIA	TULIPA	MÉDIA	TEMPO	OBSERVAÇÕES
0.216 3.989	 427	V 33 Km/h	2.29.36 V235	SEM VISÃO DEVAGAR
0.041 4.030	 428	V 42 Km/h	2.29.40 V236	
0.196 4.226	 429	V 30 Km/h	2.29.57 V237	SIGA JUNTO A MATA
0.037 4.263	 430	V 36 Km/h	2.30.02 V238	SIGA JUNTO A MATA
0.243 4.506	 431		2.30.26	DEVAGAR
0.046 4.552	 432		2.30.31	
0.182 4.734	 433		2.30.49	
0.114 4.848	 434		2.31.00	
0.176 5.024	 435	V 27 Km/h	2.31.18 V239	
0.101 5.125	 436	V 36 Km/h	2.31.31 V240	

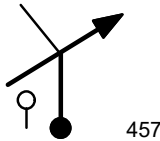
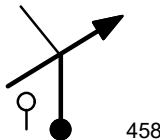
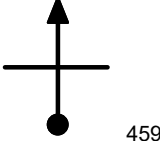
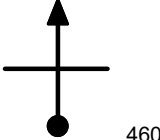
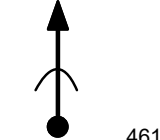
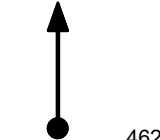
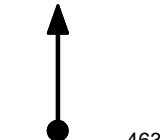
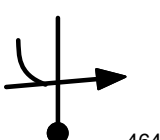
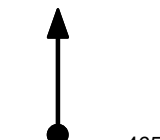

MITSUBISHI MOTORSPORTS 2024 JOAO_PESSOA

DISTÂNCIA	TULIPA	MÉDIA	TEMPO	OBSERVAÇÕES
0.101 5.226		V 30 Km/h	2.31.41 V241	
0.147 5.373		V 9 Km/h	2.31.59 V242	
0.022 5.395		V 39 Km/h	2.32.08 V243	
0.089 5.484			2.32.16	
0.244 5.728		V 24 Km/h	2.32.38 V244	
0.073 5.801		V 9 Km/h	2.32.49 V245	LOMBA ALTA DEVAGAR
0.057 5.858			2.33.12	LOMBA
0.044 5.902			2.33.30	BANANAEIRAS NO ESCAPE
0.031 5.933			2.33.42	
0.094 6.027			2.34.20	

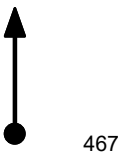

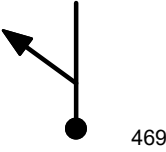
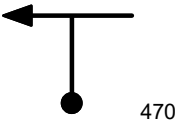
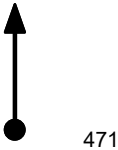
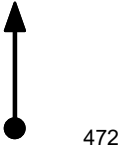
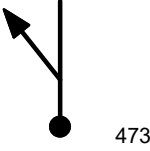
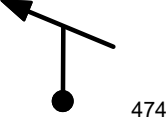
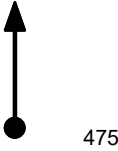

MITSUBISHI MOTORSPORTS 2024 JOAO_PESSOA

DISTÂNCIA	TULIPA	MÉDIA	TEMPO	OBSERVAÇÕES
0.050 6.077 AFER	 447		2.34.40	NO POSTE AGUARDE SEU TEMPO
0.060 6.137	 448		2.35.04	RIACHO
0.054 6.191	 449	V 21 Km/h	2.35.25 V 246	LOMBA
0.109 6.300	 450		2.35.44	
0.036 6.336	 451	V 24 Km/h	2.35.50 V 247	ARVINHA
0.114 6.450	 452	V 36 Km/h	2.36.07 V 248	
0.177 6.627	 453	V 39 Km/h	2.36.25 V 249	
0.114 6.741	 454		2.36.36	
0.202 6.943	 455		2.36.54	
0.175 7.118	 456	V 45 Km/h	2.37.10 V 250	


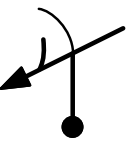


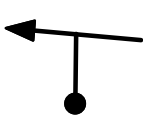

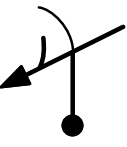



MITSUBISHI MOTORSPORTS 2024 JOAO_PESSOA

DISTÂNCIA	TULIPA	MÉDIA	TEMPO	OBSERVAÇÕES
0.279 7.397	 457	N 30 Seg	2.37.33 N251	AGUARDE SEU TEMPO
0.000 7.397 AFER	 458	V 42 Km/h	2.38.03 V252	NA PLAQUINHA AMARELA
0.165 7.562	 459		2.38.17	
0.136 7.698	 460	V 30 Km/h	2.38.29 V253	
0.062 7.760	 461		2.38.36	LOMBA DEVAGAR
0.040 7.800	 462	V 42 Km/h	2.38.41 V254	
0.147 7.947	 463	V 27 Km/h	2.38.53 V255	
0.054 8.001	 464		2.39.01	
0.026 8.027	 465	V 39 Km/h	2.39.04 V256	
0.170 8.197	 466		2.39.20	CARROS VINDO




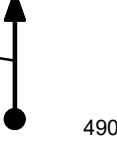
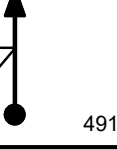

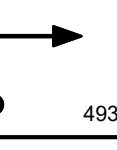

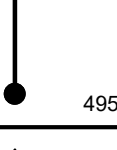
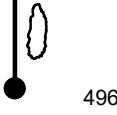
MITSUBISHI MOTORSPORTS 2024 JOAO_PESSOA

DISTÂNCIA	TULIPA	MÉDIA	TEMPO	OBSERVAÇÕES
0.111 8.308	 467	V 45 Km/h	2.39.30 V257	
0.301 8.609	 468	V 30 Km/h	2.39.54 V258	
0.055 8.664	 469	V 12 Km/h	2.40.01 V259	
0.022 8.686	 470		2.40.07	TRÂNSITO LOCAL
0.013 8.699	 471	V 36 Km/h	2.40.11 V260	
0.086 8.785	 472	V 30 Km/h	2.40.20 V261	
0.021 8.806	 473		2.40.22	
0.056 8.862	 474		2.40.29	
0.038 8.900	 475	V 42 Km/h	2.40.34 V262	
0.097 8.997	 476	V 27 Km/h	2.40.42 V263	

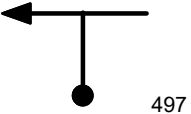
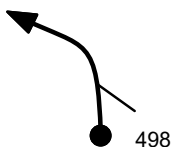
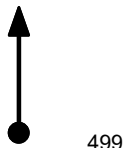
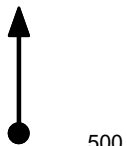
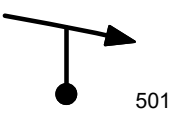
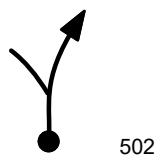
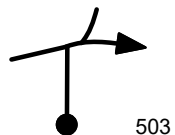
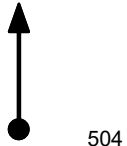
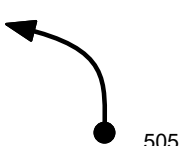
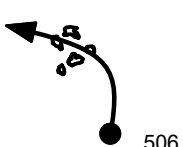
MITSUBISHI MOTORSPORTS 2024 JOAO_PESSOA

DISTÂNCIA	TULIPA	MÉDIA	TEMPO	OBSERVAÇÕES
0.038 9.035	 477		2.40.47	CARROS VINDO
0.043 9.078	 478		2.40.53	
0.033 9.111 AFER	 479		2.40.57	NO POSTE
0.006 9.117	 480		2.40.58	
0.017 9.134	 481		2.41.00	
0.044 9.178	 482		2.41.06	CARROS VINDO
0.038 9.216	 483		2.41.11	
0.032 9.248 AFER	 484	V 33 Km/h	2.41.15 V264	NO POSTE
0.009 9.257	 485	V 36 Km/h	2.41.16 V265	
0.101 9.358	 486	V 12 Km/h	2.41.26 V266	CARROS VINDO

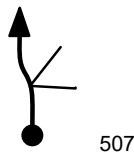
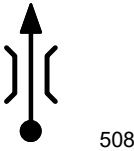
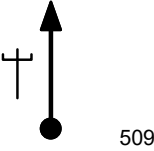
MITSUBISHI MOTORSPORTS 2024 JOAO_PESSOA

DISTÂNCIA	TULIPA	MÉDIA	TEMPO	OBSERVAÇÕES
0.026 9.384		V 42 Km/h	2.41.34 V267	
0.079 9.463		V 45 Km/h	2.41.41 V268	
0.301 9.764			2.42.05	
0.050 9.814			2.42.09	
0.097 9.911		V 36 Km/h	2.42.17 V269	
0.182 10.093		V 24 Km/h	2.42.35 V270	
0.026 10.119			2.42.39	
0.017 10.136		V 42 Km/h	2.42.41 V271	
0.207 10.343		V 24 Km/h	2.42.59 V272	
0.042 10.385		V 21 Km/h	2.43.05 V273	EROSÃO LATERAL

MITSUBISHI MOTORSPORTS 2024 JOAO_PESSOA

DISTÂNCIA	TULIPA	MÉDIA	TEMPO	OBSERVAÇÕES
0.016 10.401		V 30 Km/h	2.43.08 V274	
0.070 10.471		V 27 Km/h	2.43.17 V275	
0.063 10.534		V 39 Km/h	2.43.25 V276	
0.238 10.772		V 12 Km/h	2.43.47 V277	
0.032 10.804			2.43.57	
0.012 10.816			2.44.00	
0.068 10.884			2.44.21	
0.030 10.914		V 36 Km/h	2.44.30 V278	
0.134 11.048			2.44.43	
0.418 11.466		V 15 Km/h	2.45.25 V279	

MITSUBISHI MOTORSPORTS 2024 JOAO_PESSOA

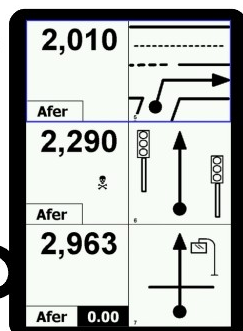
DISTÂNCIA	TULIPA	MÉDIA	TEMPO	OBSERVAÇÕES
0.150 11.616	 507	V 27 Km/h	2.46.01 V280	
0.069 11.685	 508		2.46.10	PONTE
0.102 11.787	 509	N 5 Min	2.46.24 N281	AGUARDE SEU TEMPO INICIO DA 3A PROVA PLUS CODE

Road Book Automático

A planilha que anda sozinha



TOTEM

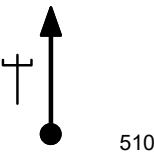
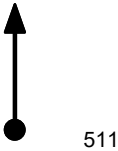
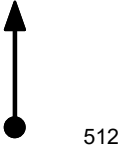
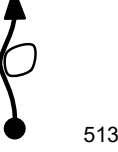
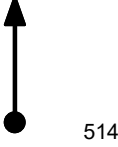


NavTotem

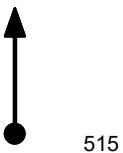
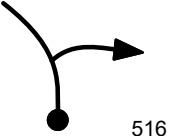
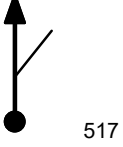
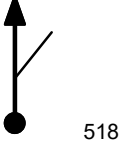
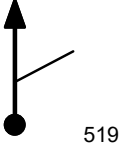
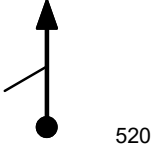
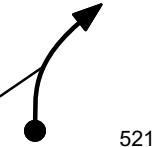
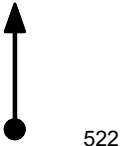
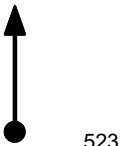
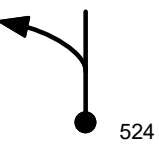
Novo sistema de navegação
de baixíssimo custo
para periféricos

Android




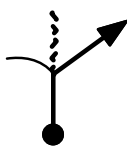

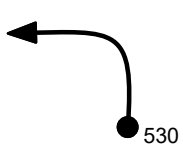
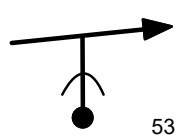


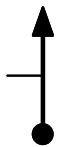
v7.81

0.000 11.787 0.000	 510	V 18 Km/h	2.51.24 V282	PARE E ZERE NO POSTE ZERE SEU HODÔMETRO
0.085 0.085	 511	V 30 Km/h	2.51.41 V283	
0.145 0.230	 512	V 42 Km/h	2.51.58 V284	
0.165 0.395	 513		2.52.12	DEVAGAR BURACO DESVIE
0.225 0.620	 514	V 48 Km/h	2.52.31 V285	MAMÃO


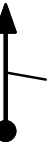





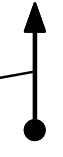
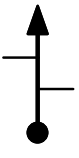

MITSUBISHI MOTORSPORTS 2024 JOAO_PESSOA

DISTÂNCIA	TULIPA	MÉDIA	TEMPO	OBSERVAÇÕES
0.307 0.927	 515	V 30 Km/h	2.52.54 v286	
0.021 0.948	 516		2.52.57	
0.082 1.030	 517	V 45 Km/h	2.53.07 v287	
0.109 1.139	 518		2.53.15	
0.078 1.217	 519	V 39 Km/h	2.53.22 v288	
0.189 1.406	 520		2.53.39	
0.036 1.442	 521	V 30 Km/h	2.53.42 v289	
0.169 1.611	 522	V 45 Km/h	2.54.03 v290	
0.297 1.908	 523	V 21 Km/h	2.54.27 v291	
0.029 1.937	 524		2.54.31	



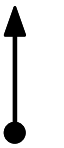
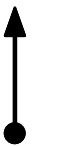
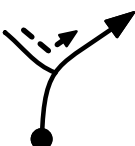


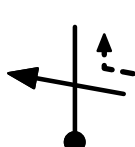
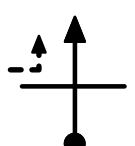

MITSUBISHI MOTORSPORTS 2024 JOAO_PESSOA

DISTÂNCIA	TULIPA	MÉDIA	TEMPO	OBSERVAÇÕES
0.135 2.072	 525		2.54.55	
0.044 2.116	 526		2.55.02	
0.050 2.166 AFER	 527		2.55.11	NA PALMEIRA BARRAGEM
0.035 2.201	 528		2.55.17	
0.077 2.278	 529	V 33 Km/h	2.55.30 v292	NA PALMEIRA
0.117 2.395	 530	V 27 Km/h	2.55.43 v293	
0.054 2.449	 531	V 9 Km/h	2.55.50 v294	LOMBA À FRENTE
0.076 2.525	 532	V 27 Km/h	2.56.20 v295	
0.298 2.823	 533	V 45 Km/h	2.57.00 v296	
0.166 2.989	 534	V 42 Km/h	2.57.13 v297	


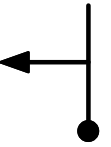
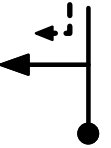
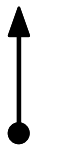
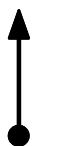
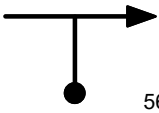
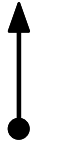
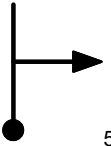
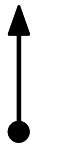
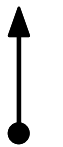
MITSUBISHI MOTORSPORTS 2024 JOAO_PESSOA

DISTÂNCIA	TULIPA	MÉDIA	TEMPO	OBSERVAÇÕES
0.270 3.259	 535	V 45 Km/h	2.57.36 v298	
0.338 3.597	 536	V 48 Km/h	2.58.03 v299	
0.238 3.835	 537	V 39 Km/h	2.58.21 v300	
0.065 3.900	 538	V 51 Km/h	2.58.27 v301	
0.124 4.024	 539		2.58.36	BURACOS
0.162 4.186	 540	V 42 Km/h	2.58.48 v302	
0.071 4.257 AFER	 541		2.58.54	NO TUBO AMARELO
0.026 4.283	 542		2.58.56	
0.119 4.402	 543		2.59.06	
0.158 4.560	 544	V 33 Km/h	2.59.20 v303	SEM VISÃO À FRENTE

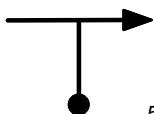
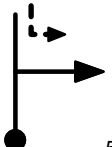


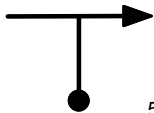
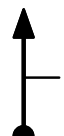

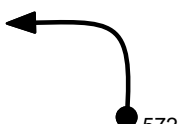
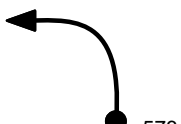
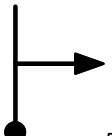
MITSUBISHI MOTORSPORTS 2024 JOAO_PESSOA

DISTÂNCIA	TULIPA	MÉDIA	TEMPO	OBSERVAÇÕES
0.203 4.763	 545		2.59.42	SEM VISÃO
0.129 4.892	 546	V 39 Km/h	2.59.56 V304	
0.120 5.012	 547	V 51 Km/h	3.00.07 V305	
0.150 5.162	 548	V 33 Km/h	3.00.17 V306	
0.032 5.194	 549		3.00.21	CARROS VINDO
0.021 5.215	 550	V 48 Km/h	3.00.23 V307	
0.162 5.377	 551	V 27 Km/h	3.00.35 V308	
0.046 5.423	 552		3.00.41	CARROS VINDO
0.046 5.469	 553	V 51 Km/h	3.00.48 V309	CARROS VINDO
0.182 5.651	 554	V 30 Km/h	3.01.00 V310	EROSÃO

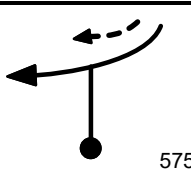



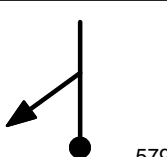
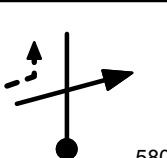

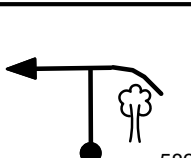
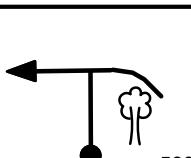

MITSUBISHI MOTORSPORTS 2024 JOAO_PESSOA

DISTÂNCIA	TULIPA	MÉDIA	TEMPO	OBSERVAÇÕES
0.066 5.717	 555		3.01.08	EROSÕES
0.049 5.766	 556		3.01.14	
0.070 5.836	 557		3.01.23	CARROS VINDO
0.014 5.850	 558	V 54 Km/h	3.01.24 V311	
0.257 6.107	 559	V 36 Km/h	3.01.41 V312	
0.023 6.130	 560		3.01.44	
0.042 6.172	 561	V 21 Km/h	3.01.48 V313	
0.025 6.197	 562		3.01.52	
0.014 6.211	 563	V 54 Km/h	3.01.55 V314	
0.264 6.475	 564	V 36 Km/h	3.02.12 V315	



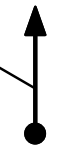

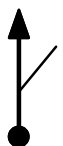





MITSUBISHI MOTORSPORTS 2024 JOAO_PESSOA

DISTÂNCIA	TULIPA	MÉDIA	TEMPO	OBSERVAÇÕES
0.017 6.492	 565		3.02.14	
0.066 6.558	 566		3.02.21	CARROS VINDO
0.016 6.574	 567	V 54 Km/h	3.02.22 V316	
0.265 6.839	 568	V 36 Km/h	3.02.40 V317	
0.013 6.852	 569		3.02.41	
0.064 6.916	 570		3.02.48	
0.072 6.988	 571	V 30 Km/h	3.02.55 V318	
0.023 7.011	 572		3.02.57	
0.044 7.055	 573		3.03.03	
0.017 7.072	 574	V 12 Km/h	3.03.05 V319	


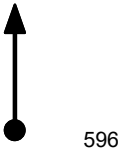

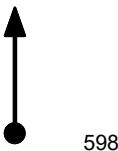
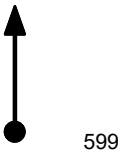
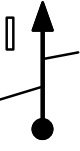
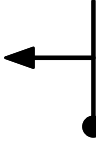
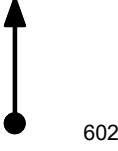
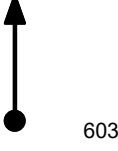
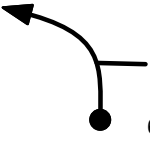
MITSUBISHI MOTORSPORTS 2024 JOAO_PESSOA

DISTÂNCIA	TULIPA	MÉDIA	TEMPO	OBSERVAÇÕES
0.017 7.089	 575		3.03.10	CARROS VINDO
0.012 7.101	 576	V 48 Km/h	3.03.13 V320	
0.137 7.238	 577	V 27 Km/h	3.03.24 V321	
0.022 7.260	 578		3.03.27	
0.036 7.296	 579		3.03.31	
0.031 7.327	 580	V 39 Km/h	3.03.36 V322	CARROS VINDO
0.083 7.410	 581	V 9 Km/h	3.03.43 V323	
0.028 7.438	 582	N 3 Min	3.03.54 N324	AGUARDE SEU TEMPO
0.000 7.438 0.000	 583	V 21 Km/h	3.06.54 V325	PARE E ZERE NA ARVORE
0.029 0.029	 584	V 36 Km/h	3.06.59 V326	ZERE SEU HODÔMETRO


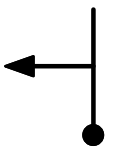


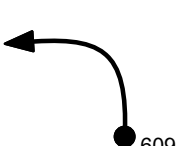
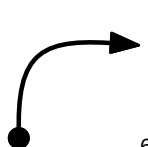
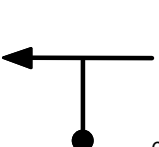

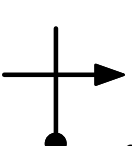

MITSUBISHI MOTORSPORTS 2024 JOAO_PESSOA

DISTÂNCIA	TULIPA	MÉDIA	TEMPO	OBSERVAÇÕES
0.226 0.255	 585		3.07.22	
0.064 0.319	 586	V 21 Km/h	3.07.28 v327	
0.036 0.355	 587	V 39 Km/h	3.07.35 v328	
0.055 0.410	 588		3.07.40	
0.037 0.447	 589		3.07.43	
0.207 0.654	 590		3.08.02	
0.050 0.704	 591	V 42 Km/h	3.08.07 v329	
0.205 0.909	 592	V 33 Km/h	3.08.24 v330	
0.129 1.038	 593		3.08.38	
0.055 1.093	 594		3.08.44	

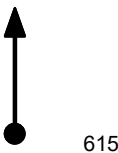
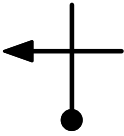
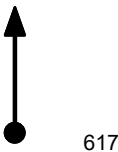
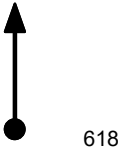
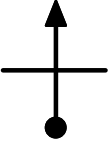
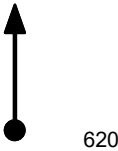
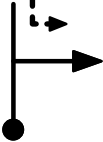

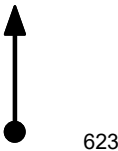

MITSUBISHI MOTORSPORTS 2024 JOAO_PESSOA

DISTÂNCIA	TULIPA	MÉDIA	TEMPO	OBSERVAÇÕES
0.152 1.245	 595	V 45 Km/h	3.09.01 V331	
0.177 1.422	 596	V 24 Km/h	3.09.15 V332	
0.029 1.451	 597		3.09.20	
0.063 1.514	 598	V 42 Km/h	3.09.29 V333	
0.184 1.698	 599	V 33 Km/h	3.09.45 V334	
0.050 1.748 AFER	 600		3.09.50	NO CANO
0.095 1.843	 601		3.10.01	
0.023 1.866	 602	V 36 Km/h	3.10.03 V335	
0.164 2.030	 603	V 24 Km/h	3.10.20 V336	
0.360 2.390	 604		3.11.14	

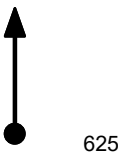
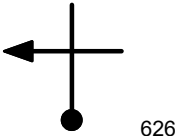
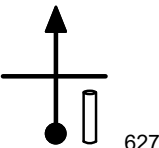

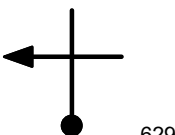


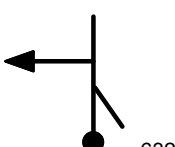


MITSUBISHI MOTORSPORTS 2024 JOAO_PESSOA

DISTÂNCIA	TULIPA	MÉDIA	TEMPO	OBSERVAÇÕES
0.045 2.435	 605	V 15 Km/h	3.11.20 V337	RIACHO À FRENTE
0.079 2.514	 606	V 24 Km/h	3.11.39 V338	
0.032 2.546	 607		3.11.44	
0.025 2.571	 608	V 33 Km/h	3.11.48 V339	
0.084 2.655	 609	V 36 Km/h	3.11.57 V340	DEVAGAR
0.129 2.784	 610		3.12.10	DEVAGAR
0.113 2.897	 611		3.12.21	
0.081 2.978	 612	V 30 Km/h	3.12.29 V341	
0.038 3.016	 613		3.12.34	
0.125 3.141	 614	V 48 Km/h	3.12.49 V342	

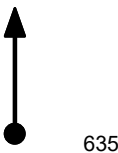
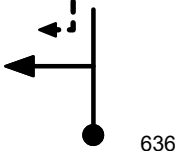
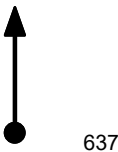
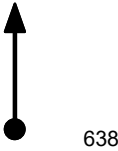
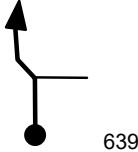
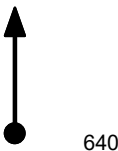
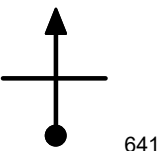



MITSUBISHI MOTORSPORTS 2024 JOAO_PESSOA

DISTÂNCIA	TULIPA	MÉDIA	TEMPO	OBSERVAÇÕES
0.254 3.395	 615	V 21 Km/h	3.13.08 V343	
0.027 3.422	 616		3.13.12	
0.033 3.455	 617	V 27 Km/h	3.13.18 V344	
0.129 3.584	 618	V 39 Km/h	3.13.35 V345	
0.149 3.733	 619		3.13.49	DEVAGAR
0.291 4.024	 620	V 15 Km/h	3.14.16 V346	
0.019 4.043	 621		3.14.20	CARROS VINDO
0.028 4.071	 622	V 39 Km/h	3.14.27 V347	
0.128 4.199	 623	V 33 Km/h	3.14.39 V348	
0.057 4.256	 624		3.14.45	

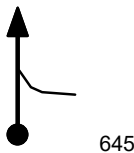

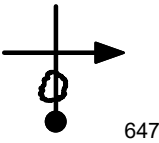
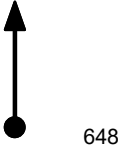
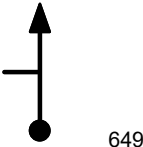
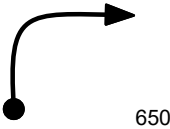
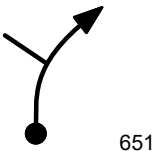
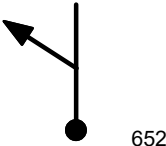
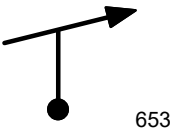
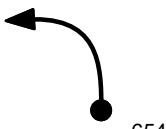
MITSUBISHI MOTORSPORTS 2024 JOAO_PESSOA

DISTÂNCIA	TULIPA	MÉDIA	TEMPO	OBSERVAÇÕES
0.057 4.313	 625	V 39 Km/h	3.14.51 V349	
0.108 4.421	 626	V 33 Km/h	3.15.01 V350	DEVAGAR
0.154 4.575 AFER	 627	V 42 Km/h	3.15.18 V351	NO MOURÃO DE CONCRETO
0.371 4.946	 628	V 33 Km/h	3.15.50 V352	
0.025 4.971	 629		3.15.53	ESTREITO
0.110 5.081	 630	V 42 Km/h	3.16.05 V353	
0.245 5.326	 631	V 24 Km/h	3.16.26 V354	
0.028 5.354	 632	V 36 Km/h	3.16.30 V355	
0.027 5.381	 633	V 48 Km/h	3.16.33 V356	
0.308 5.689	 634	V 30 Km/h	3.16.56 V357	

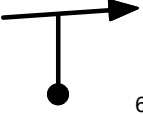

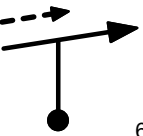

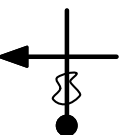

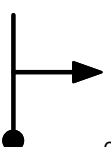


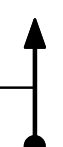
MITSUBISHI MOTORSPORTS 2024 JOAO_PESSOA

DISTÂNCIA	TULIPA	MÉDIA	TEMPO	OBSERVAÇÕES
0.192 5.881	 635	V 15 Km/h	3.17.19 V358	
0.032 5.913	 636		3.17.26	CARROS VINDO
0.038 5.951	 637	V 39 Km/h	3.17.36 V359	
0.145 6.096	 638	V 33 Km/h	3.17.49 V360	
0.031 6.127	 639		3.17.52	
0.051 6.178	 640	V 39 Km/h	3.17.58 V361	
0.116 6.294	 641		3.18.09	
0.024 6.318	 642	V 42 Km/h	3.18.11 V362	
0.105 6.423	 643	V 9 Km/h	3.18.20 V363	
0.053 6.476	 644	V 27 Km/h	3.18.41 V364	



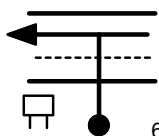
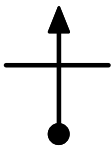
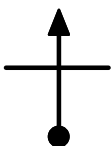





MITSUBISHI MOTORSPORTS 2024 JOAO_PESSOA

DISTÂNCIA	TULIPA	MÉDIA	TEMPO	OBSERVAÇÕES
0.123 6.599	 645	V 42 Km/h	3.18.57 V365	
0.048 6.647	 646		3.19.02	CARROS VINDO
0.099 6.746	 647	V 12 Km/h	3.19.10 V366	POÇA D'ÁGUA BURACO AO DOBRAR
0.039 6.785	 648	V 36 Km/h	3.19.22 V367	
0.088 6.873	 649	V 30 Km/h	3.19.31 V368	
0.081 6.954	 650	V 15 Km/h	3.19.40 V369	POUCO VISÍVEL
0.053 7.007	 651		3.19.53	NEGATIVA E LISA (INCLINADA)
0.032 7.039	 652		3.20.01	
0.025 7.064	 653		3.20.07	
0.034 7.098	 654		3.20.15	


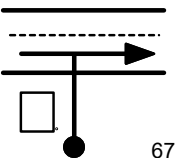





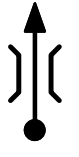
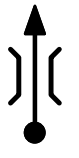

MITSUBISHI MOTORSPORTS 2024 JOAO_PESSOA

DISTÂNCIA	TULIPA	MÉDIA	TEMPO	OBSERVAÇÕES
0.018 7.116	 655		3.20.19	
0.016 7.132	 656	V 36 Km/h	3.20.23 v370	
0.108 7.240	 657	V 42 Km/h	3.20.34 v371	CARROS VINDO
0.087 7.327	 658	V 33 Km/h	3.20.41 v372	DEVAGAR
0.015 7.342	 659		3.20.43	POÇA D'ÁGUA DEVAGAR
0.038 7.380	 660	V 39 Km/h	3.20.47 v373	
0.283 7.663	 661	V 21 Km/h	3.21.13 v374	SEM VISÃO DEVAGAR
0.023 7.686	 662	V 39 Km/h	3.21.17 v375	
0.110 7.796	 663	V 27 Km/h	3.21.27 v376	VÁRIAS POÇAS
0.048 7.844	 664	V 36 Km/h	3.21.34 v377	

MITSUBISHI MOTORSPORTS 2024 JOAO_PESSOA

DISTÂNCIA	TULIPA	MÉDIA	TEMPO	OBSERVAÇÕES
0.084 7.928	 665		3.21.42	
0.306 8.234	 666	V 21 Km/h	3.22.13 v378	
0.042 8.276 0.000	 667	D 35 Min	3.22.20 D379	PARE E ZERE NA PLACA USE 4 X 2. SEM VISÃO ENTRE C/ CUIDADO NA RODOVIA ZERE SEU HODÔMETRO
0.328 0.328	 668			CONTINUE NA RODOVIA
1.713 2.041	 669			CONTINUE NA RODOVIA
0.232 2.273	 670			
2.104 4.377	 671			CONTINUE NA RODOVIA
0.294 4.671	 672			
1.384 6.055	 673			LOMBADA
2.226 8.281	 674			

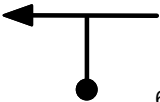

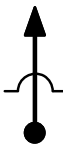


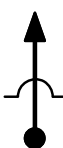

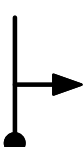

MITSUBISHI MOTORSPORTS 2024 JOAO_PESSOA

DISTÂNCIA	TULIPA	MÉDIA	TEMPO	OBSERVAÇÕES
0.407 8.688	 675			PONTE C/ DEGRAU NA SAIDA DEVAGAR
0.784 9.472	 676			POSTO DEVAGAR RODOVIA
0.693 10.165	 677			
0.173 10.338	 678			
0.324 10.662	 679			
1.608 12.270	 680			
3.330 15.600	 681			DEVAGAR
1.251 16.851	 682			
0.832 17.683	 683			
0.884 18.567	 684			POLICIA RODOVIÁRIA ESTADUAL





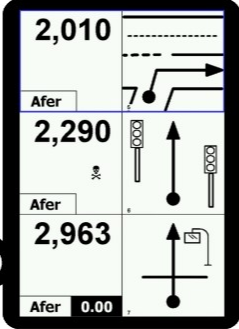
MITSUBISHI MOTORSPORTS 2024 JOAO_PESSOA

DISTÂNCIA	TULIPA	MÉDIA	TEMPO	OBSERVAÇÕES
0.489 19.056				POSTO
0.483 19.539				TRECHO COM LOMBAS
2.106 21.645				PONTE
0.379 22.024				
1.521 23.545				
3.884 27.429				LOMBADA
2.637 30.066				
0.173 30.239				
0.151 30.390				TRECHO COM LOMBADAS
0.232 30.622				

MITSUBISHI MOTORSPORTS 2024 JOAO_PESSOA

DISTÂNCIA	TULIPA	MÉDIA	TEMPO	OBSERVAÇÕES
0.391 31.013	 695			
0.178 31.191	 696			LOMBADA
0.522 31.713	 697			LOMBADA
0.985 32.698	 698			
0.421 33.119	 699			
0.491 33.610	 700			LOMBADA
0.345 33.955	 701			RETORNE
0.125 34.080	 702			
0.012 34.092	 703	N 0 Min	3.57.20 N380	CHEGADA PAÇO DOS LEÕES PARABENS. FINAL DE PROVA

MITSUBISHI MOTORSPORTS 2024 JOAO_PESSOA

DISTÂNCIA	TULIPA	MÉDIA	TEMPO	OBSERVAÇÕES
<div> Planilha / Road Book gerada pelo programa TotemPlanilha.</div>				
<div> www.totemonline.com.br</div>				
JPA2024_PRO_Quinta_R1.pla / Chk=5E3BF4B3		AAD31F4D2DBB		v7.81
<div><div><h3>Road Book Automático</h3><p>A planilha que anda sozinha</p></div><div></div></div>				<div><h2>NavTotem</h2><p>Novo sistema de navegação de baixíssimo custo para periféricos</p><h3>Android</h3></div>