

Glassware Diagrams

David Roberts

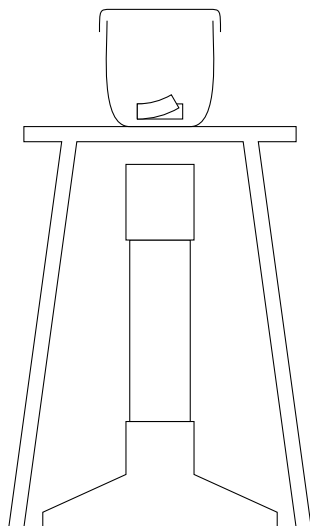


Figure 1: Bunsen burner, tripod, crucible with lid, metal coil

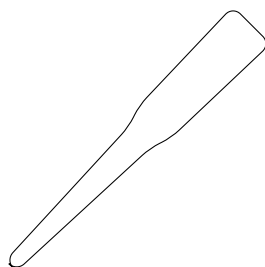


Figure 2: Dropper




Figure 3: Empty beaker

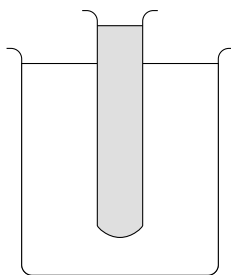


Figure 4: Test-tube in filled beaker

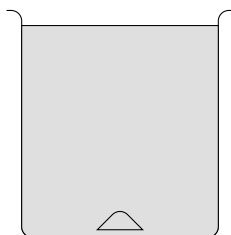


Figure 5: Powder pile in filled beaker

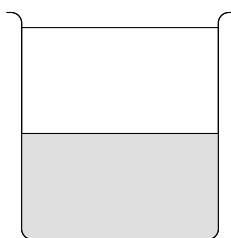


Figure 6: Beaker filled with mixture



Figure 7: 25% filled test-tube with metal coil

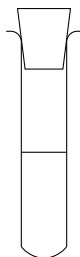


Figure 8: 50% filled test-tube with stopper