

Clark County Homeless System Numbers 2017

In 2017



This includes **871 FAMILIES WITH CHILDREN & 42 VETERAN FAMILIES**

They requested assistance with emergency shelter, regaining stable housing, or both (1.8% increase from 2016).


Overall, 1,401 children under 18 experienced homelessness, including 576 children under 6 years old.

CFTH HELPED



They regained stable housing through coaching, navigation, and one-time assistance from the Housing Relief Fund.

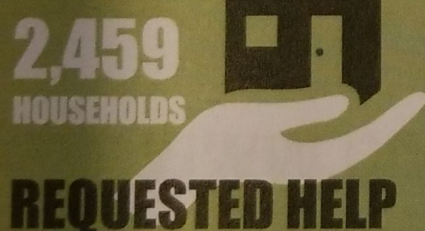
In 2017



This includes **619 FAMILIES WITH CHILDREN & 202 VETERAN HOUSEHOLDS**

CFTH placed 842 households (40.5%) into partner emergency shelters at some point during the year, including 110 families with children. The remaining households were turned away due to lack of space.


In 2017



This includes 743 families with children & 42 veteran families.

They requested help getting back into housing through a housing program that pays rent and provides supportive services.

CFTH placed 5.6% of these households (134 total and 69 families with children) into housing programs operated by partner non-profit agencies.



What homelessness in Clark County looks like:

Age:

0-5 = 576
6-11 = 452
12-17 = 373
18-23 = 317
24-44 = 1580
45-54 = 594
55-69 = 425
70+ = 39

Gender:

Female = 2228
Male = 2113
Trans Female (MTF) = 13
Trans Male (FTM) = 2

Race:

American Indian or Alaskan Native = 159
Asian = 33
Black or African American = 572
Client Refused = 35
Native Hawaiian or Pacific Islander = 353
Other Multiracial = 208
White = 2996

Ethnicity:

Hispanic/Latino = 508
Non-Hispanic/Latino = 38