

Clemson University COVID-19 Tracking



New Positive Cases by Week

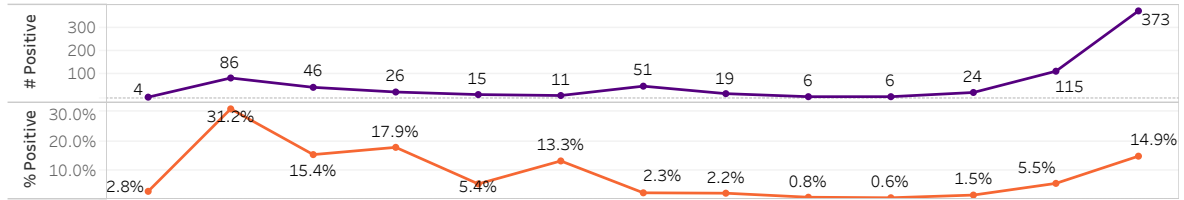


Student Or Employee

All

Number of Recent Weeks

6/7/2020 to 10/24/2020



Week of	06/07	06/14	06/21	06/28	07/05	07/12	07/19	07/26	08/02	08/09	08/16	08/23	08/30
# Tests	143	276	298	145	280	83	2,225	881	775	1,021	1,584	2,077	2,504
# Positive	4	86	46	26	15	11	51	19	6	6	24	115	373
% Positive	2.8%	31.2%	15.4%	17.9%	5.4%	13.3%	2.3%	2.2%	0.8%	0.6%	1.5%	5.5%	14.9%

Cumulative Testing Information Since June 5, 2020

	Student	Employee	Grand Total
# Tests	7,530	4,798	12,328
# Positive	712	70	782
% Positive	9.5%	1.5%	6.3%

Last Updated September 3, 2020 at 11:59pm

Clemson University COVID-19 Tracking



New Positive Cases by Week

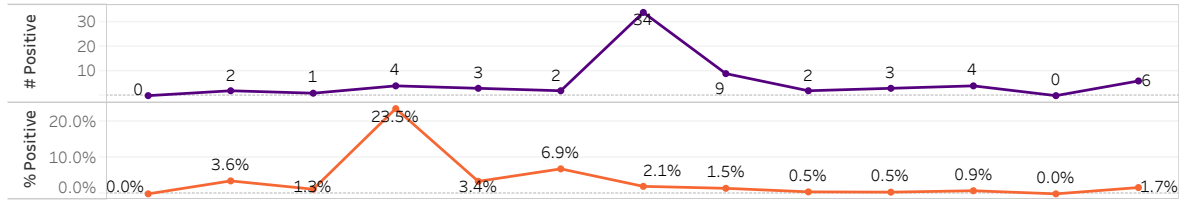


Student Or Employee

Employee

Number of Recent Weeks

6/7/2020 to 10/24/2020



Week of	06/07	06/14	06/21	06/28	07/05	07/12	07/19	07/26	08/02	08/09	08/16	08/23	08/30
# Tests	2	56	78	17	87	29	1,645	589	364	640	466	448	345
# Positive	0	2	1	4	3	2	34	9	2	3	4	0	6
% Positive	0.0%	3.6%	1.3%	23.5%	3.4%	6.9%	2.1%	1.5%	0.5%	0.5%	0.9%	0.0%	1.7%

Cumulative Testing Information Since June 5, 2020

	Student	Employee	Grand Total
# Tests	7,530	4,798	12,328
# Positive	712	70	782
% Positive	9.5%	1.5%	6.3%

Last Updated September 3, 2020 at 11:59pm

Clemson University COVID-19 Tracking

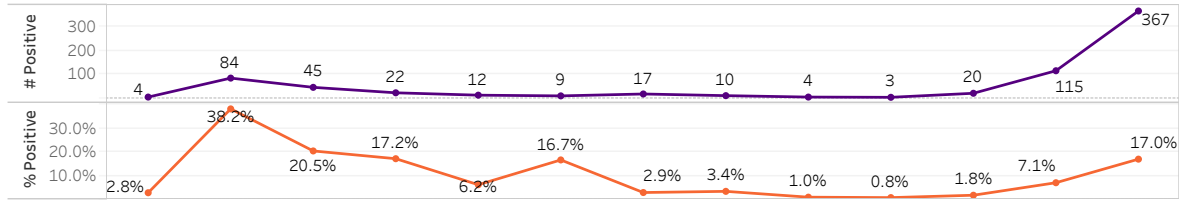


New Positive Cases by Week



Student Or Employee
Student

Number of Recent Weeks
6/7/2020 to 10/24/2020



Week of	06/07	06/14	06/21	06/28	07/05	07/12	07/19	07/26	08/02	08/09	08/16	08/23	08/30
# Tests	141	220	220	128	193	54	580	292	411	381	1,118	1,629	2,159
# Positive	4	84	45	22	12	9	17	10	4	3	20	115	367
% Positive	2.8%	38.2%	20.5%	17.2%	6.2%	16.7%	2.9%	3.4%	1.0%	0.8%	1.8%	7.1%	17.0%

Cumulative Testing Information Since June 5, 2020

	Student	Employee	Grand Total
# Tests	7,530	4,798	12,328
# Positive	712	70	782
% Positive	9.5%	1.5%	6.3%

Last Updated September 3, 2020 at 11:59pm