

Instalar máquinas virtuales con vagrant

Primero empezamos descargando e instalando vagrant.

<https://developer.hashicorp.com/vagrant/downloads>

Operating System


macOS **Windows** Linux

2.3.2 (latest)

Binary download for Windows

AMD64





Version: 2.3.2

Download 

Una vez instalado buscamos la máquina a instalar desde:

<https://app.vagrantup.com/>

Discover vagrant Boxes

Search for boxes by operating system, included software, architecture and more				
Provider any virtualbox vmware libvirt more		Sort by Downloads Recently Created Recently Updated		
	ubuntu/trusty64 20190514.0.0 Official Ubuntu Server 14.04 LTS (Trusty Tahr) builds (End of standard support)	virtualbox	Downloads 30,592,541	Released about 3 years ago
	laravel/homestead 12.2.0 Official Laravel local development box.	hyperv parallels virtualbox vmware and 1 more providers	Downloads 14,487,312	Released 3 months ago
	hashicorp/precise64 1.1.0 A standard Ubuntu 12.04 LTS 64-bit box.	hyperv virtualbox vmware_fusion	Downloads 6,797,457	Released over 8 years ago
	centos/7 2004.01 CentOS Linux 7 x86_64 Vagrant Box	hyperv libvirt virtualbox vmware and 3 more providers	Downloads 5,459,906	Released over 2 years ago

Una vez encontremos la máquina debemos ejecutar en el cmd los comandos descritos en la entrada de la máquina deseada. Una vez se instale ya podemos acceder a la máquina desde virtualbox

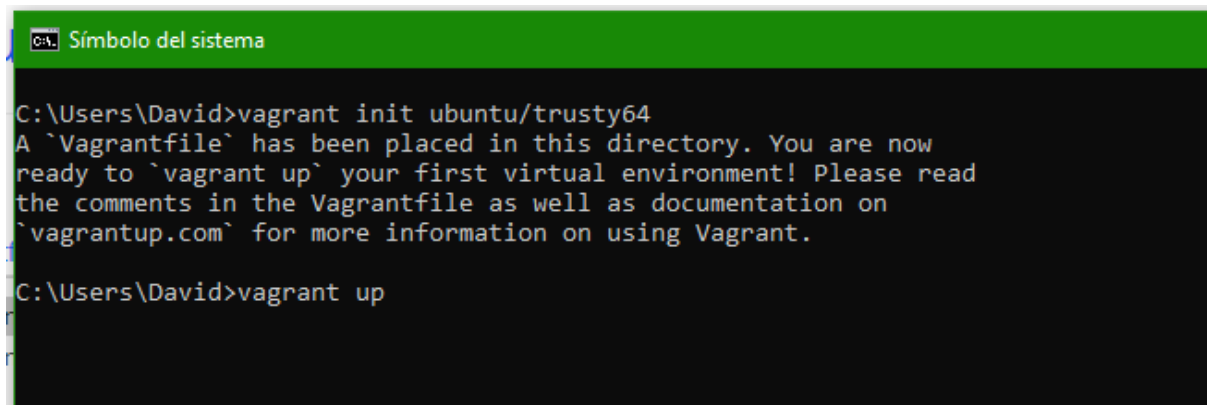
ubuntu / trusty64 Vagrant box

How to use this box with [Vagrant](#):

[Vagrantfile](#)

New

```
vagrant init ubuntu/trusty64
vagrant up
```



```
C:\Users\David>vagrant init ubuntu/trusty64
A `Vagrantfile` has been placed in this directory. You are now
ready to `vagrant up` your first virtual environment! Please read
the comments in the Vagrantfile as well as documentation on
`vagrantup.com` for more information on using Vagrant.

C:\Users\David>vagrant up
```

Posibles errores

Cuando creamos la caja puede aparecer un error y es que se puede quedar colgado al generar el archivo vagrantfile

 Vagrantfile	15/11/2022 11:55	Archivo	4 KB
---	------------------	---------	------

Es necesario borrar el fichero y volver a ejecutar los comandos.