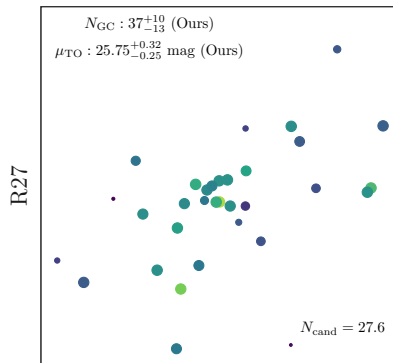
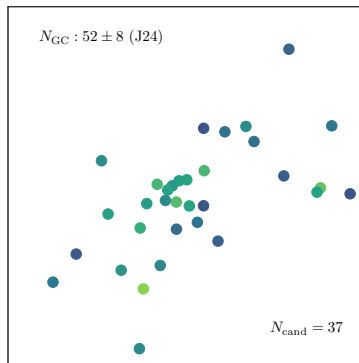
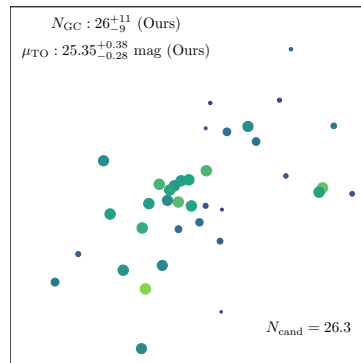
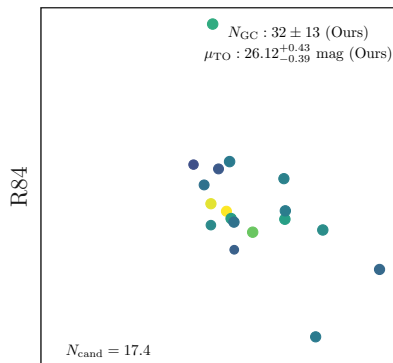


L24 ( $p(\text{GC}) > 0.05$ )

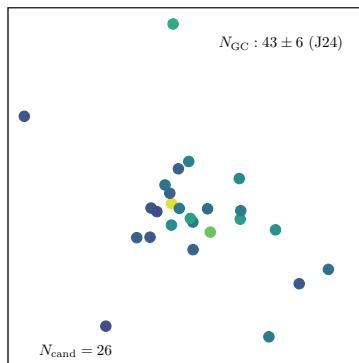
Binary J24

Prob J24 ( $p(\text{GC}) > 0.05$ )

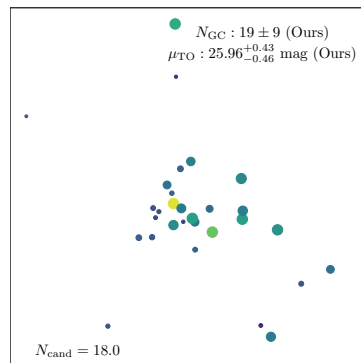
$N_{\text{GC}} : 32 \pm 13$  (Ours)  
 $\mu_{\text{TO}} : 26.12^{+0.43}_{-0.39}$  mag (Ours)



$N_{\text{GC}} : 43 \pm 6$  (J24)



$N_{\text{GC}} : 19 \pm 9$  (Ours)  
 $\mu_{\text{TO}} : 25.96^{+0.43}_{-0.46}$  mag (Ours)



F814W

