

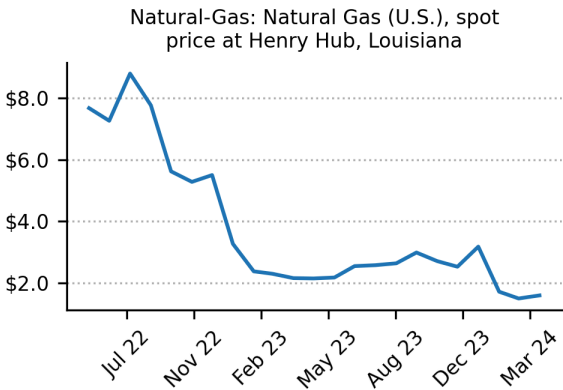
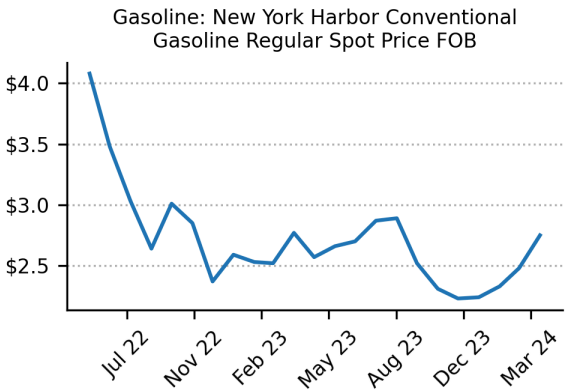
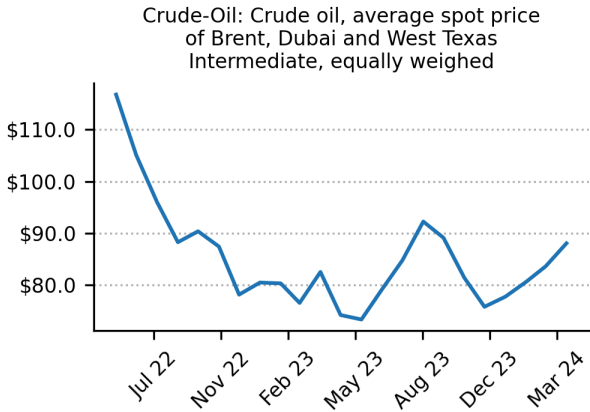
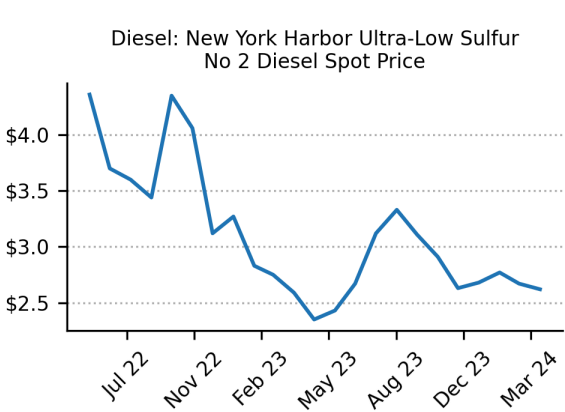
Market Intelligence Cost Drivers Report Jul-24



Market Indexes, Mundi - prior 2 year trends



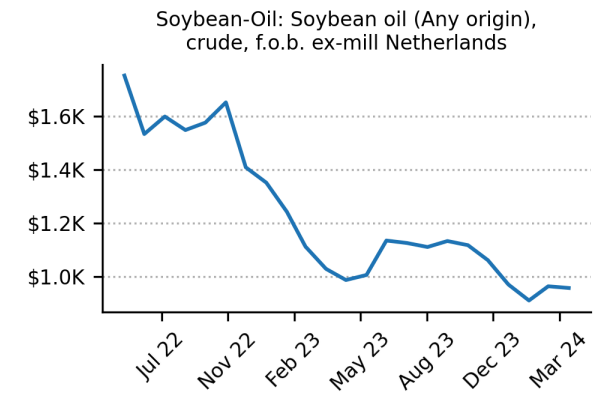
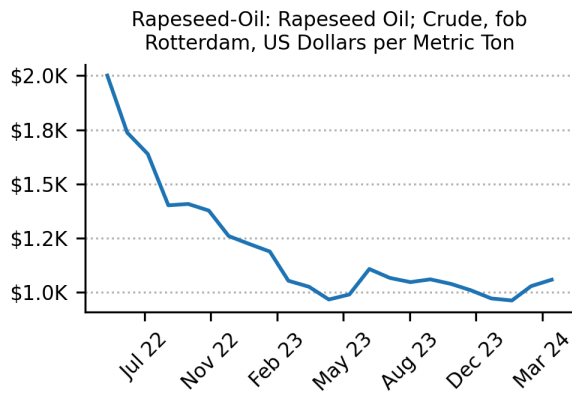
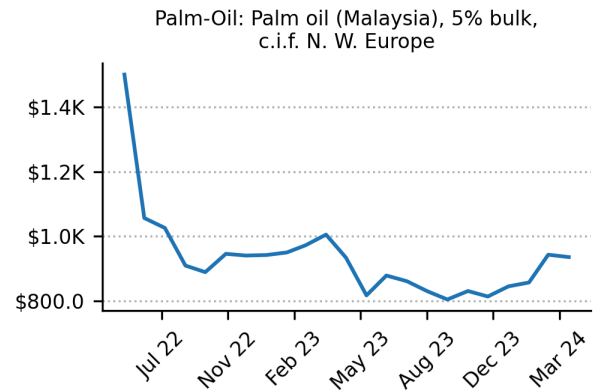
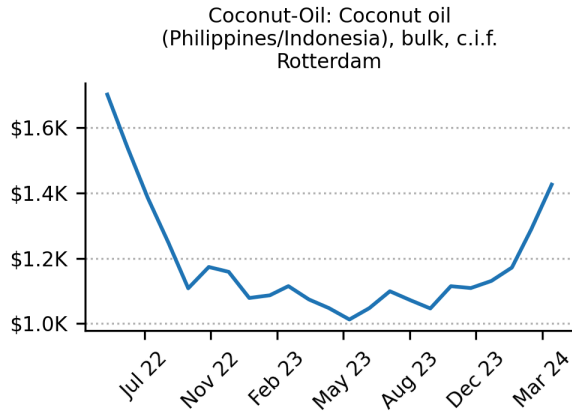
Energy Indexes, prior 24 months



Data source: Index Mundi - <https://www.indexmundi.com/commodities/>

Energy Indexes, Jun-22 to Apr-24					
Index	Jun-22	Apr-24	Act Difference	% Difference	Trend
Crude-Oil	\$116.80	\$88.01	\$28.79	-24.65%	
Diesel	\$4.36	\$2.62	\$1.74	-39.91%	
Gasoline	\$4.08	\$2.75	\$1.33	-32.60%	
Natural-Gas	\$7.67	\$1.60	\$6.07	-79.14%	
Source: IndexMundi (https://www.indexmundi.com/commodities/)					

Vegetable Oils and Protein Meal Indexes, prior 24 months



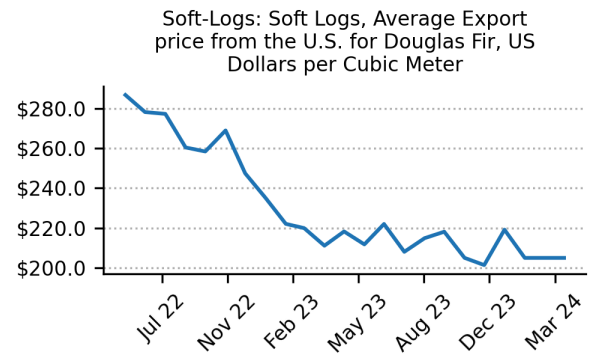
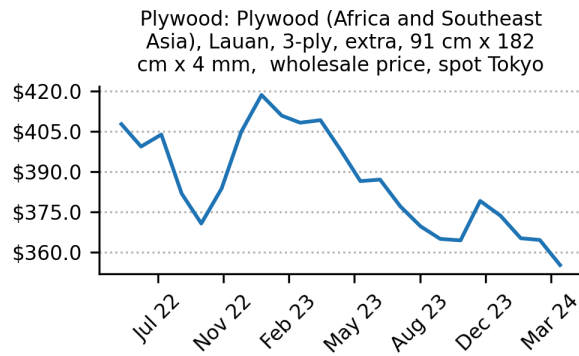
Data source: Index Mundi - <https://www.indexmundi.com/commodities/>

Vegetable Oils and Protein Meal Indexes, Jun-22 to Apr-24

Index	Jun-22	Apr-24	Act Difference	% Difference	Trend
Coconut-Oil	\$1,700.50	\$1,425.23	\$275.27	-16.19%	
Palm-Oil	\$1,501.10	\$935.69	\$565.41	-37.67%	
Rapeseed-Oil	\$2,000.53	\$1,058.58	\$941.95	-47.09%	
Soybean-Oil	\$1,751.76	\$958.56	\$793.20	-45.28%	

Source: IndexMundi (<https://www.indexmundi.com/commodities/>)

Agriculture and Raw Material Indexes, prior 24 months



Data source: Index Mundi - <https://www.indexmundi.com/commodities/>

Agriculture and Raw Material Indexes, Jun-22 to Apr-24

Index	Jun-22	Apr-24	Act Difference	% Difference	Trend
Plywood	\$407.75	\$355.27	\$52.48	-12.87%	
Soft-Logs	\$286.89	\$204.93	\$81.96	-28.57%	

Source: IndexMundi (<https://www.indexmundi.com/commodities/>)