

Work Order Form

Scrapbook

I M P R E S S I O N S

Date _____

153 Gerald Drive, Danville, CA 94526

Telephone/Text 408.839 0478

brookewollesen@gmail.com | scrapbookimpressions.org

Name _____

Address _____

City _____ State _____ Zip _____

Telephone _____

email _____

Album Style _____

Album Color _____

Instructions

1. Complete entire WORK ORDER clearly.
2. Use a separate form for each album.
3. Write your text out on the lines below. Use upper case and lower case and underscore each letter to be capitalized (*as a secondary precaution*). Circle the desired size of type.

Please specify Foil Color: Gold, Silver, Pink, Blue, Purple, Red, Orange or Black (other colors available)

4. Place the text's line number where you want it to appear on the album diagram i.e. cover, spine, back cover, center, lower right, etc.

5. Impression charges:

First Line \$12.00

Each Additional Line \$10.00

Emblems (*back of page*) \$5.00

Family 36pt Family 36pt

Family 24pt

Family 18pt

Foil Color

Type Size
Circle Size & Style

Line 1	_____	Foil	_____	18pt	24pt	36pt	F	<i>F</i>
Line 2	_____	Foil	_____	18pt	24pt	36pt	F	<i>F</i>
Line 3	_____	Foil	_____	18pt	24pt	36pt	F	<i>F</i>
Line 4	_____	Foil	_____	18pt	24pt	36pt	F	<i>F</i>
Line 5	_____	Foil	_____	18pt	24pt	36pt	F	<i>F</i>

Show in the boxes below positions for each line

Front Cover

Spine

Back Cover

TOTAL OF ORDER

Line 1 _____

Line 2 _____

Line 3 _____


Line 4 _____

Line 5 _____


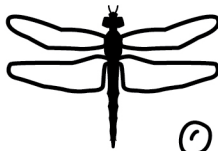
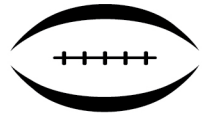



Total Order \$ _____

Please Make Checks Payable to: **Brooke Wollesen**

EMBLEMS AVAILABLE



Made with Love
By Mom



Childhood Memories

