




EXPRESS WORLDWIDE <small>2021-07-12 MyDHL API 1.0 / *GLS certified label*</small>		WPX		DHL	
From : Bruno Kertesz 8 Honeysuckle Close 8 Honeysuckle Close BN23 8DA Eastbourne UK UNITED KINGDOM		Origin: LGW		Contact: []	
To : GOOGLE-RETURNS Google return center CTDI Poland Sp. z o.o. ul. Logistyczna 7 05-090 Sekocin Stary L POLAND		Day []		Time []	
A001 PL-WAW-DL1 WAF C-RET-PLT		Pce/Sht Weight 1.0 kg		Piece 1 / 1	
Ref No: RMA03532689 Content : Phone - Premium Phones		 WAYBILL 16 6207 0200			
		 (2L)PL05090+48000001			
		 (J) JD01 4600 0089 6061 9392			

FOLD HERE

DHL Return Label Instructions

1. Use an appropriate box, cushioning materials, and at least three strips of packing tape.
2. Ensure that there are no other tracking labels attached to your package.
3. If reusing packaging, remove or black out old shipping labels including their barcode(s).
4. Fold the printed label at the dotted line above and securely attach to the exterior of your package with clear plastic shipping tape.
5. Ship your parcel:
 - Drop the package off at your local DHL Service Point (<https://locator.dhl.com/ServicePointLocator/#>)
 - Book a collection online at <https://mydhl.express.dhl/gb/en/home.html#/schedulePickupTab>
 - Book a collection over the phone with DHL (+44 844 248 0844)

Note: Your return labels already include an electronic commercial invoice. No action is required from you to generate a commercial invoice (PLT service).