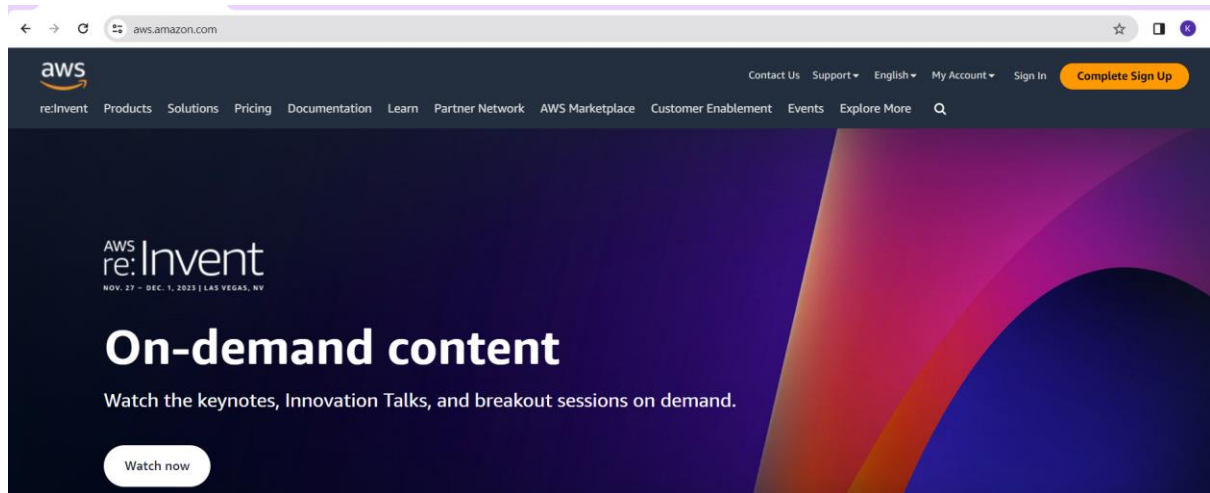


AWS ACCOUNT CREATION

Go to browser and type aws.amazon.com

Click on sign into console



Click on create a new AWS Account



Sign in

☒ Root user

Account owner that performs tasks requiring unrestricted access. [Learn more](#)

☐ IAM user

User within an account that performs daily tasks. [Learn more](#)

Root user email address

[Redacted email address]

Next

By continuing, you agree to the [AWS Customer Agreement](#) or other agreement for AWS services, and the [Privacy Notice](#). This site uses essential cookies. See our [Cookie Notice](#) for more information.

— New to AWS? —

Create a new AWS account

Update email Id and give AWS Account name



Sign up for AWS

Root user email address

Used for account recovery and some administrative functions

AWS account name

Choose a name for your account. You can change this name in your account settings after you sign up.

Verify email address

OR

Sign in to an existing AWS account

Confirm who you are



Sign up for AWS

Confirm you are you

Making sure you are secure -- it's what we do.

We sent an email with a verification code to (not you?)

Enter it below to confirm your email.

Verification code

Verify

Resend code

Didn't get the code?

- Codes can take up to 5 minutes to arrive.
- Check your spam folder.

You will get the verification code for the email address you have entered put the same

Now create Password

Sign up for AWS

Create your password

✔ It's you! Your email address has been successfully verified. ✕

Your password provides you with sign in access to AWS, so it's important we get it right.

Root user password

⚠ A password is required.

Confirm root user password

Continue (step 1 of 5)

OR

Sign in to an existing AWS account

Click on Continue (step 1 of 5)

Step 1 : Contact Information

Sign up for AWS

Contact Information

How do you plan to use AWS?

- ☒ Business - for your work, school, or organization
- ☐ Personal - for your own projects

Who should we contact about this account?

Full Name

Organization name

Phone Number

Country or Region

Address

Apartment, suite, unit, building, floor, etc.

City

City

State, Province, or Region

Postal Code

Customers with an Indian contact address are served by Amazon Web Services India Private Limited, the local seller for AWS services in India.

☒ I have read and agree to the terms of the [AWS Customer Agreement](#).

Continue (step 2 of 5)

Step2: Billing Information

Sign up for AWS

Billing Information

Credit or Debit card number

XXXXXXXXXXXXXXXXXXXX



AWS accepts all major credit and debit cards. To learn more about payment options, review our [FAQ](#)

Expiration date

May 2029

Security code [?](#)

Cardholder's name

XXXXXXXXXXXXXXXXXXXX

☐ Save card information for faster future payments

Securely save card information payments as per RBI guidelines. [Learn more.](#)

Billing address

☒ Use my contact address

XXXXXXXXXXXXXXXXXXXX

☐ Use a new address

Do you have a PAN?

Permanent Account Number (PAN) is a ten-digit alphanumeric number issued by the Indian Income Tax Department. This 10-digit number is printed on the front of your PAN card.

☐ Yes

☒ No

You can go on the Tax Settings Page on Billing and Cost Management Console to update your PAN information.

[Verify and Continue \(step 3 of 5\)](#)

You might be redirected to your bank's website to authorize the verification charge.



Click on verify and continue

Wed, Dec 20 2023 5:45 PM

Card Number : XXXX XXXX

Mobile Number : XXXXXX5985

Merchant Name : AMAZONAWSESC

Amount : INR 2.00

OTP Authentication

An OTP (One Time Password), has been sent to your registered mobile number. Please authenticate the transaction using OTP.

Enter OTP

.....

SUBMIT

CANCEL

RESEND

OTPs are SECRET. DO NOT Disclose it to anyone, bank NEVER asks for OTP


Click on submit

Step3: Confirm your Identity

Sign up for AWS

Confirm your identity [Info](#)

Name [Info](#)
Choose the name that you want to use for identity verification.

☐ 

Primary purpose of account registration
Choose one that best applies to you. If your account is tied to a business, select the one that applies to your business.

Ownership type

India document type [Info](#)
To verify your identity, the name on the document must match the name that you chose.

Permanent Account Number (PAN)

The PAN is 10 alphanumeric characters without spaces or tabs. Example: AAAAA1111B

☒ I consent to allowing AWS to use and send the information above to a third-party service for identity verification purposes.

[Continue \(step 4 of 5\)](#)

Click on continue step 4 of 5

Step4: Confirm your identity

Sign up for AWS

Confirm your identity

Before you can use your AWS account, you must verify your phone number. When you continue, the AWS automated system will contact you with a verification code.

How should we send you the verification code?




☒ Text message (SMS)

☐ Voice call

Country or region code

Mobile phone number

Security check



Type the characters as shown above

[Send SMS \(step 4 of 5\)](#)

Click on send SMS (Step 4 of 5)

Step5: Sign up for AWS

Sign up for AWS

Confirm your identity

Verify code

[Continue \(step 4 of 5\)](#)

Having trouble? Sometimes it takes up to 10 minutes to retrieve a verification code. If it's been longer than that, [return to the previous page](#) and try again.






Click on continue step (4 of 5)

Sign up for AWS

Select a support plan

Choose a support plan for your business or personal account. [Compare plans and pricing examples](#)
[You can change your plan anytime in the AWS Management Console.](#)

<input checked="" type="radio"/> Basic support - Free <ul style="list-style-type: none">Recommended for new users just getting started with AWS24x7 self-service access to AWS resourcesFor account and billing issues onlyAccess to Personal Health Dashboard & Trusted Advisor 	<input type="radio"/> Developer support - From \$29/month <ul style="list-style-type: none">Recommended for developers experimenting with AWSEmail access to AWS Support during business hours12 (business)-hour response times 	<input type="radio"/> Business support - From \$100/month <ul style="list-style-type: none">Recommended for running production workloads on AWS24x7 tech support via email, phone, and chat1-hour response timesFull set of Trusted Advisor best-practice recommendations 
--	--	---



Need Enterprise level support?

From \$15,000 a month you will receive 15-minute response times and concierge-style experience with an assigned Technical Account Manager. [Learn more](#)

[Complete sign up](#)

Click on complete sign up



Congratulations

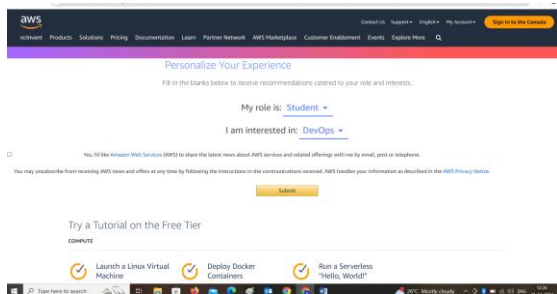
Thank you for signing up for AWS.

We are activating your account, which should only take a few minutes. You will receive an email when this is complete.

[Go to the AWS Management Console](#)

[Sign in for another account or contact sales](#)

Click on go to the AWS Management console



Click on submit

Now click on sign into the console

