

Filter By City

All

Filter By Room Cla...

All

Filter By Room Cla...

All

May 22

Jun 22

Jul 22

W
19W
20W
21W
22W
23W
24W
25W
26W
27W
28W
29W
30W
31

Revenue

1.69bn

↑ 0.00

Revpar

7,337

↑ 0.00

DSRN

2,528

↑ 0.00

Occupancy %

57.79%

↑ 0.00

ADR

12.70K

↑ 0.00

Realisation %

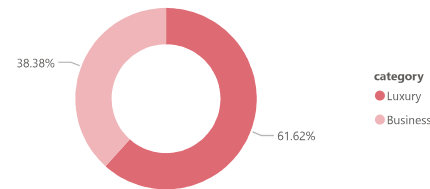
70.14%

↑ 0.00

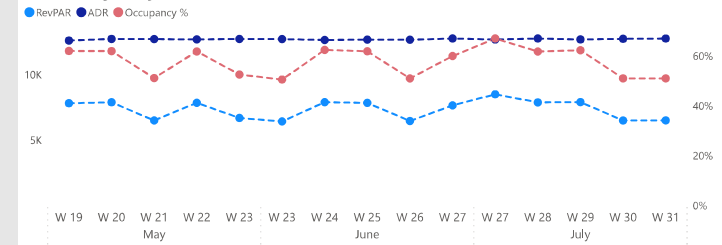
% values in bottom are week o week change

day_type	RevPAR	Occupancy %	ADR	Realisation %
weekday	7,082.53	55.85%	12,682.41	69.94%
weekend	7,971.63	62.64%	12,725.49	70.59%
Total	7,336.56	57.79%	12,695.75	70.14%

% Revenue by category



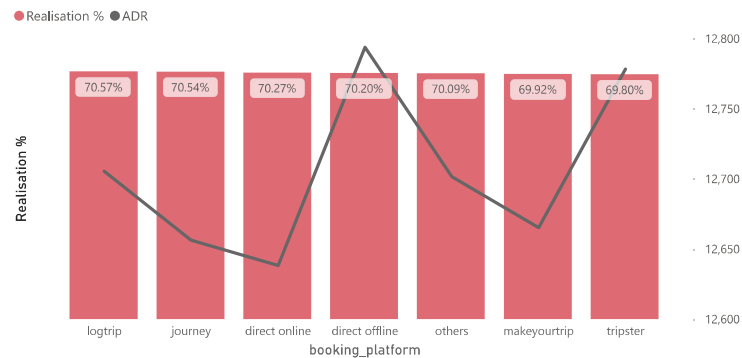
Trend By Key Metrics



Property By Key Metrics

proper ty_id	property_ name	city	Revenue	Total Bookings	RevPAR	Occupan cy %	ADR	DSRN	DBRN	DURN	Realisatio n %	Cancelletion %	Average Rating
19558	Atliq Grands	Bangalore	54M	4316	5,526.60	44.33%	12,468.14	107.00	47.43	33.23	70.06%	24.49%	2.37
19559	Atliq Exotica	Bangalore	59M	4645	6,851.26	53.73%	12,751.16	95.00	51.04	36.12	70.76%	24.54%	3.04
19560	Atliq City	Bangalore	81M	5904	8,964.92	65.53%	13,679.71	99.00	64.88	44.77	69.00%	26.46%	4.28
19561	Atliq Blu	Bangalore	72M	5669	6,773.87	53.25%	12,722.07	117.00	62.30	43.48	69.80%	24.64%	3.08
19562	Atliq Bay	Bangalore	81M	5736	9,312.48	65.66%	14,183.02	96.00	63.03	44.42	70.47%	24.29%	4.28
19563	Atliq Palace	Bangalore	68M	5347	6,768.09	53.42%	12,670.40	110.00	58.76	40.84	69.50%	25.36%	3.02
16558	Atliq Grands	Delhi	36M	3114	7,525.47	65.81%	11,435.63	52.00	34.22	23.96	70.01%	25.08%	4.25
16560	Atliq City	Delhi	54M	4635	6,280.66	53.61%	11,714.41	95.00	50.93	36.26	71.20%	24.03%	3.01
16561	Atliq Blu	Delhi	57M	4362	8,611.61	65.66%	13,114.84	73.00	47.93	33.48	69.85%	25.56%	4.28
16562	Atliq Bay	Delhi	56M	4762	6,253.81	53.40%	11,711.77	98.00	52.33	36.29	69.34%	25.24%	3.07
16563	Atliq Palace	Delhi	88M	7054	8,268.72	66.25%	12,480.45	117.00	77.52	54.27	70.02%	25.19%	4.27
Total			1688M	132939	7,336.56	57.79%	12,695.75	2,528.00	1,460.87	1,024.64	70.14%	24.84%	3.62

Realisation % and ADR by booking_platform



RevPAR - Revenue per available room | DSRN - Daily sellable room nights | ADR - Average Daily Rate | DBRN - Daily Booked Room Nights | DURN - Daily Utilized Room