




A list of keyboard shortcuts for the Atom text editor


 MIT License

 1.9k stars


 486 forks


 Star


 Watch ▾


 Code


 Issues 5

 Pull requests 1

 Actions

 Projects

 Wiki

 Security

 master ▾

...



Merge pull request #35 from shauryak/patch-1 ...

on Aug 7, 2020  91

[View code](#)

Atom Keyboard Shortcuts

This page lists keyboard shortcuts for the [Atom text editor](#) that I find valuable and use a lot. Feel free to fork the page and add your own favorites. Pull Requests welcome!

This list is by no means meant to be a complete listing of every available shortcut. It simply lists the shortcuts that I use on a regular basis. For a complete listing of all available shortcuts, consult the *Settings > Keybindings* page in Atom.

Since I'm using a Mac, I have mainly listed the keyboard shortcuts macOS. Please feel free to add the Windows or Linux shortcuts.

Where the shortcut is provided by a package, I have added a link to the package.

General

Some general keyboard shortcuts that I use frequently.

Command	macOS	Windows	Linux	Description
---------	-------	---------	-------	-------------

Command	macOS	Windows	Linux	Description
Preferences/Settings	<code>cmd ,</code>	<code>ctrl ,</code>	<code>ctrl ,</code>	Opens the Preferences/Settings view
Command Palette	<code>shift cmd p</code>	<code>shift ctrl p</code>	<code>ctrl shift p</code>	Opens & closes the command palette
Open File (Fuzzy)	<code>cmd p</code> or <code>cmd t</code>	<code>ctrl p</code> or <code>ctrl t</code>	<code>ctrl p</code> or <code>ctrl t</code>	Opens the Fuzzy Finder palette in which you can search and open files
Browse Open Files	<code>cmd b</code>	<code>ctrl b</code>	<code>ctrl b</code>	Browse tabs within the window
Previous Tab	<code>alt cmd left</code>	<code>ctrl pageup</code>	<code>ctrl pageup</code>	Cycles left through open tabs (in the active pane)
Next Tab	<code>alt cmd right</code>	<code>ctrl pagedown</code>	<code>ctrl pagedown</code>	Cycles right through open tabs (in the active page)
Grammar Selector	<code>ctrl shift l</code>	<code>ctrl shift l</code>	<code>ctrl shift l</code>	Selects the language the file is in
Markdown Preview	<code>ctrl shift m</code>	<code>ctrl shift m</code>	<code>ctrl shift m</code>	Previews the file in the Markdown format
Key Binding Resolver	<code>cmd .</code>	<code>ctrl .</code>	<code>ctrl .</code>	Shows what keybindings the pressed key combination resolves to
Toggle Tree View	<code>cmd k</code> <code>cmd b</code> or <code>cmd \</code>	<code>ctrl k</code> <code>ctrl b</code> or <code>ctrl \</code>	<code>ctrl k</code> <code>ctrl b</code> or <code>ctrl \</code>	Toggles Atom's file Tree View
Reload Atom	<code>ctrl alt cmd l</code>	<code>alt ctrl r</code>	<code>alt ctrl r</code>	Reloads the Editor

Command	macOS	Windows	Linux	Description
Open Link	ctrl shift o			Opens up a HTTP or HTTPS link
Toggle Developer Tools	alt cmd i	ctrl alt i	ctrl shift i	Opens up the Chrome Developer Tools/Console
Show Available Snippets	alt shift s	alt shift s	alt shift s	Shows the snippets available to Atom


























Window Management

Command	macOS	Windows	Linux	Description
New File	cmd n	ctrl n	ctrl n	Opens an empty file in a new tab
New Window	shift cmd n	ctrl shift n	ctrl shift n	Opens a new editor window
Open	cmd o	ctrl o	ctrl o	Shows the <i>Open File</i> dialog, which lets you select a file to open in the editor
Open Folder	cmd shift o	ctrl shift o	ctrl shift o	Shows the <i>Open Folder</i> dialog, which lets you select a folder to add to the editor's Tree View
Save	cmd s	ctrl s	ctrl s	Saves the currently active file
Save As	shift cmd s	ctrl shift s	ctrl shift s	Saves the currently active file under a different name
Save All	alt cmd s			Saves all changed files
Close Tab	cmd w	ctrl w	ctrl w	Closes the currently active tab









































Command	macOS	Windows	Linux	Description
Close Window	shift cmd w	ctrl shift w	ctrl shift w	Closes the currently active editor window
Split Window	cmd k ↑/↓/ ←/→	ctrl k ↑/↓/← /→	ctrl k ↑/↓/ ←/→	Split the currently active tab in one of the four directions
Focus Pane	cmd k cmd ↑/ ↓/←/ →	ctrl k ctrl ↑/ ↓/←/→	ctrl k ctrl ↑ /↓/←/ →	Move the focus to the pane in one of the four directions
Toggle full screen	ctrl cmd f	F11	F11	Toggle full screen window

Editing

Command	macOS	Windows	Linux	Description
Duplicate Lines	shift cmd d	ctrl shift d	ctrl shift d	Duplicates the line of the current cursor position and creates a new line under it with the same contents
Delete Line	ctrl shift k	ctrl shift k	ctrl shift k	Deletes the current line
Move Line Up	ctrl cmd up	ctrl up	ctrl up	Moves the contents of the current cursor position up one line. If there is a line above with content, the current lines content will swap with the one above it.
Move Line Down	ctrl cmd down	ctrl down	ctrl down	Moves the contents of the current cursor position down one line. If there is a line below with content, the line's content will swap with the one below it.

Command	macOS	Windows	Linux	Description
Find/Replace	 	 	 	Opens up the Find/Replace panel
Find Next	 			Toggles forward through the results of the current buffer in the file while the Find/Replace panel is active
Find Previous	  	 	 	Toggles backward through the results of the current buffer in the file while the Find/Replace panel is active
Find in Project	  	  	 	Opens the Find in Project Panel

 README.md

Go To Line		 		Opens the Go To Line panel
Go To Matching Bracket	 	 	 	The cursor goes to the matching top bracket that the cursor is encapsulated in
Select Line	 	 	 	Selects the entire line the cursor's current position is in
Toggle Comment	 	 	 	Toggles the selected text into a comment of the current grammar
Column Selection	   	   	   	Allows to select multiple rows, where the same edit will be applied
Select Same Words	 	 	 	If you select a word, and then hit the key combo for this command, Atom will select the next same word for you. Then you can either type directly (which will replace the old words) or use left or right arrow to append things.

Command	macOS	Windows	Linux	Description
Undo Selection	<div>cmdu</div>	<div>ctrlu</div>	<div>ctrlu</div>	This undoes the previous selection, like from Select Same Words.
Select All The Same Words At Once	<div>cmdctrlg</div>	<div>altf3</div>	<div>altf3</div>	This shortcut is similar to <div>cmdd</div> but it selects all the matching words at once.
Show Symbols Palette	<div>cmdr</div>	<div>ctrlr</div>	<div>ctrlr</div>	This shortcuts opens a palette that lists all the symbols (or functions) in your current file allowing you to fuzzy search and jump lines.
Show auto-completions	<div>ctrlspace</div>	<div>ctrlspace</div>	<div>ctrlspace</div>	Show available auto-completions
Fold/Unfold sections of code	<div>optioncmd[andoptioncmd]</div>	<div>ctrlalt[andctrlalt]</div>	<div>ctrlalt[andctrlalt]</div>	Fold and Unfold sections of code
Fold/Unfold at a specific indentation level	<div>cmdkthencmd(0-9)</div>	<div>ctrlkthenctrl(0-9)</div>	<div>ctrlkthenctrl(0-9)</div>	Fold/Unfold at a specific indentation level where the number is the indentation depth

Various Packages

These are some packages I find useful, and their most useful key bindings. A list of my favorite packages can be found [here](#).

Command	macOS	Windows	Linux	Package
Block Travel up/down	<div>alt↑,alt↓</div>			Block Travel

Command	macOS	Windows	Linux	Package
Beautify	<code>ctrl alt b</code>			Beautify
Build Project	<code>cmd alt b</code>	<code>ctrl alt b</code>	<code>ctrl alt b</code>	Build
Expand Abbreviation	<code>shift cmd e</code>	<code>ctrl e</code>	<code>ctrl e</code>	Emmet
Git Plus Menu	<code>shift cmd h</code>	<code>ctrl shift h</code>	<code>ctrl shift h</code>	Git Plus
Jumpy	<code>shift enter</code>			Jumpy
Minimap Toggle	<code>ctrl k</code> <code>ctrl m</code>			Minimap
Open File in Browser	<code>ctrl alt m</code>			Open in Browser
Open Project	<code>ctrl cmd p</code>	<code>alt shift p</code>	<code>ctrl alt shift p</code>	Project Manager
Sublime Style Column Selection	<code>alt mouse</code>			Sublime Style Column Selection

apm

apm is Atom's package manager, based on Node's npm tool.

Command	Description
<code>apm upgrade</code>	Updates all locally installed packages
<code>apm upgrade --no-confirm</code>	Updates all locally installed packages without asking any questions
<code>apm stars --install</code>	Installs/updates all packages that you have marked as a favorite (<i>starred</i>) in your Atom.io profile

Command	Description
apm publish minor	If you're developing your own package, run this in the package's directory to publish a new version of the package, increasing the minor version number by one.

Releases

No releases published

Packages

No packages published

Contributors 24



+ 13 contributors