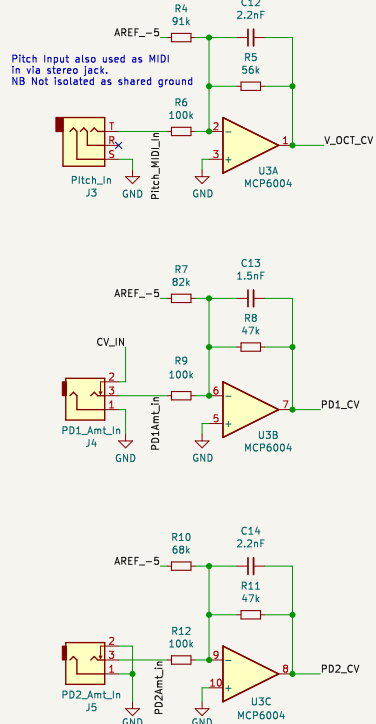
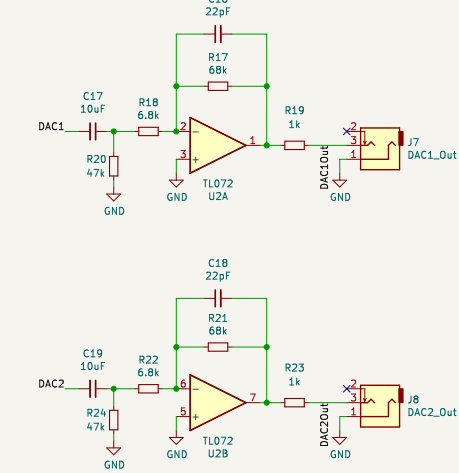


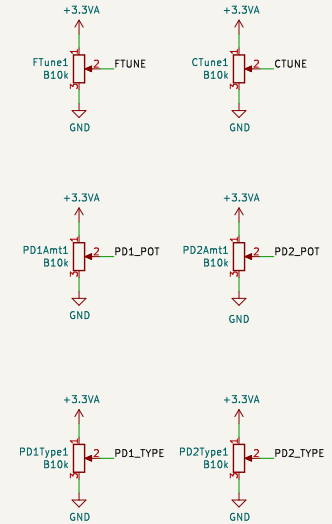
MCU



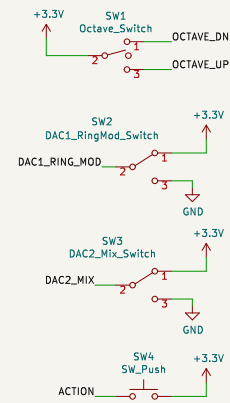
CV Input Scaling



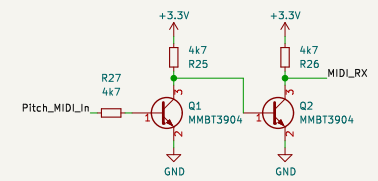
Output Amplifiers



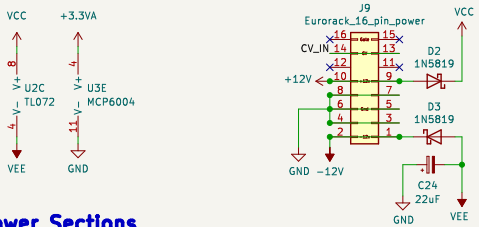
ADC Potentiometers



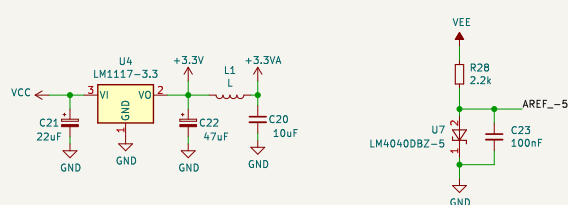
Switches



MIDI Level Shifter



Power Sections



TestPoint TP1 → AREF_5
TestPoint TP2 → GND
TestPoint TP3 → +3.3V
TestPoint TP4 → VCC
TestPoint TP5 → VEE

v3 Errata		
- CV incorrectly normalised to V/Oct		
- Change Eurorack connector to 10 pin?		
- Add UART header		
Mountjoy Modular		
Sheet: /		
File: DisPhase_Components.kicad_sch		
Title: DisPhase		
Size: User	Date: 2022-03-18	Rev: v3
KiCad E.D.A. kicad (6.0.4)		Id: 1/1