

# HR ANALYTICS DASHBOARD

Human Resources

Research &  
Development

Sales

Count of Employee

1470

Attrition

237

AttritionRate

16.1%

Avg. Age

37

Avg. Salary

6.5K

Avg. Years

7.0

## Attrition by Age

Male

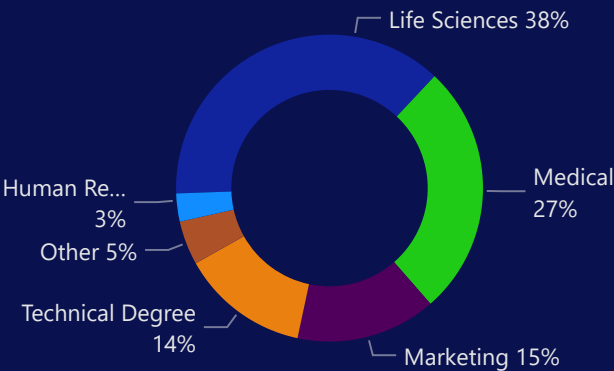
140

Female

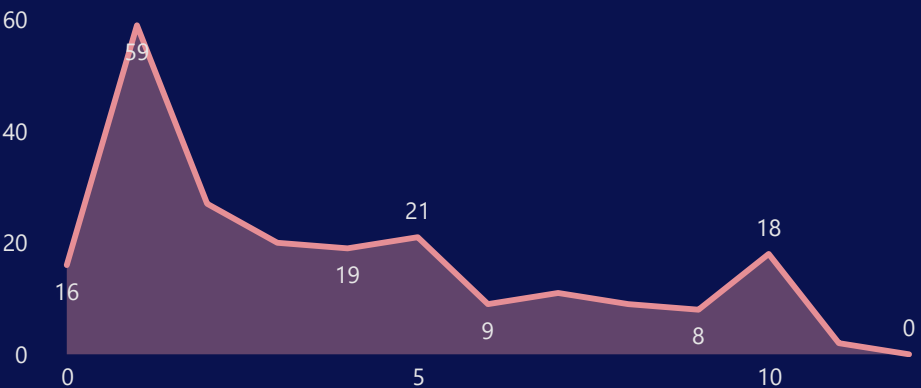
79

Quick measure

## Attrition by Education



## Attrition by Years At Company



JobRole

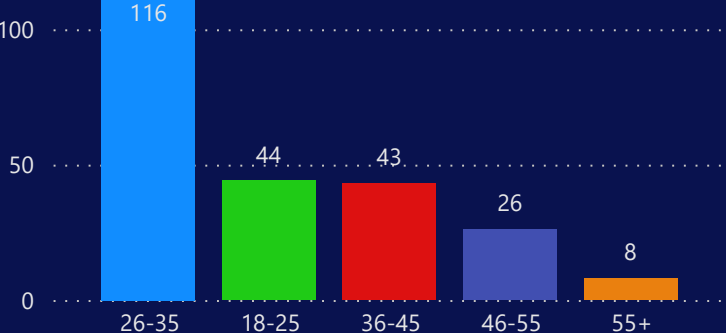
1 2 3 4 Total

|                           |    |    |    |    |     |
|---------------------------|----|----|----|----|-----|
| Healthcare Representative | 2  | 2  | 1  | 4  | 9   |
| Human Resources           | 5  | 2  | 3  | 2  | 12  |
| Laboratory Technician     | 20 | 8  | 21 | 13 | 62  |
| Manager                   | 1  | 2  | 1  | 1  | 5   |
| Manufacturing Director    | 2  | 2  | 4  | 2  | 10  |
| Research Director         | 0  | 1  | 1  | 0  | 2   |
| Research Scientist        | 13 | 10 | 15 | 9  | 47  |
| Sales Executive           | 16 | 9  | 18 | 14 | 57  |
| Sales Representative      | 7  | 10 | 9  | 7  | 33  |
| Total                     | 66 | 46 | 73 | 52 | 237 |

## Attrition by Salary Slab



## Attrition by Age



## Attrition by Job Role

