



# COVID-19 in Virginia Hospitals

As of: May 1, 2021

## Hospitalizations

**Combined** number of **confirmed** positive COVID-19 patients who are currently hospitalized, and hospitalized patients whose COVID-19 test results are **pending**.

885

The total number of confirmed COVID-19 patients who have been hospitalized and **discharged**.

54,686

Total number of currently hospitalized patients **confirmed** positive for COVID-19.

770

Total number of people currently receiving inpatient hospital care whose COVID-19 test results are **pending**.

115

Combined number of confirmed positive COVID-19 patients, and those whose COVID-19 test results are pending, currently **hospitalized in the ICU**.

224

Combined number of hospital patients, both confirmed for COVID-19, and those with test results pending, currently on a **ventilator**.

128

## Ventilators

Total ventilators on-hand in hospitals.

2,972

Total ventilators in use at hospitals.

843

Share of total ventilators in use.

28%

## Beds Available

Inpatient Bed Availability ⓘ

3,241

Beds Added under E052 ⓘ

3,695

## ICU Occupancy

Current total ICU bed occupancy in Virginia hospitals, including COVID-19 and non-COVID patients. Pre-COVID average ICU occupancy rates were approximately 67 percent.

ICU Occupancy

79%

ICU Surge Beds

968

ICU Occupancy including Surge Beds

51%

## COVID-19 Vaccines Administered by Hospitals

Weekly tally of COVID-19 vaccine doses administered by Virginia hospitals and health systems. The number below reflects doses administered as of April 19, 2021.

1,426,992

## Supplies

Number of Virginia hospitals experiencing difficulty in obtaining or replenishing PPE in the next 72 hours.

Number of Virginia hospitals experiencing difficulty in obtaining or replenishing other medical supplies in the next 72 hours.

Data Source: Virginia Healthcare Alerting Status System COVID-19 Status Board (n=115 facilities); Updated: May 1, 2021 (Updated Daily by 9:00 AM EST).

Disclaimer:



+ a b | e a u

← → | 🔍 ↕ 📄

# COVID-19 in Virginia Hospitals

As of: May 2, 2021

## Hospitalizations

**Combined** number of **confirmed** positive COVID-19 patients who are currently hospitalized, and hospitalized patients whose COVID-19 test results are **pending**.

858

The total number of confirmed COVID-19 patients who have been hospitalized and **discharged**.

54,717

Total number of currently hospitalized patients **confirmed** positive for COVID-19.

727

Total number of people currently receiving inpatient hospital care whose COVID-19 test results are **pending**.

131

Combined number of confirmed positive COVID-19 patients, and those whose COVID-19 test results are pending, currently **hospitalized in the ICU**.

218

Combined number of hospital patients, both confirmed for COVID-19, and those with test results pending, currently on a **ventilator**.

129

## Ventilators

Total ventilators on-hand in hospitals.

2,972

Total ventilators in use at hospitals.

844

Share of total ventilators in use.

28%

## Beds Available

Inpatient Bed Availability ⓘ

3,407

Beds Added under E052 ⓘ

3,695

## ICU Occupancy

Current total ICU bed occupancy in Virginia hospitals, including COVID-19 and non-COVID patients. Pre-COVID average ICU occupancy rates were approximately 67 percent.

ICU Occupancy

78%

ICU Surge Beds

968

ICU Occupancy including Surge Beds

50%

## COVID-19 Vaccines Administered by Hospitals

Weekly tally of COVID-19 vaccine doses administered by Virginia hospitals and health systems. The number below reflects doses administered as of April 19, 2021.

1,426,992

## Supplies

Number of Virginia hospitals experiencing difficulty in obtaining or replenishing PPE in the next 72 hours.

Number of Virginia hospitals experiencing difficulty in obtaining or replenishing other medical supplies in the next 72 hours.

Data Source: Virginia Healthcare Alerting Status System COVID-19 Status Board (n=115 facilities); Updated: May 2, 2021 (Updated Daily by 9:00 AM EST).

Disclaimer:



# COVID-19 in Virginia Hospitals

As of: May 3, 2021

## Hospitalizations

**Combined** number of **confirmed** positive COVID-19 patients who are currently hospitalized, and hospitalized patients whose COVID-19 test results are **pending**.

**822**

The total number of confirmed COVID-19 patients who have been hospitalized and **discharged**.

**54,770**

Total number of currently hospitalized patients **confirmed** positive for COVID-19.

**708**

Total number of people currently receiving inpatient hospital care whose COVID-19 test results are **pending**.

**114**

Combined number of confirmed positive COVID-19 patients, and those whose COVID-19 test results are pending, currently **hospitalized in the ICU**.

**224**

Combined number of hospital patients, both confirmed for COVID-19, and those with test results pending, currently on a **ventilator**.

**114**

## Ventilators

Total ventilators on-hand in hospitals.

**2,971**

Total ventilators in use at hospitals.

**810**

Share of total ventilators in use.

**27%**

## Beds Available

Inpatient Bed Availability ⓘ

**3,576**

Beds Added under E052 ⓘ

**3,695**

## ICU Occupancy

Current total ICU bed occupancy in Virginia hospitals, including COVID-19 and non-COVID patients. Pre-COVID average ICU occupancy rates were approximately 67 percent.

ICU Occupancy

**75%**

ICU Surge Beds

**966**

ICU Occupancy including Surge Beds

**49%**

## COVID-19 Vaccines Administered by Hospitals

Weekly tally of COVID-19 vaccine doses administered by Virginia hospitals and health systems. The number below reflects doses administered as of **April 19, 2021**.

**1,426,992**

## Supplies

Number of Virginia hospitals experiencing difficulty in obtaining or replenishing PPE in the next 72 hours.

Number of Virginia hospitals experiencing difficulty in obtaining or replenishing other medical supplies in the next 72 hours.

Data Source: Virginia Healthcare Alerting Status System COVID-19 Status Board (n=115 facilities); Updated: May 3, 2021 (Updated Daily by 9:00 AM EST).

Disclaimer:



# COVID-19 in Virginia Hospitals

As of: May 4, 2021

## Hospitalizations

Combined number of **confirmed** positive COVID-19 patients who are currently hospitalized, and hospitalized patients whose COVID-19 test results are **pending**.

861

The total number of confirmed COVID-19 patients who have been hospitalized and **discharged**.

54,824

Total number of currently hospitalized patients **confirmed** positive for COVID-19.

706

Total number of people currently receiving inpatient hospital care whose COVID-19 test results are **pending**.

155

Combined number of confirmed positive COVID-19 patients, and those whose COVID-19 test results are pending, currently **hospitalized in the ICU**.

225

Combined number of hospital patients, both confirmed for COVID-19, and those with test results pending, currently on a **ventilator**.

126

## Ventilators

Total ventilators on-hand in hospitals.

Total ventilators in use at hospitals.

Share of total ventilators in use.

2,971

824

28%

## Beds Available

Inpatient Bed Availability ⓘ

Beds Added under EO52 ⓘ

3,279

3,695

## ICU Occupancy

Current total ICU bed occupancy in Virginia hospitals, including COVID-19 and non-COVID patients. Pre-COVID average ICU occupancy rates were approximately 67 percent.

ICU Occupancy

ICU Surge Beds

ICU Occupancy including Surge Beds

77%

970

50%

## COVID-19 Vaccines Administered by Hospitals

Weekly tally of COVID-19 vaccine doses administered by Virginia hospitals and health systems. The number below reflects doses administered as of April 19, 2021.

1,426,992

## Supplies

Number of Virginia hospitals experiencing difficulty in obtaining or replenishing PPE in the next 72 hours.

Number of Virginia hospitals experiencing difficulty in obtaining or replenishing other medical supplies in the next 72 hours.

Data Source: Virginia Healthcare Alerting Status System COVID-19 Status Board (n=115 facilities); Updated: May 4, 2021 (Updated Daily by 9:00 AM EST).

Disclaimer: ⓘ



# COVID-19 in Virginia Hospitals

As of: May 5, 2021

## Hospitalizations

Combined number of **confirmed** positive COVID-19 patients who are currently hospitalized, and hospitalized patients whose COVID-19 test results are **pending**.

**896**

The total number of confirmed COVID-19 patients who have been hospitalized and **discharged**.

**54,882**

Total number of currently hospitalized patients **confirmed** positive for COVID-19.

**714**

Total number of people currently receiving inpatient hospital care whose COVID-19 test results are **pending**.

**182**

Combined number of confirmed positive COVID-19 patients, and those whose COVID-19 test results are pending, currently **hospitalized in the ICU**.

**221**

Combined number of hospital patients, both confirmed for COVID-19, and those with test results pending, currently on a **ventilator**.

**114**

## Ventilators

Total ventilators on-hand in hospitals.

**2,972**

Total ventilators in use at hospitals.

**851**

Share of total ventilators in use.

**29%**

## Beds Available

Inpatient Bed Availability **3,139**Beds Added under EO52 **3,695**

## ICU Occupancy

Current total ICU bed occupancy in Virginia hospitals, including COVID-19 and non-COVID patients. Pre-COVID average ICU occupancy rates were approximately 67 percent.

ICU Occupancy

**79%**

ICU Surge Beds

**965**

ICU Occupancy including Surge Beds

**51%**

## COVID-19 Vaccines Administered by Hospitals

Weekly tally of COVID-19 vaccine doses administered by Virginia hospitals and health systems. The number below reflects doses administered as of April 19, 2021.

**1,426,992**

## Supplies

Number of Virginia hospitals experiencing difficulty in obtaining or replenishing PPE in the next 72 hours.

Number of Virginia hospitals experiencing difficulty in obtaining or replenishing other medical supplies in the next 72 hours.

Data Source: Virginia Healthcare Alerting Status System COVID-19 Status Board (n=115 facilities); Updated: May 5, 2021 (Updated Daily by 9:00 AM EST).

Disclaimer:



# COVID-19 in Virginia Hospitals

As of: May 6, 2021

## Hospitalizations

Combined number of **confirmed** positive COVID-19 patients who are currently hospitalized, and hospitalized patients whose COVID-19 test results are **pending**.

**847**

The total number of confirmed COVID-19 patients who have been hospitalized and **discharged**.

**54,937**

Total number of currently hospitalized patients **confirmed** positive for COVID-19.

**702**

Total number of people currently receiving inpatient hospital care whose COVID-19 test results are **pending**.

**145**

Combined number of confirmed positive COVID-19 patients, and those whose COVID-19 test results are pending, currently **hospitalized in the ICU**.

**206**

Combined number of hospital patients, both confirmed for COVID-19, and those with test results pending, currently on a **ventilator**.

**129**

## Ventilators

Total ventilators on-hand in hospitals.

**2,972**

Total ventilators in use at hospitals.

**849**

Share of total ventilators in use.

**29%**

## Beds Available

Inpatient Bed Availability ⓘ

**3,004**

Beds Added under E052 ⓘ

**3,695**

## ICU Occupancy

Current total ICU bed occupancy in Virginia hospitals, including COVID-19 and non-COVID patients. Pre-COVID average ICU occupancy rates were approximately 67 percent.

ICU Occupancy

**78%**

ICU Surge Beds

**968**

ICU Occupancy including Surge Beds

**50%**

## COVID-19 Vaccines Administered by Hospitals

Weekly tally of COVID-19 vaccine doses administered by Virginia hospitals and health systems. The number below reflects doses administered as of April 19, 2021.

**1,426,992**

## Supplies

Number of Virginia hospitals experiencing difficulty in obtaining or replenishing PPE in the next 72 hours.

Number of Virginia hospitals experiencing difficulty in obtaining or replenishing other medical supplies in the next 72 hours.

Data Source: Virginia Healthcare Alerting Status System COVID-19 Status Board (n=115 facilities). Updated: May 6, 2021 (Updated Daily by 9:00 AM EST).

Disclaimer: ⓘ

# COVID-19 in Virginia Hospitals

As of: May 7, 2021

## Hospitalizations

**Combined** number of **confirmed** positive COVID-19 patients who are currently hospitalized, and hospitalized patients whose COVID-19 test results are **pending**.

829

The total number of confirmed COVID-19 patients who have been hospitalized and **discharged**.

55,001

Total number of currently hospitalized patients **confirmed** positive for COVID-19.

679

Total number of people currently receiving inpatient hospital care whose COVID-19 test results are **pending**.

150

Combined number of confirmed positive COVID-19 patients, and those whose COVID-19 test results are pending, currently **hospitalized in the ICU**.

211

Combined number of hospital patients, both confirmed for COVID-19, and those with test results pending, currently on a **ventilator**.

121

## Ventilators

Total ventilators on-hand in hospitals.

2,972

Total ventilators in use at hospitals.

854

Share of total ventilators in use.

29%

## Beds Available

Inpatient Bed Availability 

3,056

Beds Added under E052 

3,695

## ICU Occupancy

Current total ICU bed occupancy in Virginia hospitals, including COVID-19 and non-COVID patients. Pre-COVID average ICU occupancy rates were approximately 67 percent.

ICU Occupancy

78%

ICU Surge Beds

972

ICU Occupancy including Surge Beds

50%

## COVID-19 Vaccines Administered by Hospitals

Weekly tally of COVID-19 vaccine doses administered by Virginia hospitals and health systems. The number below reflects doses administered as of April 19, 2021.

1,426,992

## Supplies

Number of Virginia hospitals experiencing difficulty in obtaining or replenishing PPE in the next 72 hours.

Number of Virginia hospitals experiencing difficulty in obtaining or replenishing other medical supplies in the next 72 hours.

Data Source: Virginia Healthcare Alerting Status System COVID-19 Status Board (n=115 facilities); Updated: May 7, 2021 (Updated Daily by 9:00 AM EST).  
Disclaimer: 



# COVID-19 in Virginia Hospitals

As of: May 8, 2021

## Hospitalizations

**Combined** number of **confirmed** positive COVID-19 patients who are currently hospitalized, and hospitalized patients whose COVID-19 test results are **pending**.

799

The total number of confirmed COVID-19 patients who have been hospitalized and **discharged**.

55,063

Total number of currently hospitalized patients **confirmed** positive for COVID-19.

643

Total number of people currently receiving inpatient hospital care whose COVID-19 test results are **pending**.

156

Combined number of confirmed positive COVID-19 patients, and those whose COVID-19 test results are pending, currently **hospitalized in the ICU**.

203

Combined number of hospital patients, both confirmed for COVID-19, and those with test results pending, currently on a **ventilator**.

116

## Ventilators

Total ventilators on-hand in hospitals.

2,973

Total ventilators in use at hospitals.

866

Share of total ventilators in use.

29%

## Beds Available

Inpatient Bed Availability 

3,153

Beds Added under EO52 

3,695

## ICU Occupancy

Current total ICU bed occupancy in Virginia hospitals, including COVID-19 and non-COVID patients. Pre-COVID average ICU occupancy rates were approximately 67 percent.

ICU Occupancy

77%

ICU Surge Beds

966

ICU Occupancy including Surge Beds

49%

## COVID-19 Vaccines Administered by Hospitals

Weekly tally of COVID-19 vaccine doses administered by Virginia hospitals and health systems. The number below reflects doses administered as of **April 19, 2021**.

1,426,992

## Supplies

Number of Virginia hospitals experiencing difficulty in obtaining or replenishing PPE in the next 72 hours.

Number of Virginia hospitals experiencing difficulty in obtaining or replenishing other medical supplies in the next 72 hours.

Data Source: Virginia Healthcare Alerting Status System COVID-19 Status Board (n=115 facilities); Updated: May 8, 2021 (Updated Daily by 9:00 AM EST).

Disclaimer:



# COVID-19 in Virginia Hospitals

As of: May 9, 2021

## Hospitalizations

**Combined** number of **confirmed** positive COVID-19 patients who are currently hospitalized, and hospitalized patients whose COVID-19 test results are **pending**.

779

The total number of confirmed COVID-19 patients who have been hospitalized and **discharged**.

55,095

Total number of currently hospitalized patients **confirmed** positive for COVID-19.

626

Total number of people currently receiving inpatient hospital care whose COVID-19 test results are **pending**.

153

Combined number of confirmed positive COVID-19 patients, and those whose COVID-19 test results are pending, currently **hospitalized in the ICU**.

207

Combined number of hospital patients, both confirmed for COVID-19, and those with test results pending, currently on a **ventilator**.

119

## Ventilators

Total ventilators on-hand in hospitals.

2,973

Total ventilators in use at hospitals.

855

Share of total ventilators in use.

29%

## Beds Available

Inpatient Bed Availability ⓘ

3,394

Beds Added under E052 ⓘ

3,695

## ICU Occupancy

Current total ICU bed occupancy in Virginia hospitals, including COVID-19 and non-COVID patients. Pre-COVID average ICU occupancy rates were approximately 67 percent.

ICU Occupancy

76%

ICU Surge Beds

966

ICU Occupancy including Surge Beds

49%

## COVID-19 Vaccines Administered by Hospitals

Weekly tally of COVID-19 vaccine doses administered by Virginia hospitals and health systems. The number below reflects doses administered as of April 19, 2021.

1,426,992

## Supplies

Number of Virginia hospitals experiencing difficulty in obtaining or replenishing PPE in the next 72 hours.

Number of Virginia hospitals experiencing difficulty in obtaining or replenishing other medical supplies in the next 72 hours.

Data Source: Virginia Healthcare Alerting Status System COVID-19 Status Board (n=115 facilities); Updated: May 9, 2021 (Updated Daily by 9:00 AM EST).

Disclaimer:



# COVID-19 in Virginia Hospitals

As of: May 10, 2021

## Hospitalizations

**Combined** number of **confirmed** positive COVID-19 patients who are currently hospitalized, and hospitalized patients whose COVID-19 test results are **pending**.

751

The total number of confirmed COVID-19 patients who have been hospitalized and **discharged**.

55,115

Total number of currently hospitalized patients **confirmed** positive for COVID-19.

603

Total number of people currently receiving inpatient hospital care whose COVID-19 test results are **pending**.

148

Combined number of confirmed positive COVID-19 patients, and those whose COVID-19 test results are pending, currently **hospitalized in the ICU**.

197

Combined number of hospital patients, both confirmed for COVID-19, and those with test results pending, currently on a **ventilator**.

113

## Ventilators

Total ventilators on-hand in hospitals.

2,973

Total ventilators in use at hospitals.

835

Share of total ventilators in use.

28%

## Beds Available

Inpatient Bed Availability ⓘ

3,560

Beds Added under EO52 ⓘ

3,695

## ICU Occupancy

Current total ICU bed occupancy in Virginia hospitals, including COVID-19 and non-COVID patients. Pre-COVID average ICU occupancy rates were approximately 67 percent.

ICU Occupancy

73%

ICU Surge Beds

969

ICU Occupancy including Surge Beds

47%

## COVID-19 Vaccines Administered by Hospitals

Weekly tally of COVID-19 vaccine doses administered by Virginia hospitals and health systems. The number below reflects doses administered as of April 19, 2021.

1,426,992

## Supplies

Number of Virginia hospitals experiencing difficulty in obtaining or replenishing PPE in the next 72 hours.

Number of Virginia hospitals experiencing difficulty in obtaining or replenishing other medical supplies in the next 72 hours.

Data Source: Virginia Healthcare Alerting Status System COVID-19 Status Board (n=115 facilities); Updated: May 10, 2021 (Updated Daily by 9:00 AM EST).

Disclaimer:





# COVID-19 in Virginia Hospitals

As of: May 11, 2021

## Hospitalizations

**Combined** number of **confirmed** positive COVID-19 patients who are currently hospitalized, and hospitalized patients whose COVID-19 test results are **pending**.

741

The total number of confirmed COVID-19 patients who have been hospitalized and **discharged**.

55,354

Total number of currently hospitalized patients **confirmed** positive for COVID-19.

631

Total number of people currently receiving inpatient hospital care whose COVID-19 test results are **pending**.

110

Combined number of confirmed positive COVID-19 patients, and those whose COVID-19 test results are pending, currently **hospitalized in the ICU**.

204

Combined number of hospital patients, both confirmed for COVID-19, and those with test results pending, currently on a **ventilator**.

116

## Ventilators

Total ventilators on-hand in hospitals.

2,973

Total ventilators in use at hospitals.

866

Share of total ventilators in use.

29%

## Beds Available

Inpatient Bed Availability ⓘ

3,440

Beds Added under E052 ⓘ

3,695

## ICU Occupancy

Current total ICU bed occupancy in Virginia hospitals, including COVID-19 and non-COVID patients. Pre-COVID average ICU occupancy rates were approximately 67 percent.

ICU Occupancy

77%

ICU Surge Beds

959

ICU Occupancy including Surge Beds

50%

## COVID-19 Vaccines Administered by Hospitals

Weekly tally of COVID-19 vaccine doses administered by Virginia hospitals and health systems. The number below reflects doses administered as of April 19, 2021.

1,426,992

## Supplies

Number of Virginia hospitals experiencing difficulty in obtaining or replenishing PPE in the next 72 hours.

Number of Virginia hospitals experiencing difficulty in obtaining or replenishing other medical supplies in the next 72 hours.

Data Source: Virginia Healthcare Alerting Status System COVID-19 Status Board (n=115 facilities); Updated: May 11, 2021 (Updated Daily by 9:00 AM EST).

Disclaimer:





# COVID-19 in Virginia Hospitals

As of: May 12, 2021

## Hospitalizations

**Combined** number of **confirmed** positive COVID-19 patients who are currently hospitalized, and hospitalized patients whose COVID-19 test results are **pending**.

779

The total number of confirmed COVID-19 patients who have been hospitalized and **discharged**.

55,390

Total number of currently hospitalized patients **confirmed** positive for COVID-19.

616

Total number of people currently receiving inpatient hospital care whose COVID-19 test results are **pending**.

163

Combined number of confirmed positive COVID-19 patients, and those whose COVID-19 test results are pending, currently **hospitalized in the ICU**.

223

Combined number of hospital patients, both confirmed for COVID-19, and those with test results pending, currently on a **ventilator**.

126

## Ventilators

Total ventilators on-hand in hospitals.

2,973

Total ventilators in use at hospitals.

843

Share of total ventilators in use.

28%

## Beds Available

Inpatient Bed Availability 

3,248

Beds Added under E052 

3,695

## ICU Occupancy

Current total ICU bed occupancy in Virginia hospitals, including COVID-19 and non-COVID patients. Pre-COVID average ICU occupancy rates were approximately 67 percent.

ICU Occupancy

78%

ICU Surge Beds

945

ICU Occupancy including Surge Beds

51%

## COVID-19 Vaccines Administered by Hospitals

Weekly tally of COVID-19 vaccine doses administered by Virginia hospitals and health systems. The number below reflects doses administered as of April 19, 2021.

1,426,992

## Supplies

Number of Virginia hospitals experiencing difficulty in obtaining or replenishing PPE in the next 72 hours.

Number of Virginia hospitals experiencing difficulty in obtaining or replenishing other medical supplies in the next 72 hours.

Data Source: Virginia Healthcare Alerting Status System COVID-19 Status Board (n=115 facilities); Updated: May 12, 2021 (Updated Daily by 9:00 AM EST).

Disclaimer:



+ a b | e a u

← → ↶ ↷ ↘ ↙



# COVID-19 in Virginia Hospitals

As of: May 13, 2021

## Hospitalizations

Combined number of **confirmed** positive COVID-19 patients who are currently hospitalized, and hospitalized patients whose COVID-19 test results are **pending**.

748

The total number of confirmed COVID-19 patients who have been hospitalized and **discharged**.

55,440

Total number of currently hospitalized patients **confirmed** positive for COVID-19.

602

Total number of people currently receiving inpatient hospital care whose COVID-19 test results are **pending**.

146

Combined number of confirmed positive COVID-19 patients, and those whose COVID-19 test results are pending, currently **hospitalized in the ICU**.

204

Combined number of hospital patients, both confirmed for COVID-19, and those with test results pending, currently on a **ventilator**.

119

## Ventilators

Total ventilators on-hand in hospitals.

2,973

Total ventilators in use at hospitals.

840

Share of total ventilators in use.

28%

## Beds Available

Inpatient Bed Availability ⓘ

3,098

Beds Added under E052 ⓘ

3,695

## ICU Occupancy

Current total ICU bed occupancy in Virginia hospitals, including COVID-19 and non-COVID patients. Pre-COVID average ICU occupancy rates were approximately 67 percent.

ICU Occupancy

79%

ICU Surge Beds

948

ICU Occupancy including Surge Beds

51%

## COVID-19 Vaccines Administered by Hospitals

Weekly tally of COVID-19 vaccine doses administered by Virginia hospitals and health systems. The number below reflects doses administered as of April 19, 2021.

1,426,992

## Supplies

Number of Virginia hospitals experiencing difficulty in obtaining or replenishing PPE in the next 72 hours.

Number of Virginia hospitals experiencing difficulty in obtaining or replenishing other medical supplies in the next 72 hours.

Data Source: Virginia Healthcare Alerting Status System COVID-19 Status Board (n=115 facilities); Updated: May 13, 2021 (Updated Daily by 9:00 AM EST).

Disclaimer: ⓘ

+ a b | e a u

← → |← ⌂ ↕ [ ]

# COVID-19 in Virginia Hospitals

As of: May 14, 2021

## Hospitalizations

**Combined** number of **confirmed** positive COVID-19 patients who are currently hospitalized, and hospitalized patients whose COVID-19 test results are **pending**.

**684**

The total number of confirmed COVID-19 patients who have been hospitalized and **discharged**.

**55,467**

Total number of currently hospitalized patients **confirmed** positive for COVID-19.

**586**

Total number of people currently receiving inpatient hospital care whose COVID-19 test results are **pending**.

**98**

Combined number of confirmed positive COVID-19 patients, and those whose COVID-19 test results are pending, currently **hospitalized in the ICU**.

**199**

Combined number of hospital patients, both confirmed for COVID-19, and those with test results pending, currently on a **ventilator**.

**117**

## Ventilators

Total ventilators on-hand in hospitals.

**2,973**

Total ventilators in use at hospitals.

**854**

Share of total ventilators in use.

**29%**

## Beds Available

Inpatient Bed Availability ⓘ

**3,290**

Beds Added under EO52 ⓘ

**3,695**

## ICU Occupancy

Current total ICU bed occupancy in Virginia hospitals, including COVID-19 and non-COVID patients. Pre-COVID average ICU occupancy rates were approximately 67 percent.

ICU Occupancy

**78%**

ICU Surge Beds

**937**

ICU Occupancy including Surge Beds

**51%**

## COVID-19 Vaccines Administered by Hospitals

Weekly tally of COVID-19 vaccine doses administered by Virginia hospitals and health systems. The number below reflects doses administered as of **April 19, 2021**.

**1,426,992**

## Supplies

Number of Virginia hospitals experiencing difficulty in obtaining or replenishing PPE in the next 72 hours.

Number of Virginia hospitals experiencing difficulty in obtaining or replenishing other medical supplies in the next 72 hours.

Data Source: Virginia Healthcare Alerting Status System COVID-19 Status Board (n=115 facilities); Updated: May 14, 2021 (Updated Daily by 9:00 AM EST).

Disclaimer:





# COVID-19 in Virginia Hospitals

As of: May 15, 2021

## Hospitalizations

**Combined** number of **confirmed** positive COVID-19 patients who are currently hospitalized, and hospitalized patients whose COVID-19 test results are **pending**.

700

The total number of confirmed COVID-19 patients who have been hospitalized and **discharged**.

55,535

Total number of currently hospitalized patients **confirmed** positive for COVID-19.

575

Total number of people currently receiving inpatient hospital care whose COVID-19 test results are **pending**.

125

Combined number of confirmed positive COVID-19 patients, and those whose COVID-19 test results are pending, currently **hospitalized in the ICU**.

198

Combined number of hospital patients, both confirmed for COVID-19, and those with test results pending, currently on a **ventilator**.

115

## Ventilators

Total ventilators on-hand in hospitals.

2,973

Total ventilators in use at hospitals.

858


Share of total ventilators in use.

29%

## Beds Available

Inpatient Bed Availability 

3,337

Beds Added under EO52 

3,695

## ICU Occupancy

Current total ICU bed occupancy in Virginia hospitals, including COVID-19 and non-COVID patients. Pre-COVID average ICU occupancy rates were approximately 67 percent.

ICU Occupancy

78%

ICU Surge Beds

941

ICU Occupancy including Surge Beds

51%

## COVID-19 Vaccines Administered by Hospitals

Weekly tally of COVID-19 vaccine doses administered by Virginia hospitals and health systems. The number below reflects doses administered as of April 19, 2021.

1,426,992

## Supplies

Number of Virginia hospitals experiencing difficulty in obtaining or replenishing PPE in the next 72 hours.

Number of Virginia hospitals experiencing difficulty in obtaining or replenishing other medical supplies in the next 72 hours.

Data Source: Virginia Healthcare Alerting Status System COVID-19 Status Board (n=115 facilities); Updated: May 15, 2021 (Updated Daily by 9:00 AM EST).

Disclaimer:



# COVID-19 in Virginia Hospitals

As of: May 16, 2021

## Hospitalizations

**Combined** number of **confirmed** positive COVID-19 patients who are currently hospitalized, and hospitalized patients whose COVID-19 test results are **pending**.

656

The total number of confirmed COVID-19 patients who have been hospitalized and **discharged**.

55,554

Total number of currently hospitalized patients **confirmed** positive for COVID-19.

529

Total number of people currently receiving inpatient hospital care whose COVID-19 test results are **pending**.

127

Combined number of confirmed positive COVID-19 patients, and those whose COVID-19 test results are pending, currently **hospitalized in the ICU**.

198

Combined number of hospital patients, both confirmed for COVID-19, and those with test results pending, currently on a **ventilator**.

120

## Ventilators

Total ventilators on-hand in hospitals.

3,057

Total ventilators in use at hospitals.

863

Share of total ventilators in use.

28%

## Beds Available

Inpatient Bed Availability ⓘ

3,585

Beds Added under E052 ⓘ

3,695

## ICU Occupancy

Current total ICU bed occupancy in Virginia hospitals, including COVID-19 and non-COVID patients. Pre-COVID average ICU occupancy rates were approximately 67 percent.

ICU Occupancy

74%

ICU Surge Beds

941

ICU Occupancy including Surge Beds

48%

## COVID-19 Vaccines Administered by Hospitals

Weekly tally of COVID-19 vaccine doses administered by Virginia hospitals and health systems. The number below reflects doses administered as of April 19, 2021.

1,426,992

## Supplies

Number of Virginia hospitals experiencing difficulty in obtaining or replenishing PPE in the next 72 hours.

Number of Virginia hospitals experiencing difficulty in obtaining or replenishing other medical supplies in the next 72 hours.

Data Source: Virginia Healthcare Alerting Status System COVID-19 Status Board (n=115 facilities); Updated: May 16, 2021 (Updated Daily by 9:00 AM EST).

Disclaimer:



tableau

Navigation icons: back, forward, search, etc.

# COVID-19 in Virginia Hospitals

As of: May 17, 2021

## Hospitalizations

**Combined** number of **confirmed** positive COVID-19 patients who are currently hospitalized, and hospitalized patients whose COVID-19 test results are **pending**.

**661**

The total number of confirmed COVID-19 patients who have been hospitalized and **discharged**.

**55,579**

Total number of currently hospitalized patients **confirmed** positive for COVID-19.

**516**

Total number of people currently receiving inpatient hospital care whose COVID-19 test results are **pending**.

**145**

Combined number of confirmed positive COVID-19 patients, and those whose COVID-19 test results are pending, currently **hospitalized in the ICU**.

**196**

Combined number of hospital patients, both confirmed for COVID-19, and those with test results pending, currently on a **ventilator**.

**121**

## Ventilators

Total ventilators on-hand in hospitals.

**3,056**

Total ventilators in use at hospitals.

**836**

Share of total ventilators in use.

**27%**

## Beds Available

Inpatient Bed Availability ⓘ

**3,701**

Beds Added under EO52 ⓘ

**3,695**

## ICU Occupancy

Current total ICU bed occupancy in Virginia hospitals, including COVID-19 and non-COVID patients. Pre-COVID average ICU occupancy rates were approximately 67 percent.

ICU Occupancy

**73%**

ICU Surge Beds

**953**

ICU Occupancy including Surge Beds

**47%**

## COVID-19 Vaccines Administered by Hospitals

Weekly tally of COVID-19 vaccine doses administered by Virginia hospitals and health systems. The number below reflects doses administered as of April 19, 2021.

**1,426,992**

## Supplies

Number of Virginia hospitals experiencing difficulty in obtaining or replenishing PPE in the next 72 hours.

Number of Virginia hospitals experiencing difficulty in obtaining or replenishing other medical supplies in the next 72 hours.

Data Source: Virginia Healthcare Alerting Status System COVID-19 Status Board (n=115 facilities); Updated: May 17, 2021 (Updated Daily by 9:00 AM EST).

Disclaimer:





# COVID-19 in Virginia Hospitals

As of: May 18, 2021

## Hospitalizations

**Combined** number of **confirmed** positive COVID-19 patients who are currently hospitalized, and hospitalized patients whose COVID-19 test results are **pending**.

604

The total number of confirmed COVID-19 patients who have been hospitalized and **discharged**.

55,669

Total number of currently hospitalized patients **confirmed** positive for COVID-19.

494

Total number of people currently receiving inpatient hospital care whose COVID-19 test results are **pending**.

110

Combined number of confirmed positive COVID-19 patients, and those whose COVID-19 test results are pending, currently **hospitalized in the ICU**.

190

Combined number of hospital patients, both confirmed for COVID-19, and those with test results pending, currently on a **ventilator**.

108

## Ventilators

Total ventilators on-hand in hospitals.

3,056

Total ventilators in use at hospitals.

794

Share of total ventilators in use.

26%

## Beds Available

Inpatient Bed Availability 

3,598

Beds Added under EO52 

3,695

## ICU Occupancy

Current total ICU bed occupancy in Virginia hospitals, including COVID-19 and non-COVID patients. Pre-COVID average ICU occupancy rates were approximately 67 percent.

ICU Occupancy

73%

ICU Surge Beds

945

ICU Occupancy including Surge Beds

47%

## COVID-19 Vaccines Administered by Hospitals

Weekly tally of COVID-19 vaccine doses administered by Virginia hospitals and health systems. The number below reflects doses administered as of April 19, 2021.


1,426,992

## Supplies

Number of Virginia hospitals experiencing difficulty in obtaining or replenishing PPE in the next 72 hours.

Number of Virginia hospitals experiencing difficulty in obtaining or replenishing other medical supplies in the next 72 hours.

Data Source: Virginia Healthcare Alerting Status System COVID-19 Status Board (n=115 facilities); Updated: May 18, 2021 (Updated Daily by 9:00 AM EST).

Disclaimer: 



# COVID-19 in Virginia Hospitals

As of: May 19, 2021

## Hospitalizations

Combined number of **confirmed** positive COVID-19 patients who are currently hospitalized, and hospitalized patients whose COVID-19 test results are **pending**.

**615**

The total number of confirmed COVID-19 patients who have been hospitalized and **discharged**.

**55,699**

Total number of currently hospitalized patients **confirmed** positive for COVID-19.

**483**

Total number of people currently receiving inpatient hospital care whose COVID-19 test results are **pending**.

**132**

Combined number of confirmed positive COVID-19 patients, and those whose COVID-19 test results are pending, currently **hospitalized in the ICU**.

**188**

Combined number of hospital patients, both confirmed for COVID-19, and those with test results pending, currently on a **ventilator**.

**98**

## Ventilators

Total ventilators on-hand in hospitals.

**3,056**

Total ventilators in use at hospitals.

**822**

Share of total ventilators in use.

**27%**

## Beds Available

Inpatient Bed Availability ⓘ

**3,509**

Beds Added under E052 ⓘ

**3,695**

## ICU Occupancy

Current total ICU bed occupancy in Virginia hospitals, including COVID-19 and non-COVID patients. Pre-COVID average ICU occupancy rates were approximately 67 percent.

ICU Occupancy

**77%**

ICU Surge Beds

**953**

ICU Occupancy including Surge Beds

**50%**

## COVID-19 Vaccines Administered by Hospitals

Weekly tally of COVID-19 vaccine doses administered by Virginia hospitals and health systems. The number below reflects doses administered as of April 19, 2021.

**1,426,992**

## Supplies

Number of Virginia hospitals experiencing difficulty in obtaining or replenishing PPE in the next 72 hours.

Number of Virginia hospitals experiencing difficulty in obtaining or replenishing other medical supplies in the next 72 hours.

Data Source: Virginia Healthcare Alerting Status System COVID-19 Status Board (n=115 facilities); Updated: May 19, 2021 (Updated Daily by 9:00 AM EST).

Disclaimer:



# COVID-19 in Virginia Hospitals

As of: May 20, 2021

## Hospitalizations

Combined number of **confirmed** positive COVID-19 patients who are currently hospitalized, and hospitalized patients whose COVID-19 test results are **pending**.

**587**

The total number of confirmed COVID-19 patients who have been hospitalized and **discharged**.

**55,739**

Total number of currently hospitalized patients **confirmed** positive for COVID-19.

**454**

Combined number of confirmed positive COVID-19 patients, and those whose COVID-19 test results are pending, currently **hospitalized in the ICU**.

**175**

Total number of people currently receiving inpatient hospital care whose COVID-19 test results are **pending**.

**133**

Combined number of hospital patients, both confirmed for COVID-19, and those with test results pending, currently on a **ventilator**.

**93**

## Ventilators

Total ventilators on-hand in hospitals.

**3,056**

Total ventilators in use at hospitals.

**798**

Share of total ventilators in use.

**26%**

## Beds Available

Inpatient Bed Availability ⓘ

**3,292**

Beds Added under E052 ⓘ

**3,695**

## ICU Occupancy

Current total ICU bed occupancy in Virginia hospitals, including COVID-19 and non-COVID patients. Pre-COVID average ICU occupancy rates were approximately 67 percent.

ICU Occupancy

**77%**

ICU Surge Beds

**954**

ICU Occupancy including Surge Beds

**50%**

## COVID-19 Vaccines Administered by Hospitals

Weekly tally of COVID-19 vaccine doses administered by Virginia hospitals and health systems. The number below reflects doses administered as of April 19, 2021.

**1,426,992**

## Supplies

Number of Virginia hospitals experiencing difficulty in obtaining or replenishing PPE in the next 72 hours.

Number of Virginia hospitals experiencing difficulty in obtaining or replenishing other medical supplies in the next 72 hours.

Data Source: Virginia Healthcare Alerting Status System COVID-19 Status Board (n=115 facilities); Updated: May 20, 2021 (Updated Daily by 9:00 AM EST).

Disclaimer:





# COVID-19 in Virginia Hospitals

As of: May 21, 2021

## Hospitalizations

Combined number of **confirmed** positive COVID-19 patients who are currently hospitalized, and hospitalized patients whose COVID-19 test results are **pending**.

619

The total number of confirmed COVID-19 patients who have been hospitalized and **discharged**.

55,778

Total number of currently hospitalized patients **confirmed** positive for COVID-19.

491

Total number of people currently receiving inpatient hospital care whose COVID-19 test results are **pending**.

128

Combined number of confirmed positive COVID-19 patients, and those whose COVID-19 test results are pending, currently **hospitalized in the ICU**.

183

Combined number of hospital patients, both confirmed for COVID-19, and those with test results pending, currently on a **ventilator**.

100

## Ventilators

Total ventilators on-hand in hospitals.

3,056

Total ventilators in use at hospitals.

812

Share of total ventilators in use.

27%

## Beds Available

Inpatient Bed Availability ⓘ

3,141

Beds Added under EO52 ⓘ

3,695

## ICU Occupancy

Current total ICU bed occupancy in Virginia hospitals, including COVID-19 and non-COVID patients. Pre-COVID average ICU occupancy rates were approximately 67 percent.

ICU Occupancy

78%

ICU Surge Beds

961

ICU Occupancy including Surge Beds

51%

## COVID-19 Vaccines Administered by Hospitals

Weekly tally of COVID-19 vaccine doses administered by Virginia hospitals and health systems. The number below reflects doses administered as of April 19, 2021.

1,426,992

## Supplies

Number of Virginia hospitals experiencing difficulty in obtaining or replenishing PPE in the next 72 hours.

Number of Virginia hospitals experiencing difficulty in obtaining or replenishing other medical supplies in the next 72 hours.

Data Source: Virginia Healthcare Alerting Status System COVID-19 Status Board (n=115 facilities); Updated: May 21, 2021 (Updated Daily by 9:00 AM EST).

Disclaimer: ⓘ

tableau

← → ↶ ⌂ ↴ ☰



# COVID-19 in Virginia Hospitals

As of: May 22, 2021

## Hospitalizations

**Combined** number of **confirmed** positive COVID-19 patients who are currently hospitalized, and hospitalized patients whose COVID-19 test results are **pending**.

561

The total number of confirmed COVID-19 patients who have been hospitalized and **discharged**.

55,820

Total number of currently hospitalized patients **confirmed** positive for COVID-19.

453

Total number of people currently receiving inpatient hospital care whose COVID-19 test results are **pending**.

108

Combined number of confirmed positive COVID-19 patients, and those whose COVID-19 test results are pending, currently **hospitalized in the ICU**.

159

Combined number of hospital patients, both confirmed for COVID-19, and those with test results pending, currently on a **ventilator**.

91

## Ventilators

Total ventilators on-hand in hospitals.

3,056

Total ventilators in use at hospitals.

771

Share of total ventilators in use.

25%

## Beds Available

Inpatient Bed Availability ⓘ

3,437

Beds Added under E052 ⓘ

3,695

## ICU Occupancy

Current total ICU bed occupancy in Virginia hospitals, including COVID-19 and non-COVID patients. Pre-COVID average ICU occupancy rates were approximately 67 percent.

ICU Occupancy

77%

ICU Surge Beds

940

ICU Occupancy including Surge Beds

50%

## COVID-19 Vaccines Administered by Hospitals

Weekly tally of COVID-19 vaccine doses administered by Virginia hospitals and health systems. The number below reflects doses administered as of April 19, 2021.

1,426,992

## Supplies

Number of Virginia hospitals experiencing difficulty in obtaining or replenishing PPE in the next 72 hours.

Number of Virginia hospitals experiencing difficulty in obtaining or replenishing other medical supplies in the next 72 hours.

Data Source: Virginia Healthcare Alerting Status System COVID-19 Status Board (n=115 facilities); Updated: May 22, 2021 (Updated Daily by 9:00 AM EST).

Disclaimer:



# COVID-19 in Virginia Hospitals

As of: May 23, 2021

## Hospitalizations

Combined number of **confirmed** positive COVID-19 patients who are currently hospitalized, and hospitalized patients whose COVID-19 test results are **pending**.

**543**

The total number of confirmed COVID-19 patients who have been hospitalized and **discharged**.

**55,846**

Total number of currently hospitalized patients **confirmed** positive for COVID-19.

**429**

Total number of people currently receiving inpatient hospital care whose COVID-19 test results are **pending**.

**114**

Combined number of confirmed positive COVID-19 patients, and those whose COVID-19 test results are pending, currently **hospitalized in the ICU**.

**160**

Combined number of hospital patients, both confirmed for COVID-19, and those with test results pending, currently on a **ventilator**.

**88**

## Ventilators

Total ventilators on-hand in hospitals.

**3,059**

Total ventilators in use at hospitals.

**765**

Share of total ventilators in use.

**25%**

## Beds Available

Inpatient Bed Availability ⓘ

**3,586**

Beds Added under E052 ⓘ

**3,695**

## ICU Occupancy

Current total ICU bed occupancy in Virginia hospitals, including COVID-19 and non-COVID patients. Pre-COVID average ICU occupancy rates were approximately 67 percent.

ICU Occupancy

**75%**

ICU Surge Beds

**938**

ICU Occupancy including Surge Beds

**49%**

## COVID-19 Vaccines Administered by Hospitals

Weekly tally of COVID-19 vaccine doses administered by Virginia hospitals and health systems. The number below reflects doses administered as of April 19, 2021.

**1,426,992**

## Supplies

Number of Virginia hospitals experiencing difficulty in obtaining or replenishing PPE in the next 72 hours.

Number of Virginia hospitals experiencing difficulty in obtaining or replenishing other medical supplies in the next 72 hours.

Data Source: Virginia Healthcare Alerting Status System COVID-19 Status Board (n=115 facilities); Updated: May 23, 2021 (Updated Daily by 9:00 AM EST).

Disclaimer:



# COVID-19 in Virginia Hospitals

As of: May 24, 2021

## Hospitalizations

**Combined** number of **confirmed** positive COVID-19 patients who are currently hospitalized, and hospitalized patients whose COVID-19 test results are **pending**.

503

The total number of confirmed COVID-19 patients who have been hospitalized and **discharged**.

55,859

Total number of currently hospitalized patients **confirmed** positive for COVID-19.

418

Total number of people currently receiving inpatient hospital care whose COVID-19 test results are **pending**.

85

Combined number of confirmed positive COVID-19 patients, and those whose COVID-19 test results are pending, currently **hospitalized in the ICU**.

154

Combined number of hospital patients, both confirmed for COVID-19, and those with test results pending, currently on a **ventilator**.

86

## Ventilators

Total ventilators on-hand in hospitals.

3,059

Total ventilators in use at hospitals.

756

Share of total ventilators in use.

25%

## Beds Available

Inpatient Bed Availability 

3,665

Beds Added under E052 

3,695

## ICU Occupancy

Current total ICU bed occupancy in Virginia hospitals, including COVID-19 and non-COVID patients. Pre-COVID average ICU occupancy rates were approximately 67 percent.

ICU Occupancy

72%

ICU Surge Beds

943

ICU Occupancy including Surge Beds

47%

## COVID-19 Vaccines Administered by Hospitals

Weekly tally of COVID-19 vaccine doses administered by Virginia hospitals and health systems. The number below reflects doses administered as of April 19, 2021.

1,426,992

## Supplies

Number of Virginia hospitals experiencing difficulty in obtaining or replenishing PPE in the next 72 hours.

Number of Virginia hospitals experiencing difficulty in obtaining or replenishing other medical supplies in the next 72 hours.

Data Source: Virginia Healthcare Alerting Status System COVID-19 Status Board (n=115 facilities); Updated: May 24, 2021 (Updated Daily by 9:00 AM EST).

Disclaimer:



Public Health

Navigation icons: back, forward, search, etc.

# COVID-19 in Virginia Hospitals

As of: May 25, 2021

## Hospitalizations

**Combined** number of **confirmed** positive COVID-19 patients who are currently hospitalized, and hospitalized patients whose COVID-19 test results are **pending**.

520

The total number of confirmed COVID-19 patients who have been hospitalized and **discharged**.

55,905

Total number of currently hospitalized patients **confirmed** positive for COVID-19.

421

Total number of people currently receiving inpatient hospital care whose COVID-19 test results are **pending**.

99

Combined number of confirmed positive COVID-19 patients, and those whose COVID-19 test results are pending, currently **hospitalized in the ICU**.

154

Combined number of hospital patients, both confirmed for COVID-19, and those with test results pending, currently on a **ventilator**.

88

## Ventilators

Total ventilators on-hand in hospitals.

3,059


Total ventilators in use at hospitals.

768

Share of total ventilators in use.

25%

## Beds Available

Inpatient Bed Availability 

3,572

Beds Added under EO52 

3,695

## ICU Occupancy

Current total ICU bed occupancy in Virginia hospitals, including COVID-19 and non-COVID patients. Pre-COVID average ICU occupancy rates were approximately 67 percent.

ICU Occupancy

75%

ICU Surge Beds

946

ICU Occupancy including Surge Beds

49%

## COVID-19 Vaccines Administered by Hospitals

Weekly tally of COVID-19 vaccine doses administered by Virginia hospitals and health systems. The number below reflects doses administered as of April 19, 2021.

1,426,992

## Supplies

Number of Virginia hospitals experiencing difficulty in obtaining or replenishing PPE in the next 72 hours.

Number of Virginia hospitals experiencing difficulty in obtaining or replenishing other medical supplies in the next 72 hours.

Data Source: Virginia Healthcare Alerting Status System COVID-19 Status Board (n=115 facilities); Updated: May 25, 2021 (Updated Daily by 9:00 AM EST).

Disclaimer:



+ a b | e a u

← → ↶ 🔊 📄 🖨





# COVID-19 in Virginia Hospitals

As of: May 26, 2021

## Hospitalizations

**Combined** number of **confirmed** positive COVID-19 patients who are currently hospitalized, and hospitalized patients whose COVID-19 test results are **pending**.

527

The total number of confirmed COVID-19 patients who have been hospitalized and **discharged**.

55,922

Total number of currently hospitalized patients **confirmed** positive for COVID-19.

407

Total number of people currently receiving inpatient hospital care whose COVID-19 test results are **pending**.

120

Combined number of confirmed positive COVID-19 patients, and those whose COVID-19 test results are pending, currently **hospitalized in the ICU**.

153

Combined number of hospital patients, both confirmed for COVID-19, and those with test results pending, currently on a **ventilator**.

91

## Ventilators

Total ventilators on-hand in hospitals.

3,059

Total ventilators in use at hospitals.

801

Share of total ventilators in use.

26%

## Beds Available

Inpatient Bed Availability ⓘ

3,158

Beds Added under E052 ⓘ

3,695

## ICU Occupancy

Current total ICU bed occupancy in Virginia hospitals, including COVID-19 and non-COVID patients. Pre-COVID average ICU occupancy rates were approximately 67 percent.

ICU Occupancy

77%

ICU Surge Beds

944

ICU Occupancy including Surge Beds

50%

## COVID-19 Vaccines Administered by Hospitals

Weekly tally of COVID-19 vaccine doses administered by Virginia hospitals and health systems. The number below reflects doses administered as of April 19, 2021.

1,426,992

## Supplies

Number of Virginia hospitals experiencing difficulty in obtaining or replenishing PPE in the next 72 hours.

Number of Virginia hospitals experiencing difficulty in obtaining or replenishing other medical supplies in the next 72 hours.

Data Source: Virginia Healthcare Alerting Status System COVID-19 Status Board (n=115 facilities); Updated: May 26, 2021 (Updated Daily by 9:00 AM EST).

Disclaimer:





# COVID-19 in Virginia Hospitals

As of: May 27, 2021

## Hospitalizations

Combined number of **confirmed** positive COVID-19 patients who are currently hospitalized, and hospitalized patients whose COVID-19 test results are **pending**.

**514**

The total number of confirmed COVID-19 patients who have been hospitalized and **discharged**.

**55,946**

Total number of currently hospitalized patients **confirmed** positive for COVID-19.

**412**

Total number of people currently receiving inpatient hospital care whose COVID-19 test results are **pending**.

**102**

Combined number of confirmed positive COVID-19 patients, and those whose COVID-19 test results are pending, currently **hospitalized in the ICU**.

**142**

Combined number of hospital patients, both confirmed for COVID-19, and those with test results pending, currently on a **ventilator**.

**80**

## Ventilators

Total ventilators on-hand in hospitals.

**3,059**

Total ventilators in use at hospitals.

**817**

Share of total ventilators in use.

**27%**

## Beds Available

Inpatient Bed Availability ⓘ

**3,039**

Beds Added under E052 ⓘ

**3,695**

## ICU Occupancy

Current total ICU bed occupancy in Virginia hospitals, including COVID-19 and non-COVID patients. Pre-COVID average ICU occupancy rates were approximately 67 percent.

ICU Occupancy

**77%**

ICU Surge Beds

**937**

ICU Occupancy including Surge Beds

**51%**

## COVID-19 Vaccines Administered by Hospitals

Weekly tally of COVID-19 vaccine doses administered by Virginia hospitals and health systems. The number below reflects doses administered as of May 20, 2021.

**1,798,129**

## Supplies

Number of Virginia hospitals experiencing difficulty in obtaining or replenishing PPE in the next 72 hours.

Number of Virginia hospitals experiencing difficulty in obtaining or replenishing other medical supplies in the next 72 hours.

Data Source: Virginia Healthcare Alerting Status System COVID-19 Status Board (n=115 facilities); Updated: May 27, 2021 (Updated Daily by 9:00 AM EST).

Disclaimer: ⓘ



# COVID-19 in Virginia Hospitals

As of: May 28, 2021

## Hospitalizations

Combined number of **confirmed** positive COVID-19 patients who are currently hospitalized, and hospitalized patients whose COVID-19 test results are **pending**.

**514**

The total number of confirmed COVID-19 patients who have been hospitalized and **discharged**.

**55,973**

Total number of currently hospitalized patients **confirmed** positive for COVID-19.

**413**

Total number of people currently receiving inpatient hospital care whose COVID-19 test results are **pending**.

**101**

Combined number of confirmed positive COVID-19 patients, and those whose COVID-19 test results are pending, currently **hospitalized in the ICU**.

**131**

Combined number of hospital patients, both confirmed for COVID-19, and those with test results pending, currently on a **ventilator**.

**78**

## Ventilators

Total ventilators on-hand in hospitals.

**3,055**

Total ventilators in use at hospitals.

**797**

Share of total ventilators in use.

**26%**

## Beds Available

Inpatient Bed Availability ⓘ

**3,115**

Beds Added under E052 ⓘ

**3,695**

## ICU Occupancy

Current total ICU bed occupancy in Virginia hospitals, including COVID-19 and non-COVID patients. Pre-COVID average ICU occupancy rates were approximately 67 percent.

ICU Occupancy

**77%**

ICU Surge Beds

**938**

ICU Occupancy including Surge Beds

**51%**

## COVID-19 Vaccines Administered by Hospitals

Weekly tally of COVID-19 vaccine doses administered by Virginia hospitals and health systems. The number below reflects doses administered as of May 20, 2021.

**1,798,129**

## Supplies

Number of Virginia hospitals experiencing difficulty in obtaining or replenishing PPE in the next 72 hours.

Number of Virginia hospitals experiencing difficulty in obtaining or replenishing other medical supplies in the next 72 hours.

Data Source: Virginia Healthcare Alerting Status System COVID-19 Status Board (n=115 facilities); Updated: May 28, 2021 (Updated Daily by 9:00 AM EST).

Disclaimer:



# COVID-19 in Virginia Hospitals

As of: May 29, 2021

## Hospitalizations

**Combined** number of **confirmed** positive COVID-19 patients who are currently hospitalized, and hospitalized patients whose COVID-19 test results are **pending**.

524

The total number of confirmed COVID-19 patients who have been hospitalized and **discharged**.

56,013

Total number of currently hospitalized patients **confirmed** positive for COVID-19.

406

Total number of people currently receiving inpatient hospital care whose COVID-19 test results are **pending**.

118

Combined number of confirmed positive COVID-19 patients, and those whose COVID-19 test results are pending, currently **hospitalized in the ICU**.

136

Combined number of hospital patients, both confirmed for COVID-19, and those with test results pending, currently on a **ventilator**.

80

## Ventilators

Total ventilators on-hand in hospitals.

3,055

Total ventilators in use at hospitals.

766

Share of total ventilators in use.

25%

## Beds Available

Inpatient Bed Availability ⓘ

3,231

Beds Added under E052 ⓘ

3,695

## ICU Occupancy

Current total ICU bed occupancy in Virginia hospitals, including COVID-19 and non-COVID patients. Pre-COVID average ICU occupancy rates were approximately 67 percent.

ICU Occupancy

76%

ICU Surge Beds

937

ICU Occupancy including Surge Beds

50%

## COVID-19 Vaccines Administered by Hospitals

Weekly tally of COVID-19 vaccine doses administered by Virginia hospitals and health systems. The number below reflects doses administered as of May 20, 2021.

1,798,129

## Supplies

Number of Virginia hospitals experiencing difficulty in obtaining or replenishing PPE in the next 72 hours.

Number of Virginia hospitals experiencing difficulty in obtaining or replenishing other medical supplies in the next 72 hours.

Data Source: Virginia Healthcare Alerting Status System COVID-19 Status Board (n=115 facilities); Updated: May 29, 2021 (Updated Daily by 9:00 AM EST).

Disclaimer: ⓘ

tableau

← → ↶ 🔍 📄 📱

# COVID-19 in Virginia Hospitals

As of: May 30, 2021

## Hospitalizations

**Combined** number of **confirmed** positive COVID-19 patients who are currently hospitalized, and hospitalized patients whose COVID-19 test results are **pending**.

**500**

The total number of confirmed COVID-19 patients who have been hospitalized and **discharged**.

**56,283**

Total number of currently hospitalized patients **confirmed** positive for COVID-19.

**393**

Total number of people currently receiving inpatient hospital care whose COVID-19 test results are **pending**.

**107**

Combined number of confirmed positive COVID-19 patients, and those whose COVID-19 test results are pending, currently **hospitalized in the ICU**.

**142**

Combined number of hospital patients, both confirmed for COVID-19, and those with test results pending, currently on a **ventilator**.

**78**

## Ventilators

Total ventilators on-hand in hospitals.

**3,057**

Total ventilators in use at hospitals.

**780**

Share of total ventilators in use.

**26%**

## Beds Available

Inpatient Bed Availability ⓘ

**3,566**

Beds Added under E052 ⓘ

**3,695**

## ICU Occupancy

Current total ICU bed occupancy in Virginia hospitals, including COVID-19 and non-COVID patients. Pre-COVID average ICU occupancy rates were approximately 67 percent.

ICU Occupancy

**75%**

ICU Surge Beds

**937**

ICU Occupancy including Surge Beds

**49%**

## COVID-19 Vaccines Administered by Hospitals

Weekly tally of COVID-19 vaccine doses administered by Virginia hospitals and health systems. The number below reflects doses administered as of May 20, 2021.

**1,798,129**

## Supplies

Number of Virginia hospitals experiencing difficulty in obtaining or replenishing PPE in the next 72 hours.

Number of Virginia hospitals experiencing difficulty in obtaining or replenishing other medical supplies in the next 72 hours.

Data Source: Virginia Healthcare Alerting Status System COVID-19 Status Board (n=115 facilities); Updated: May 30, 2021 (Updated Daily by 9:00 AM EST).

Disclaimer:



# COVID-19 in Virginia Hospitals

As of: May 31, 2021

## Hospitalizations

Combined number of **confirmed** positive COVID-19 patients who are currently hospitalized, and hospitalized patients whose COVID-19 test results are **pending**.

**481**

The total number of confirmed COVID-19 patients who have been hospitalized and **discharged**.

**56,451**

Total number of currently hospitalized patients **confirmed** positive for COVID-19.

**375**

Total number of people currently receiving inpatient hospital care whose COVID-19 test results are **pending**.

**106**

Combined number of confirmed positive COVID-19 patients, and those whose COVID-19 test results are pending, currently **hospitalized in the ICU**.

**139**

Combined number of hospital patients, both confirmed for COVID-19, and those with test results pending, currently on a **ventilator**.

**84**

## Ventilators

Total ventilators on-hand in hospitals.

**3,055**

Total ventilators in use at hospitals.

**785**

Share of total ventilators in use.

**26%**

## Beds Available

Inpatient Bed Availability **3,641**Beds Added under EO52 **3,695**

## ICU Occupancy

Current total ICU bed occupancy in Virginia hospitals, including COVID-19 and non-COVID patients. Pre-COVID average ICU occupancy rates were approximately 67 percent.

ICU Occupancy

**73%**

ICU Surge Beds

**937**

ICU Occupancy including Surge Beds

**47%**

## COVID-19 Vaccines Administered by Hospitals

Weekly tally of COVID-19 vaccine doses administered by Virginia hospitals and health systems. The number below reflects doses administered as of May 20, 2021.

**1,798,129**

## Supplies

Number of Virginia hospitals experiencing difficulty in obtaining or replenishing PPE in the next 72 hours.

Number of Virginia hospitals experiencing difficulty in obtaining or replenishing other medical supplies in the next 72 hours.

Data Source: Virginia Healthcare Alerting Status System COVID-19 Status Board (n=115 facilities); Updated: May 31, 2021 (Updated Daily by 9:00 AM EST).

Disclaimer:





