

817.860

Total Revenue

38,31

Average Order Value

49.574

Total Pizzas Sold

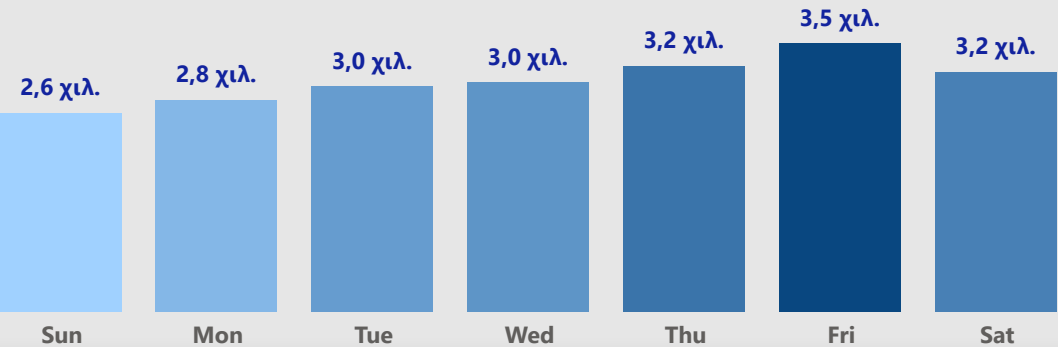
21350

Total Orders

2

Average Pizzas Per Order

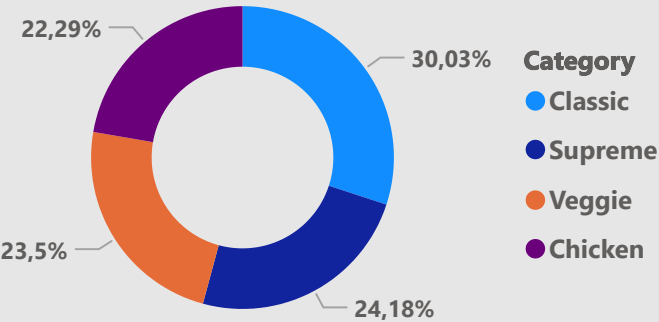
Daily Order Trends



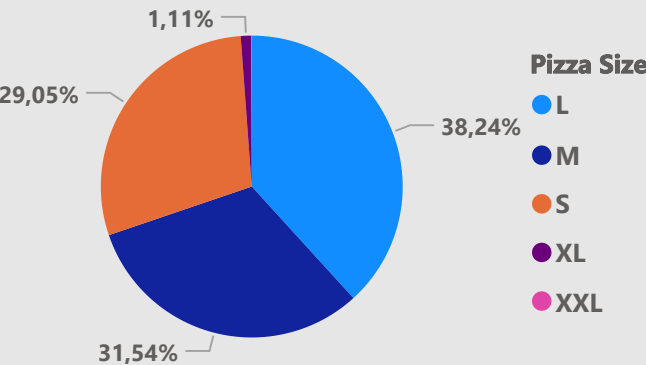
Hourly Order Trends



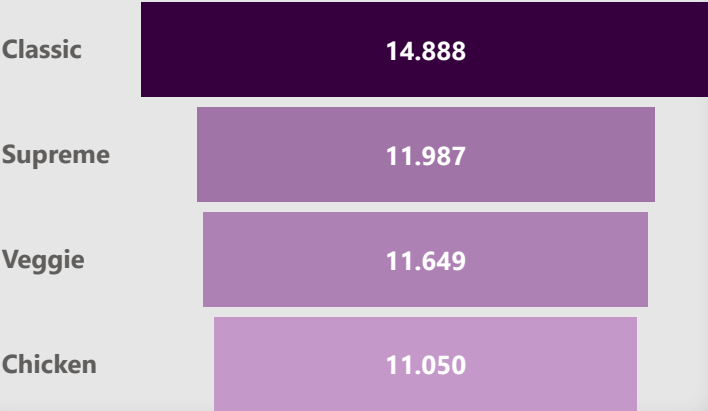
Percentage Sales by Category



Percentage Sales by Size



Pizzas Sold by Category



817.860

Total Revenue

38,31

Average Order Value

49.574

Total Pizzas Sold

21350

Total Orders

2

Average Pizzas Per Order

Top 5 Best Selling Pizzas

The Classic Deluxe Pizza

2.453

The Barbecue Chicken Pizza

2.432

The Hawaiian Pizza

2.422

The Pepperoni Pizza

2.418

The Thai Chicken Pizza

2.371

Top 5 Worst Selling Pizzas

The Soppresata Pizza

961

The Spinach Supreme Pizza

950

The Calabrese Pizza

937

The Mediterranean Pizza

934

The Brie Carre Pizza

490