

## Wave 6 Overview

Welcome to the VCSE Barometer Survey report. Wave 6 of the VCSE Barometer was conducted between 10 April and 1 May 2024 and comprises the views of 569 VCSE organisations completing at least 90% of the survey.

1. The "Key Concerns" section shows the main challenges faced by organizations.
2. The "Service Demand" and "Financial Position" sections display the respective data in graphs.

### Help Us Improve This Report

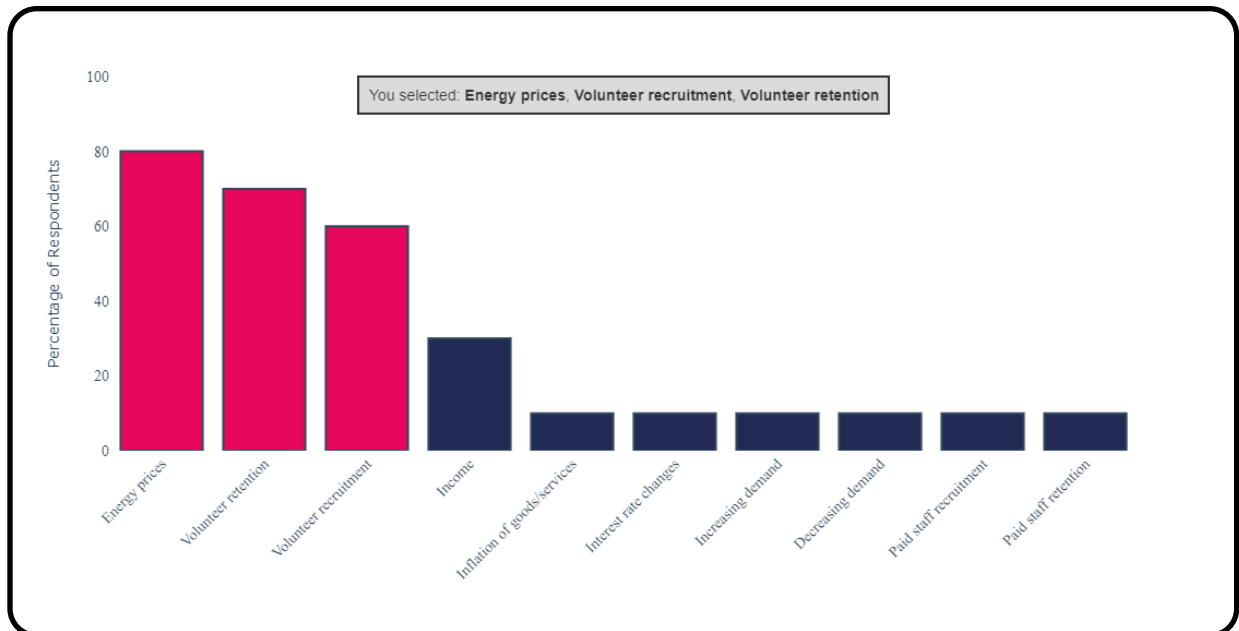
Please take a moment to provide feedback and answer a few questions to help us improve this report. Scan the QR code below or visit the following link:

[https://nbsntu.eu.qualtrics.com/jfe/form/SV\\_czQ59z1DXRJGoN8?Q\\_CHL=qr](https://nbsntu.eu.qualtrics.com/jfe/form/SV_czQ59z1DXRJGoN8?Q_CHL=qr)



## Thank you for Participating!

## Key Concerns Affecting Organisations



Q: Select the three most important concerns currently affecting your organisation.

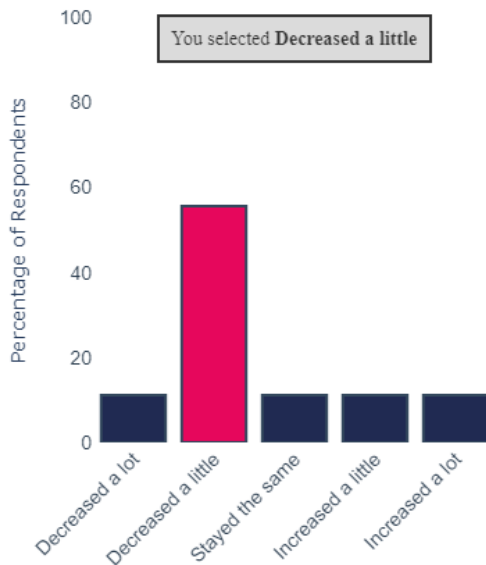
This bar chart shows the top concerns affecting organisations in April 2024.

The data shows that the top three concerns faced by the organisations are Income, Volunteer Recruitment, and Increasing demand.

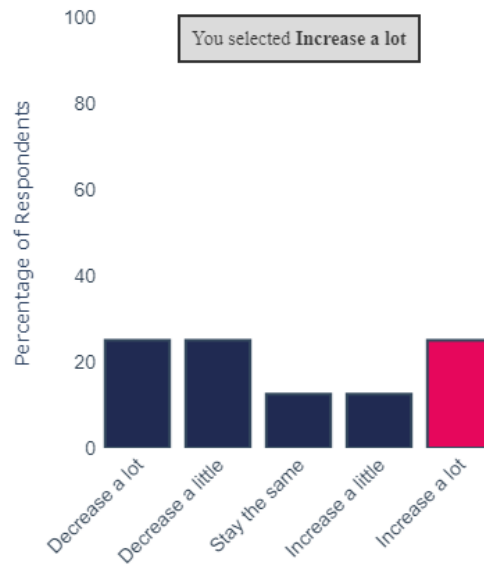
Total Respondents = 10: 3 large (£1m+); 3 medium (£100k-£999k); 4 small (≤£100k)

## Service Demand

### Service Demand (Past 3 Months)



### Service Demand (Next 3 Months)



Q 1: Over the last three months, has demand for your services/activity ...

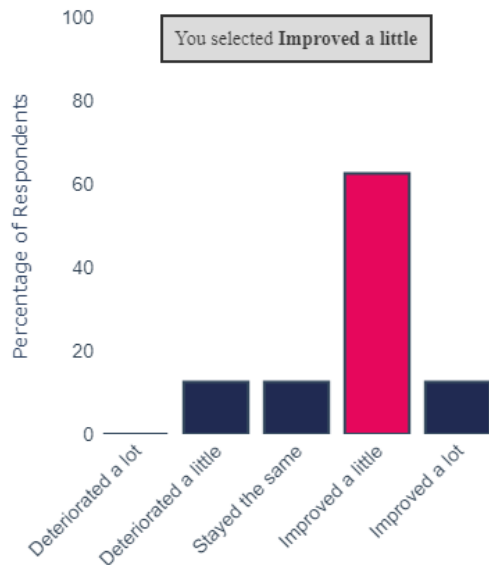
Q 2: Over the next three months, do you expect demand for your services/activity to ...

View the trends in service demand over the past 3 months and expectations for the next 3 months. The data shows the changes in demand that organizations are experiencing or anticipating.

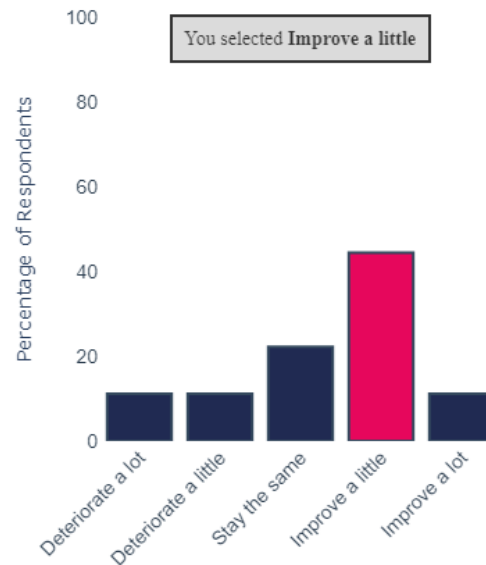
Total Respondents = 10: 3 large (£1m+); 3 medium (£100k-£999k); 4 small (≤£100k)

## Financial Position

### Financial Position (Past 3 Months)



### Financial Position (Next 3 Months)



Q 1: Over the last three months, has your financial position ...

Q 2: Over the next three months, do you expect your financial position to ...

This section shows the financial position of organizations over the past and upcoming 3 months. It highlights whether organizations expect their financial situation to improve, stay the same, or deteriorate.

Total Respondents = 10: 3 large (£1m+); 3 medium (£100k-£999k); 4 small (≤£100k)



# VCSE Barometer Individual Insight Report

Student | August 26, 2024

## Get Ready for the Next Wave of the VCSE Barometer Survey!

We are excited to announce that the next wave of the VCSE Barometer Survey is now available! Your participation helps us gather critical insights and continue to support the VCSE sector with valuable data and analysis. You can access the next survey by clicking the link below or scanning the QR code provided:

**Participate in the Next VCSE Barometer Survey**



### Access the National Report

In addition to the individual insights, you can also access the full National Report for a comprehensive overview of the trends and data collected across the VCSE sector. The National Report provides a deeper understanding of the collective insights from organizations like yours.

**View the National Report**

Your feedback is essential for shaping the future of the VCSE sector. Thank you for your continued support and participation!