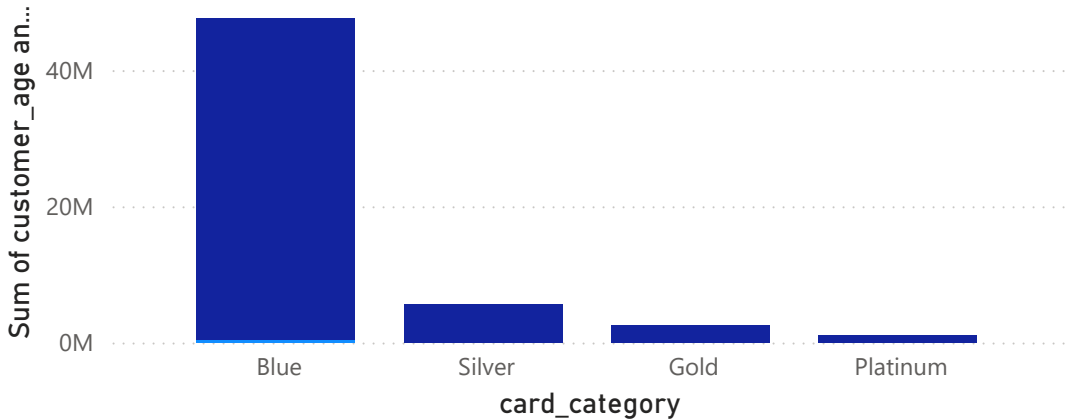


Sum of customer\_age and Sum of Revenue by card\_category

● Sum of customer\_age ● Sum of Revenue



Week_Num2	previous_week_revenue	Current_week_revenue	week_on_week_revenue
53	9,33,134.43	12,01,600.58	28.8%
52	10,70,439.10	9,33,134.43	-12.8%
51	10,26,549.11	10,70,439.10	4.3%
50	9,80,152.37	10,26,549.11	4.7%
49	10,08,776.60	9,80,152.37	-2.8%

# Credit Card Transaction Report

Revenue

57M

Amount

46M


Total\_Interest

8M

Count

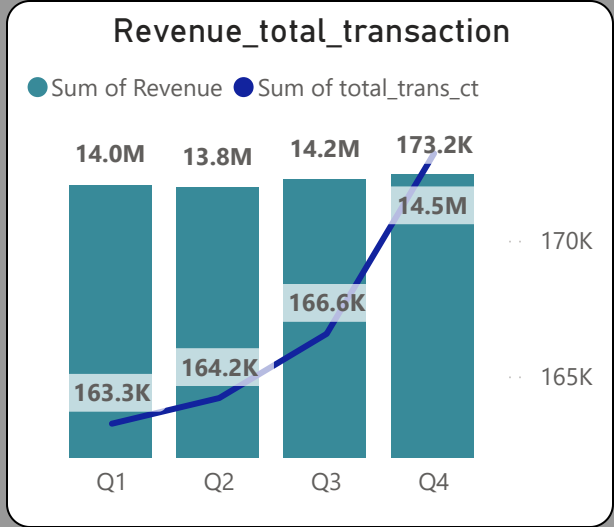
66...

card_category	Sum of Revenue	Sum of total_trans_amt	Sum of interest_earned
Blue	4,71,88,611.62	37840749	66,14,172.62
Gold	25,33,682.16	2091362	3,84,755.16
Platinum	11,35,608.05	953314	1,61,629.05
Silver	56,59,108.98	4647596	8,21,922.98
Total	5,65,17,010.81	45533021	79,82,479.81



week\_start\_date

All



F

M

Gold

Silver

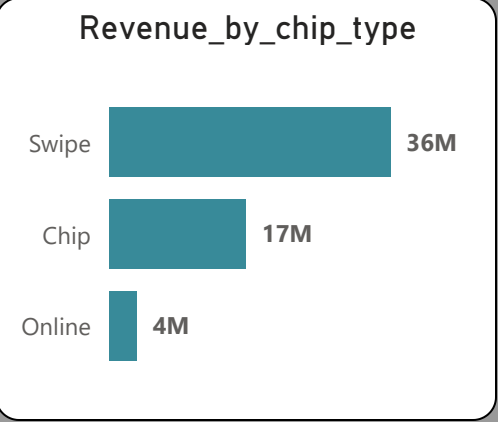
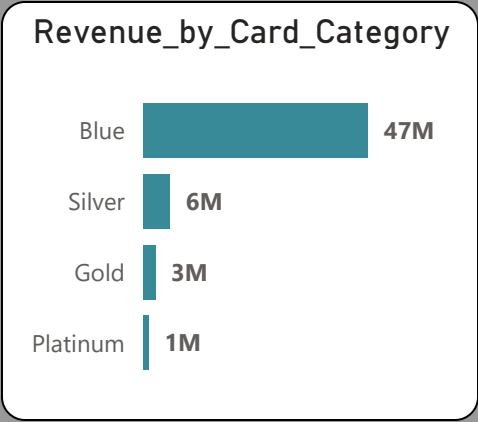
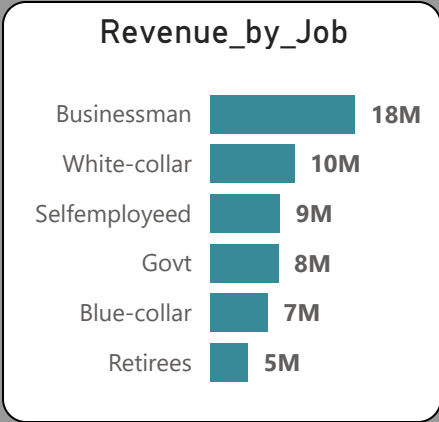
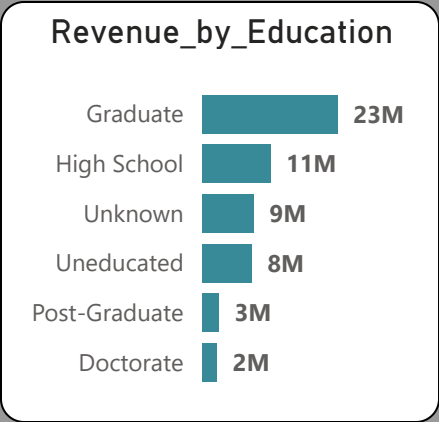
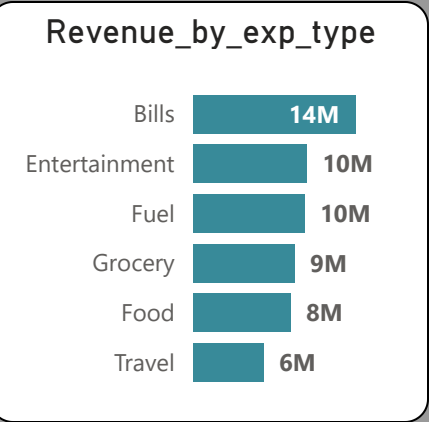
Blue

Platin...

Low

Med

High



# Credit Card Customer Report

Q4

Q3

Q2

Q1

week\_start\_date

All

Revenue

57M

Total Interest

8M

Income

588M

CSS

3.19

M

30.93M

F

25.5...

Top\_5\_States

TX

6M

7M

NY

6M

7M

CA

7M

6M

FL

4M

6M

NJ

2M

3M

Gold

Silver

Blue

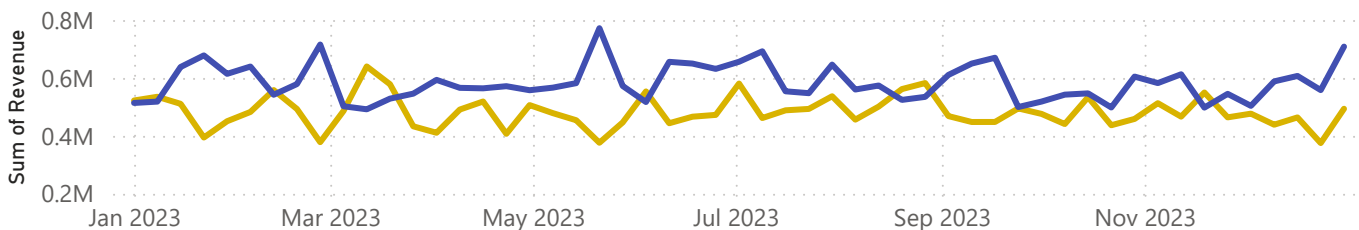
Platin...

Swipe


Online

Chip

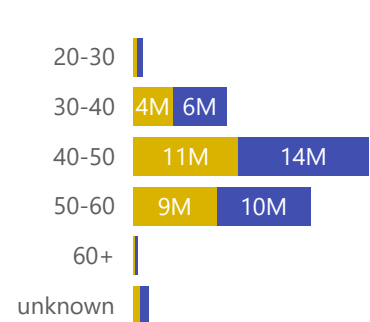
Revenue by Week



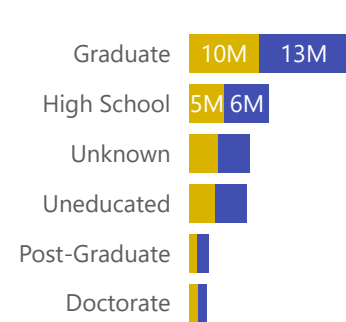
Revenue\_by\_IncomeGroup



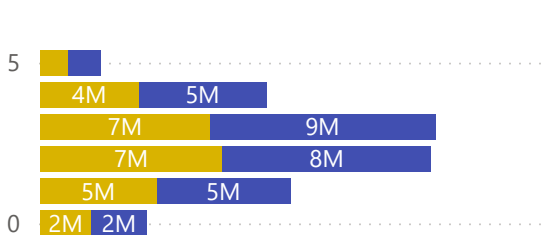
Revenue\_by\_AgeGroup



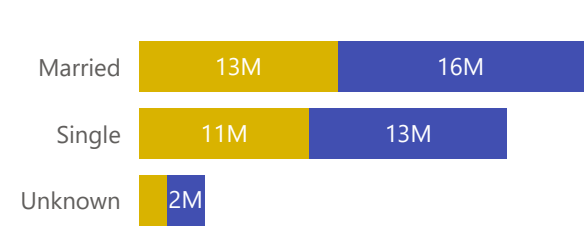
Revenue\_by\_Education



Revenue\_by\_DependentCount



Revenue\_by\_Marital\_Status



customer_job	Sum of Revenue	Sum of interest_earned	Sum of income
White-collar	1,02,83,123.92	14,64,690.92	105618475
Selfemployed	85,42,826.40	11,41,510.40	77659931
Retirees	46,17,448.22	6,41,692.22	49619308
Govt	83,35,533.84	11,82,230.84	90834727
Businessman	1,76,97,472.01	25,84,604.01	190350431
Total	5,65,17,010.8	79,82,479.81	587599783