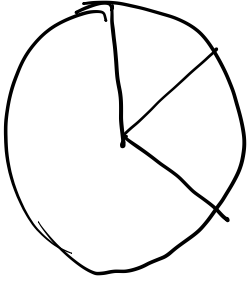


Summary Page


Total wait List (CP vs PY)



Case type Split



Time Band & Age Profile

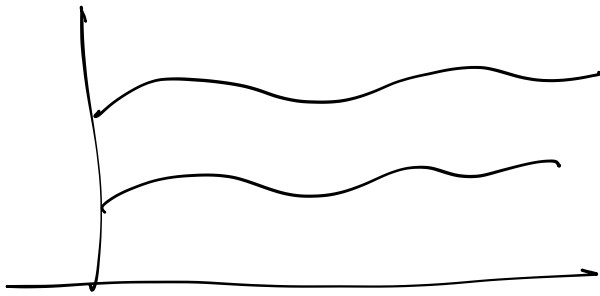


Filter 1 Filter 2 Filter 3

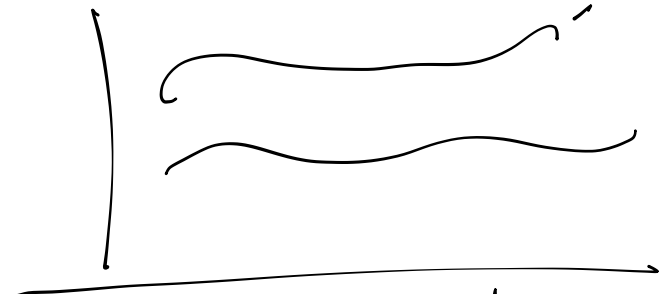
Metric 1 Metric 2

	Metric 1	Metric 2

Monthly Trend - Inpatient vs Outpatient



Inpatient



Outpatient

Detailed page

Grid View

Filter 1



Filter 2



Filter 3



Filter 4

