

Credit Card Transaction Report

MidIncome

LowIncome

HighIncome

Silver

Blue

Gold

Platinum

Revenue

55M

Interest

7.8M

Transaction Amount

45M

Transaction Count

656K

week_start_date

All

Q4

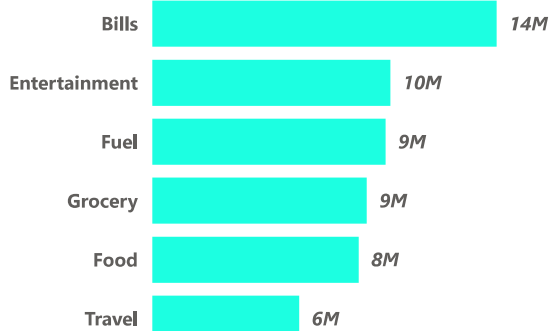
Q2

Q3

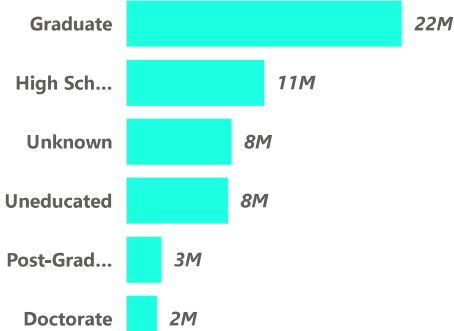
Q1

card_category	Sum of Revenue	Sum of total_trans_amt	Sum of interest_earned
Blue	46139397.74	36957875	64,95,887.74
Gold	2454072.16	2024078	3,73,784.16
Platinum	1135608.05	953314	1,61,629.05
Silver	5586332.28	4586746	8,12,081.28
Total	55315410.23	44522013	78,43,382.23

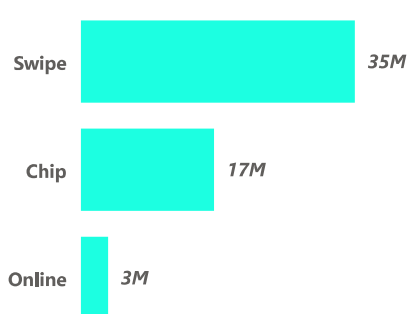
Revenue by Type of Expenditure



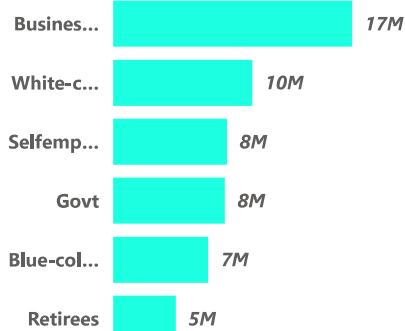
Revenue by Education Level



Revenue by Mode of Usage



Revenue by Job Type



Quarterly Revenue vs No. of Transactions

Sum of Revenue Sum of total_trans_ct

